



Mobile Sales  
Dashboard



Mobile Model

All

Payment Method

All

Brand

All

Same Period last  
year

MTD

Total\_sales

769M



Total\_Quantity

19K

Limited Quantity in Hand Monotone Icon



Average\_price

40K




Transaction

4K



City



January

February

March

April

May

June

July

August

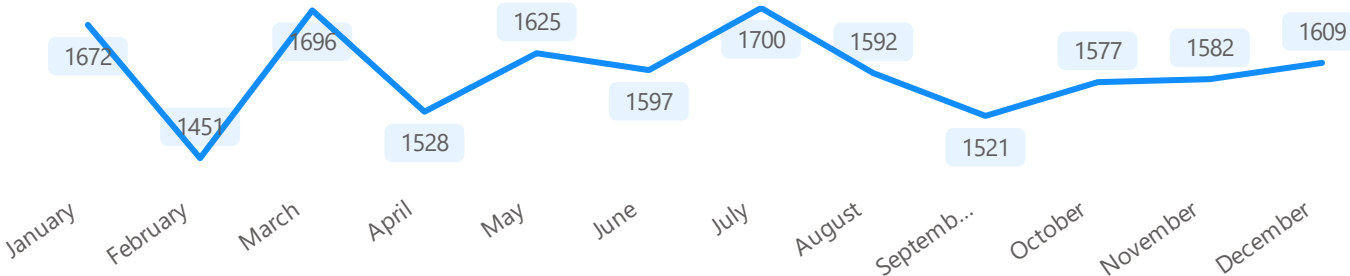
September

October

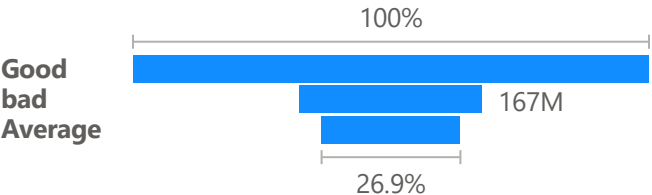
November

December

Total\_Quantity by Month



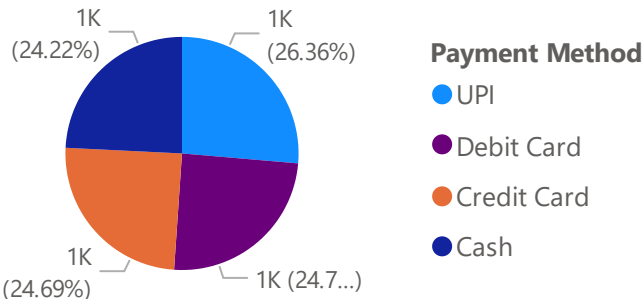
Total\_sales by Rating\_status




Brand Total\_sales Transaction Average\_price

Apple	161615730	783	40997
OnePlus	153719439	768	40042
Samsung	160038055	775	40344
Vivo	150078428	766	39436

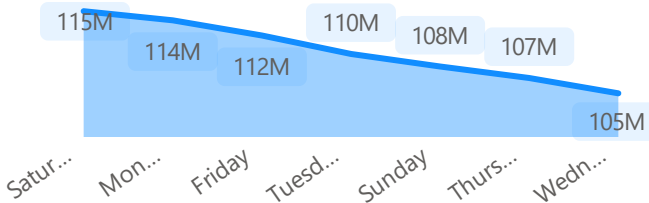
Transaction by Payment Method



Total\_sales by Mobile Model



Total\_sales by Day Name





# Mobile Sales Dashboard



Mobile Model

All

Payment Method

All

Brand

All

Dashboard

MTD

Total\_sales

769M



Total\_Quantity

19K

Limited Quantity in Hand Monotone Icon



Average\_price

40K



Transaction

4K



January

February

March

April

May

June

July

August

September

October

November

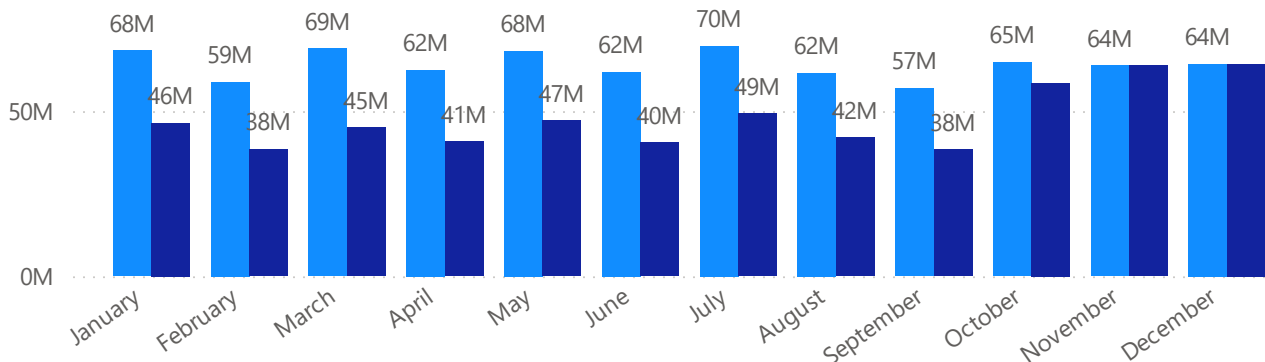
December

## Year Quarter Total\_sales Same Period Last Year

2021	Qtr 4	58815520	
2022	Qtr 1	66946186	
2022	Qtr 2	63949060	
2022	Qtr 3	66594369	
2022	Qtr 4	64500226	58815520
2023	Qtr 1	62889301	66946186
2023	Qtr 2	64392563	63949060
2023	Qtr 3	62957202	66594369
2023	Qtr 4	63075154	64500226
2024	Qtr 1	66187436	62889301
2024	Qtr 2	64058249	64392563
2024	Qtr 3	58557474	62957202
Total		769204988	574119580

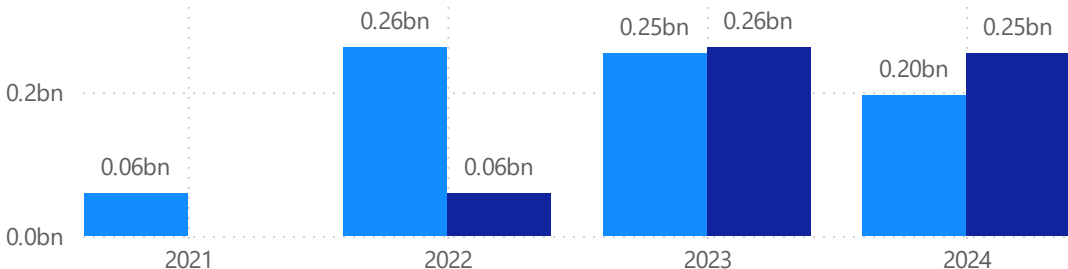
## Total Sales by Same Period Last Year by Year

Total\_sales Same Period Last Year



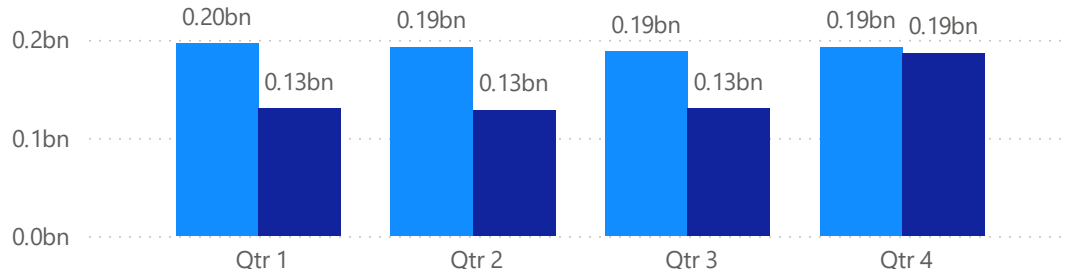
## Total Sales by Same Period Last Year by Year

Total\_sales Same Period Last Year



## Total Sales by Same Period Last Year by Year

Total\_sales Same Period Last Year





## Mobile Sales Dashboard



Mobile Model

All

Payment Method

All

Year

2021

Dashboard

Same Period last  
year

Total\_sales

59M



Total\_Quantity

1K

Limited Quantity in Hand Monotone Icon



Average\_price

40K



Transaction

296



January

February

March

April

May

June

July

August

September

October

November

December

### Yearly Month By Total sales

