



IPL Data Statistics(Seasons 2008 - 2017)

A quick data Summary on the following statistics .

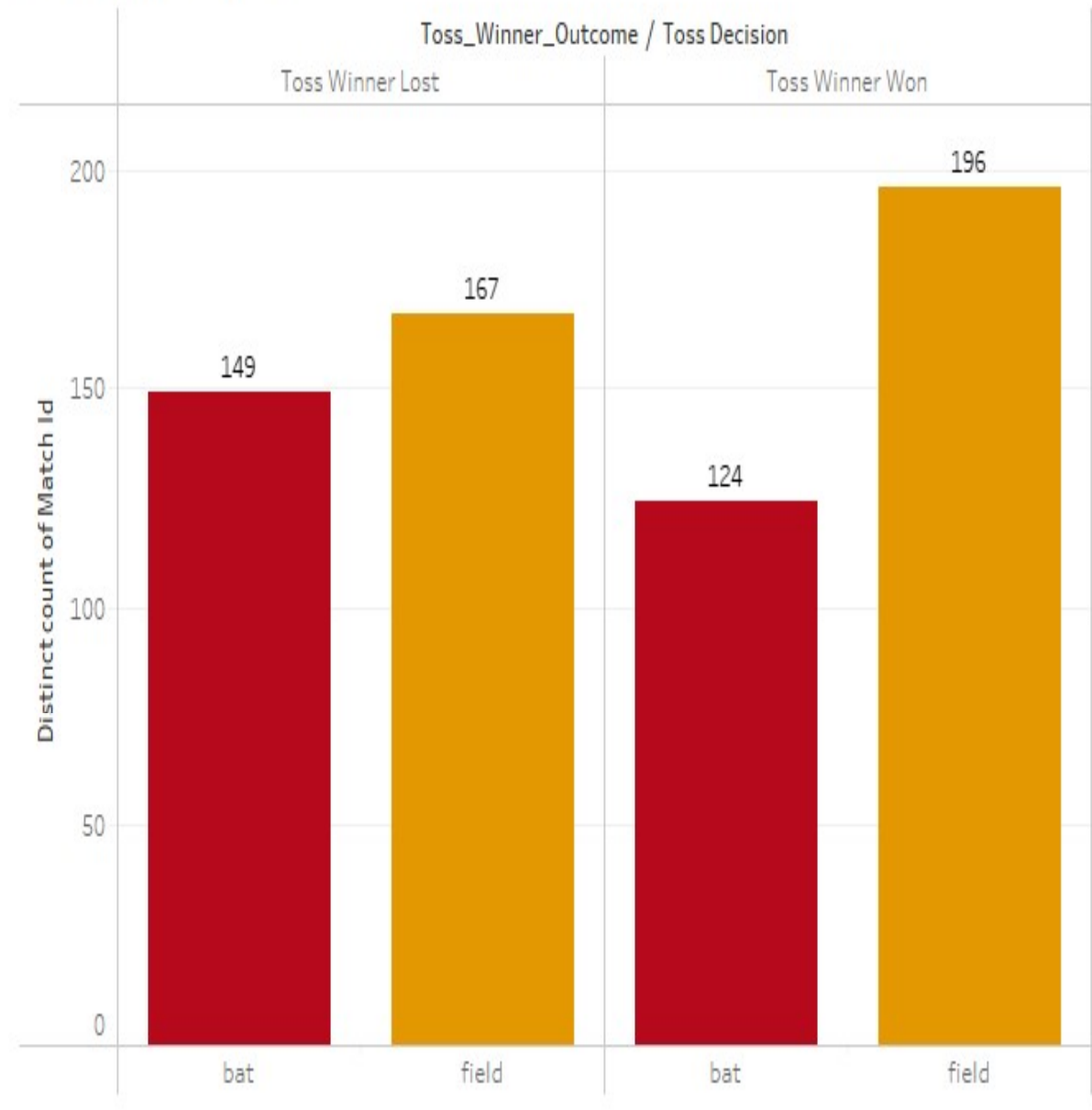
- 1.Match Statistics**
- 2.Player Statistics**
- 3.Team Statistics**

Match Statistics

Toss outcome vs Match outcome (for each Ground/Venue)

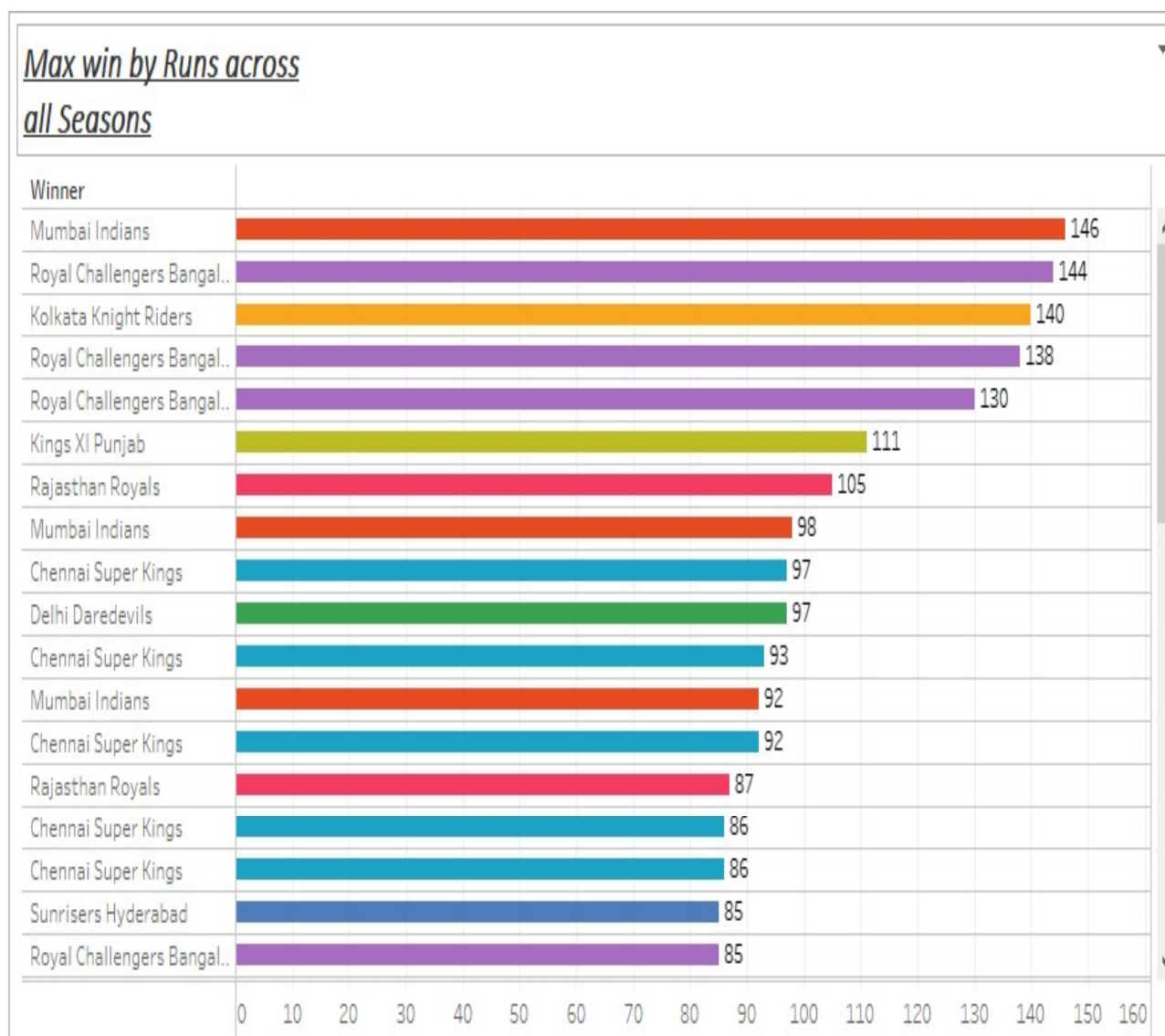
- Most the times the side that lost the toss and got the chance to field have won the match on most of the occasions.
- The same can be seen for the side that won the toss and opted to field have won on most of the occasions.

Stats as Per Toss



Max win by Runs across all Seasons

- Across all the seasons Mumbai Indians, Royal challengers Bangalore, Kolkata Knight Riders, Kings X1 Punjab and Rajasthan Royals are the teams which have wins with a margin of more than 100 runs.
- Royal Challengers Bangalore is the only team who have won 3 times with a margin of more than 100 runs.



Teams With Win by Max Wickets across Seasons

- All the Franchise teams have wins by 10 wickets across all the seasons.
- Only Rising Pune Supergiants is the team that has win by 9 wickets. The primary reason for this is that the team has played only 2 seasons whereas other teams are there from Season 1.

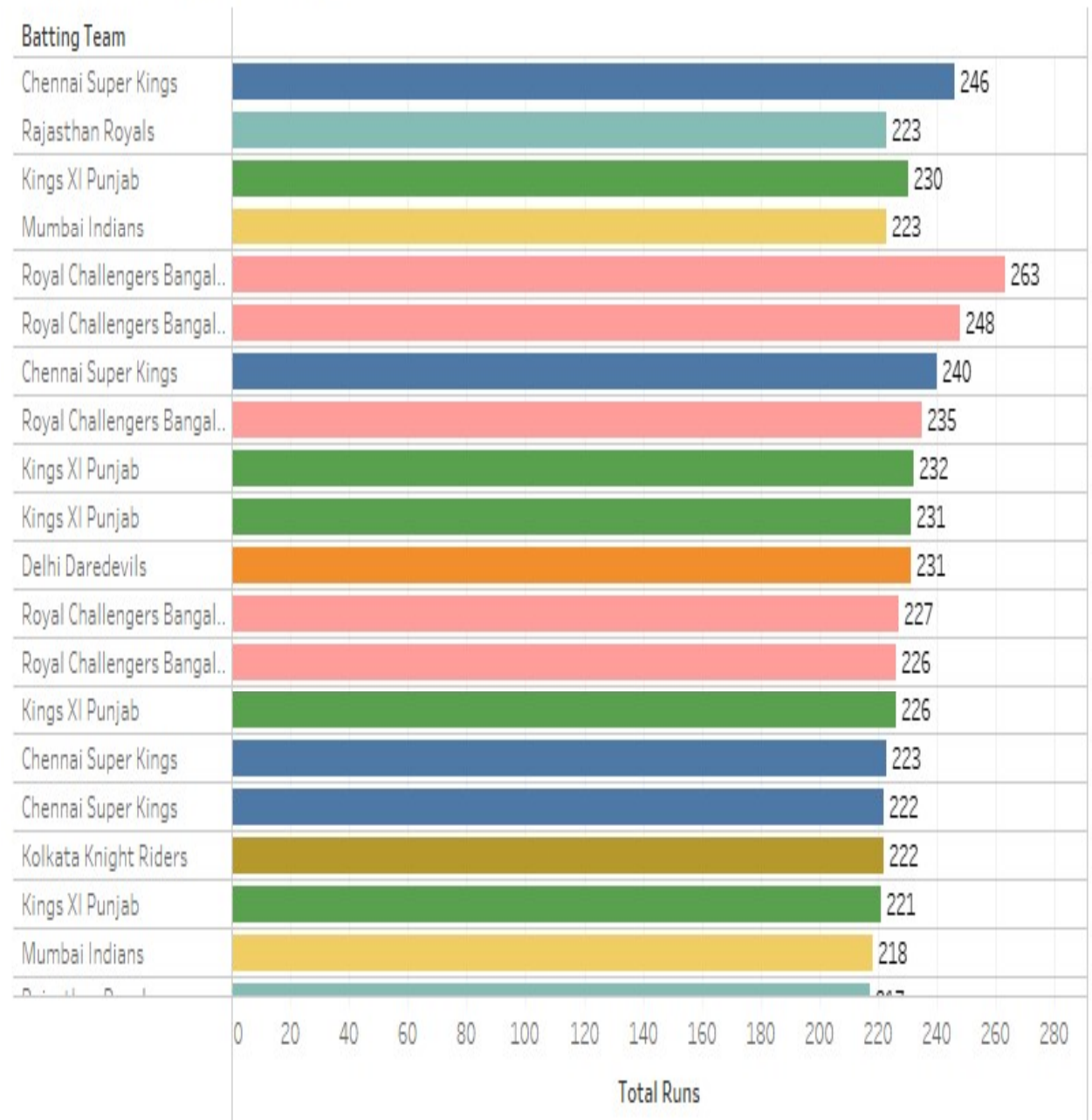
Teams With Win by Max Wickets across Seasons



Highest Totals(All Seasons)

- RCB is the team that has the highest total of 263, followed by 248 again.
- The next team in order of the highest scores are CSK with 246 and Punjab with 240.
- RCB is the team to have scored the highest total most of the times i.e. 5 followed by CSK and Punjab with 4 times each.

Highest Totals(All Seasons)




Player Statistics

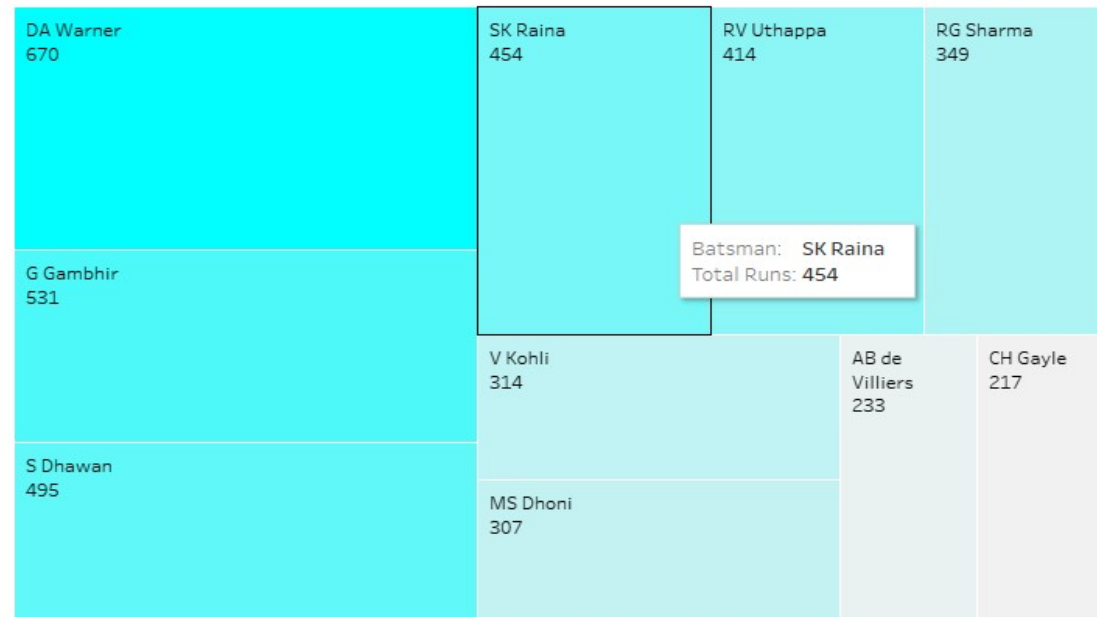
Top 10 Orange Cap Contenders as Per Season

- The leading run scorer across all the seasons in Suresh Raina.
- In the latest season the orange cap is won by David Warner with 670 runs.
- The second highest run getter after Warner is Gautam Gambhir with 531 runs.

Top 10 Orange Cap Contenders as Per Season



Top 10 Orange Cap Contenders as Per Season



Leaders in term of Fours

- Across all the seasons Gautam Gambhir has hit the most no. of fours i.e. 484.
- After Gambhir the most no. of fours are scored by Suresh Raina(402), David Warner(401),Shikhar Dhawan(401).**
- In the current Season **David Warner** has scored the most no. of fours i.e. 63
- After Warner the leading four hitters are **Gambhir(62),S Dhawan(53).**

Leaders in term of Fours

G Gambhir 484	S Dhawan 401	RG Sharma 354	V Sehwag 334	AM Rahane 320
SK Raina 402	V Kohli 384			
DA Warner 401	RV Uthappa 377	CH Gayle 297	SR Tendulkar 296	
		PA Patel 297		

Leaders in term of Fours

DA Warner 63	PA Patel 49	SK Raina 42	RV Uthappa 36
G Gambhir 62			
S Dhawan 53	AM Rahane 35	V Kohli 23	
	RG Sharma 31	CH Gayle 15	

Purple Cap Contenders(All Seasons)

- Across all seasons the leading wicket taker is **SL Malinga with 154 wickets.**
- After that most no. of wickets are taken by Amit Mishra(134) and Harbhajan Singh(127).
- In the current season Most no. of wickets are Taken by B Kumar(26).
- B Kumar is followed by UT Yadav(17),MM Sharma(13).

Purple Cap Contendors(All Seasons)

SL Malinga 154	DJ Bravo 122	Z Khan 102	R Ashwin 100	SP Narine 95	DW Steyn 92
A Mishra 134	B Kumar 111	UT Yadav 91	PP Ojha 89	SR Watson 86	JA Morkel 85
Harbhajan Singh 127	A Nehra 106	P Kumar 90			
PP Chawla 126	R Vinay Kumar 103	RP Singh 90	MM Sharma 83	RA Jadeja 82	


Purple Cap Contendors(All Seasons)

B Kumar 26	SL Malinga 11	A Mishra 10	SP Narine 10	Z Khan 10
UT Yadav 17	A Nehra 8	P Kumar 6	RA Jadeja 5	Bowler: Total Wickets taken
MM Sharma 13	Harbhajan Singh 8	PP Chawla 6	R Vinay Kumar 5	

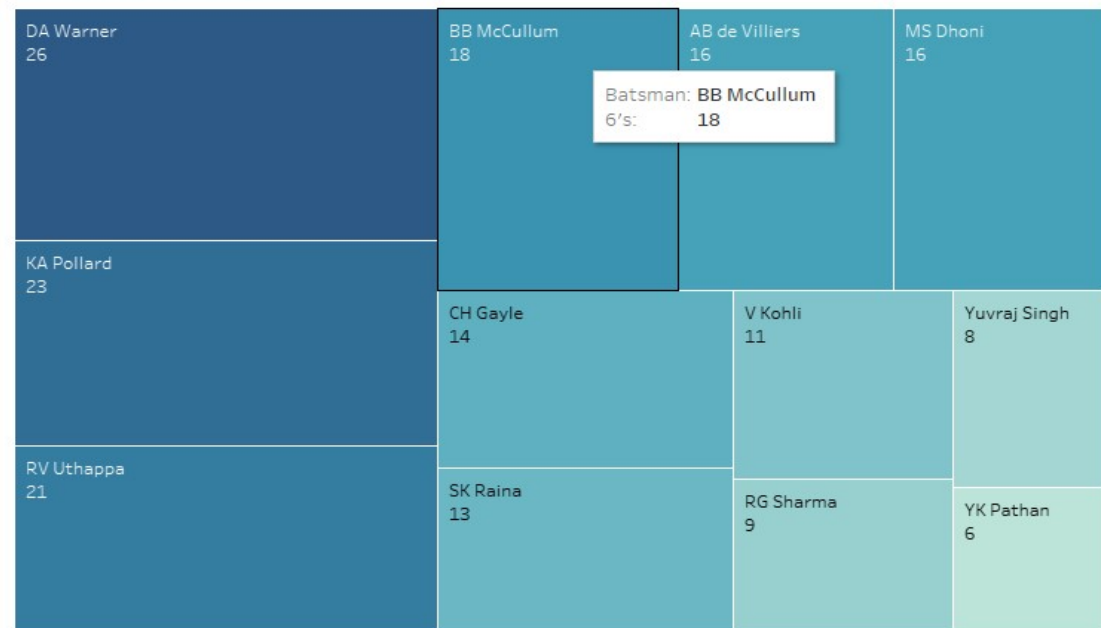
Leader in Terms of 6's

- The leading six hitter across all the seasons is CH Gayle i.e. 266.
- He is followed by SK Raina(174) and RG Sharma(173).
- In the current Season(2017) the leading 6 scorer is DA Warner.
- DA Warner is followed by KA Pollard(23), RV Uthappa(21).

Leader in Terms of 6's



Leader in Terms of 6's

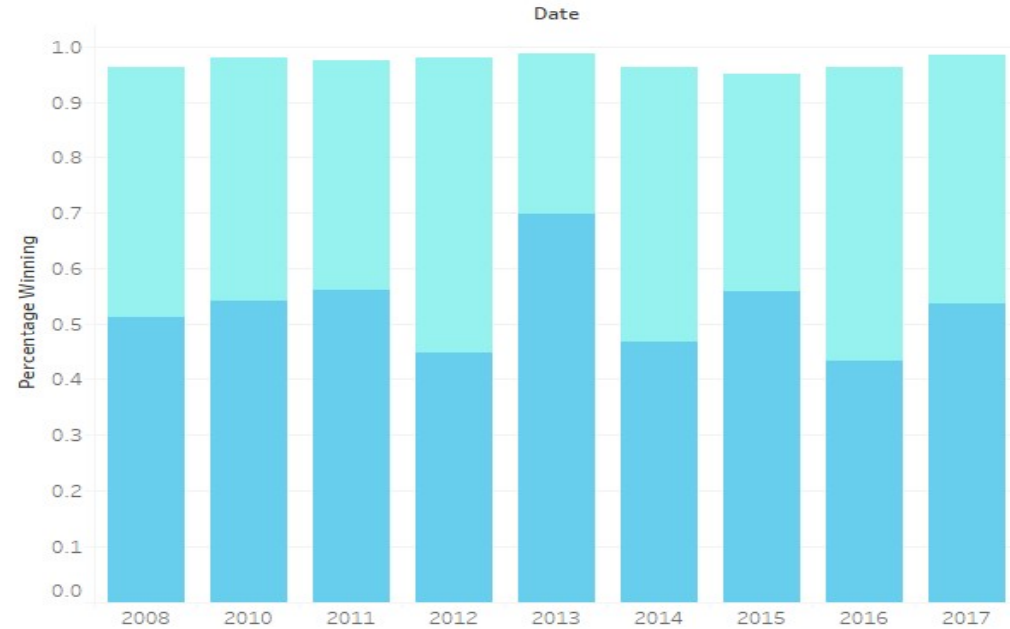


Team Statistics

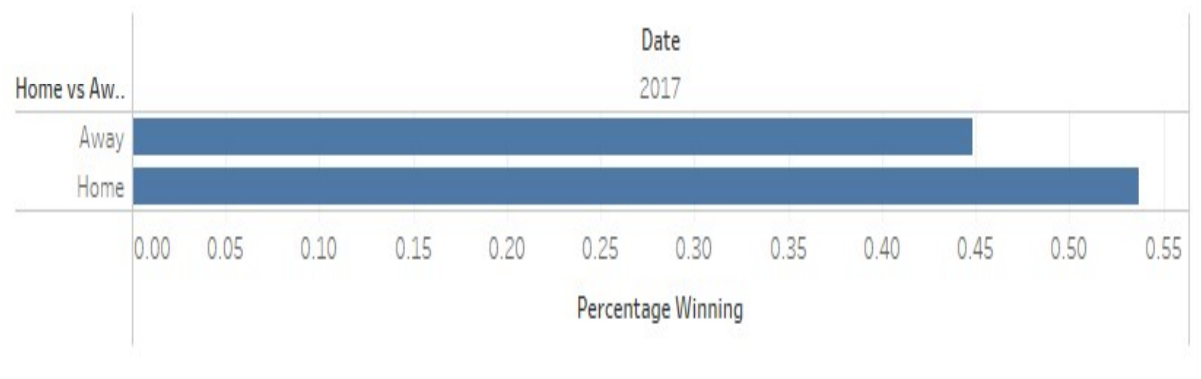
Home vs Away Statistics

- Across all the seasons the highest Home winning percentage is the highest in the **season 2013** with **Home winning percentage at about 70%.**
- Similarly the Away winning percentage is the highest in the **season 2011** with the winning percentage at about 56%.

Home vs Away Statistics



Home vs Away Statistics



Win Percentage (Home vs Away)

- In the current season again home winning percentage is the highest with the **percentage being at about 54%.**
- The winning percentage in the current season in the other or non-home grounds is less with 45%.

Home vs Away Statistics

