


Employee Name (Input)  
Profile Description (Input)  
Assign Role 

Save Employee (Button)

Add New Employee (Button)

S.No.

Employee

Profile

Role

Competency

1

Ritu

aaa

Graphic

Map Competency (Button)

Technical

Functional

Behavioral

1. ☒  
2. ☒  
3. ☐  
4. ☐  
5. ☐

1. ☐  
2. ☒  
3. ☐  
4. ☐  
5. ☐

1. ☒  
2. ☒  
3. ☐  
4. ☐  
5. ☐

drop box



(Assign from Databse of Saved)

red tick will show in competency

Blank box in competency gap

pop up box to to show all identified

## COMPETENCY YOUR EMPLOYEE HAVE

Employee Name  
Available Competencies  
behaviour Statements  
Curent  Desired 

1.

2.

3.

4.

5. statements

Save (Button)

will save into database

screen view after save into Database

E m p l o y e e Name	T y p e o f competency	Competency	Current Level	Description	Desired Level	Decription
Ritu		Indesign	L3	Generate With AI	L4	Generate With AI

## COMPETENCY EMPLOYEE ON COMPETENCIES

Competency	Employee name 1	Employee name 2	Employee name 3
Photoshop	Ritu	Pooja	Gurvinder
	Get Report (Button)	Get Report (Button)	Get Report (Button)

This will show a comparison graph