

ATTRITION ANALYSIS DASHBOARD

Human Resources

Research &
Development

Sales

Employees
1480

Attrition
238

Attrition Rate
16%

Avg Age
37

Avg Salary
6.5K

Years at Company
7

Attrition by Gender

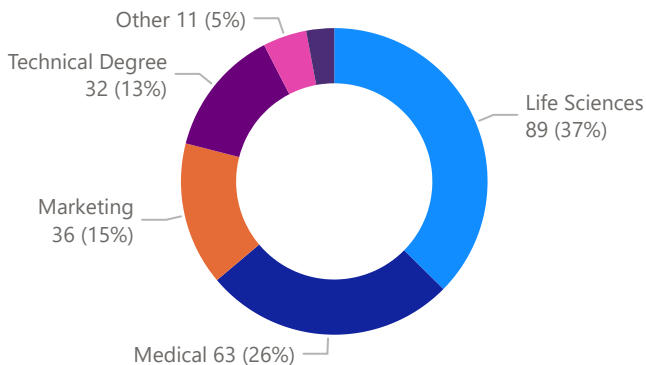
Male

889

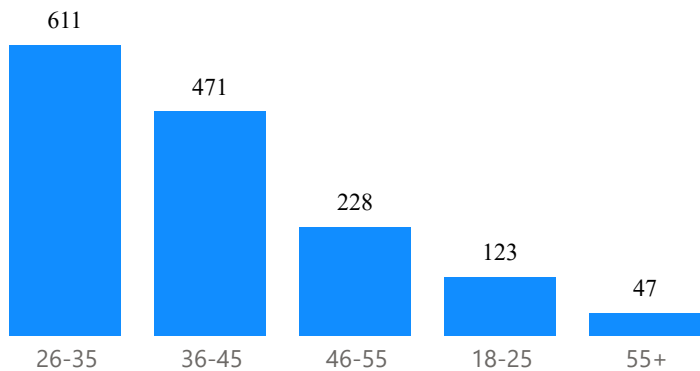
Female

591

Attrition by EducationField

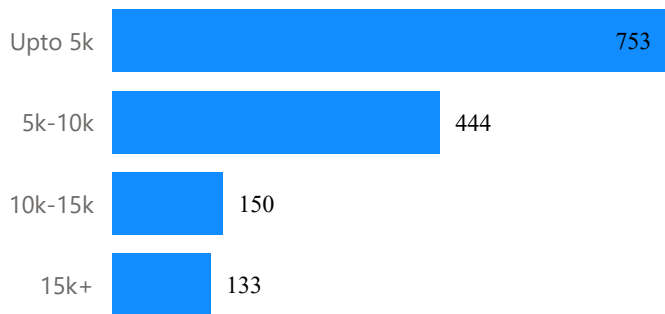


Attrition by AgeGroup

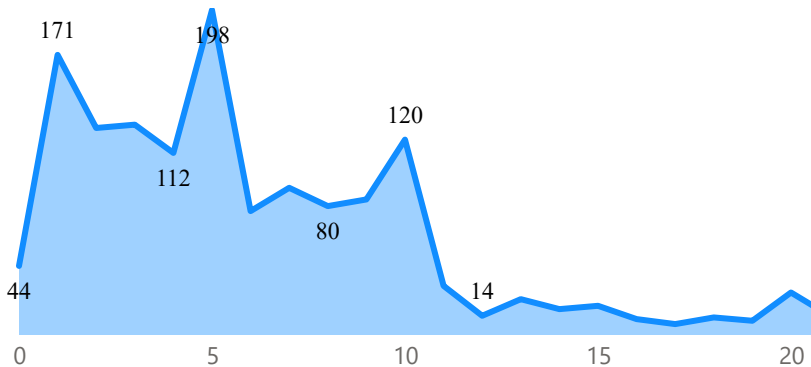


JobRole	1	2	3	4	Total
Healthcare Representative	27	19	43	43	132
Human Resources	10	16	13	13	52
Laboratory Technician	56	48	76	81	261
Manager	21	21	27	33	102
Manufacturing Director	27	33	49	38	147
Research Director	15	16	27	22	80
Research Scientist	55	53	90	95	293
Sales Executive	70	55	91	113	329
Sales Representative	12	21	28	23	84
Total	293	282	444	461	1480

Attrition by Salary



Attrition by YearsAtCompany



Attrition by Job Role

