

## FILTER PANEL

Outlet Location Ty...  
All

Outlet Size  
All

Item Type  
All

\$1.20M

TOTAL SALES



\$141

AVG SALES



8523

NO OF ITEMS



3.92

AVG RATING



Total Sales

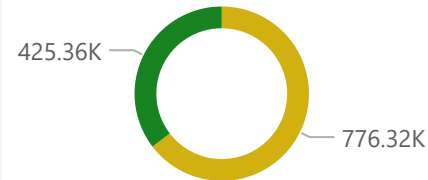
No Of Items

Avg Sales

Avg Rating

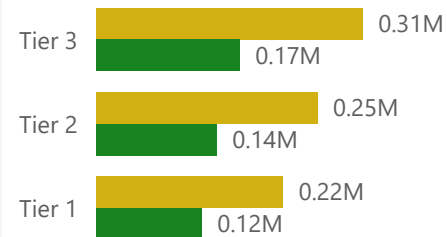
### FAT CONTENT

Low Fat Regular

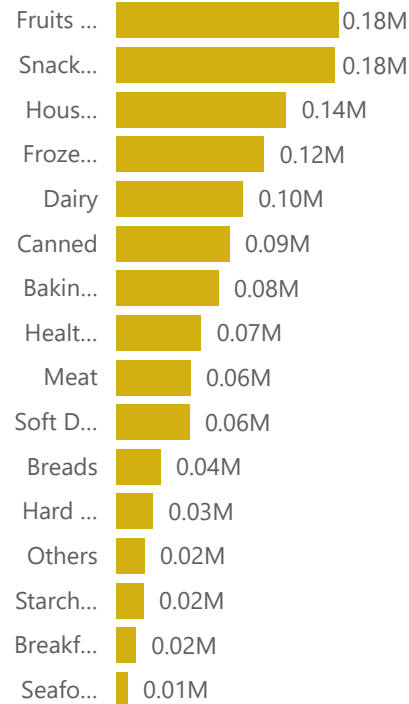


### FAT BY OUTLET

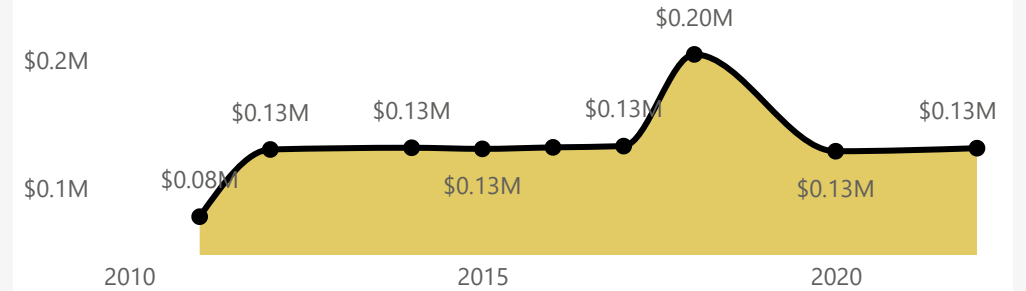
Low Fat Regular



### ITEM TYPE

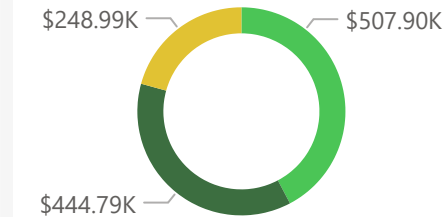


### OUTLET ESTABLISHMENT

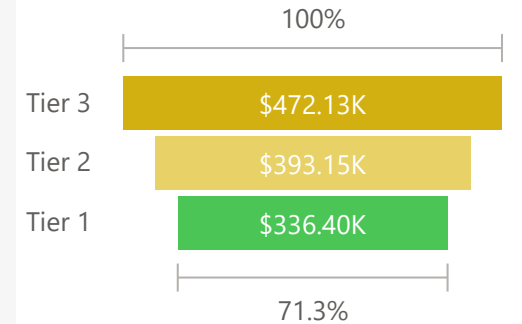


### OUTLET SIZE

Medium Small High



### OUTLET LOCATION



Outlet Type	Total Sales	No Of Items	Item Visibility	Avg Sales
Supermarket Type1	\$787,549.89	5577	0.06	\$141
Grocery Store	\$151,939.15	1083	0.10	\$140
Supermarket Type3	\$130,714.67	935	0.06	\$140
Supermarket Type2	\$131,477.78	928	0.06	\$142