

Oso Glassing

SURFBOARD**ORDER****FORM**

Date :

Customer P.O.#

Board Type

Model: _____

Length: _____

Width: _____

Thickness: _____ V _____

Blank Details

Blank: _____

Density: _____

Stringer: _____

Surface Area: _____

☐ Other: _____**Glassing**

Deck: _____

Bottom: _____

Type of Glass: _____

Carbon Patches

- ☐ Tail Rails
☐ Center Stringer
☐ Other: _____

Board Finish

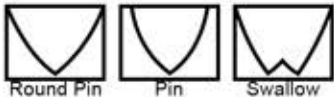
- ☐ Sanded Finish
☐ Gloss/Polish
☐ Wet Dry
☐ Acrylic

Tail Template

Square

Squash

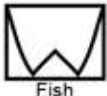
Round



Round Pin

Pin

Swallow



Fish

Other: _____

Template

Fin Placement

Front Fins - Toe:

From Rail:

Distance From Tail:

Degree

Center - Distance:

Back Fins - Toe:

From Rail:

Distance From Tail:

Degree

Glassing

Deck: _____

Bottom: _____

Type of Glass: _____

Carbon Patches

- ☐ Tail Rails
☐ Center Stringer
☐ Other: _____

Board Finish

- ☐ Sanded Finish
☐ Gloss/Polish
☐ Wet Dry
☐ Acrylic

Fins

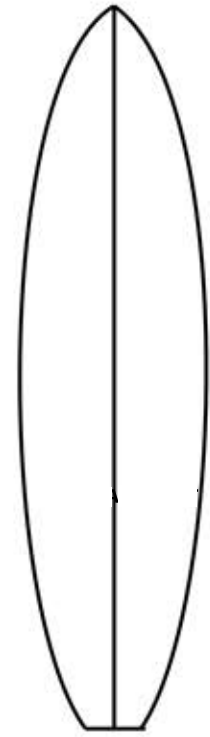
- ☐ Single
☐ Twin
☐ Thruster
☐ Quad / 5 Fin
☐ Other: _____

TYPE:

- ☐ Future
☐ F.C.S. II
☐ Glass on
☐ Other

TOP

BOTTOM



*Show logo placement

Artwork/Comments:

Shape Detail

Customer:**DAN O'HARA - SOLID SURFBOARDS**

Phone: 619 300 0505

Email: DAN@SOLIDSURFCO.COM

Notes:

Folder

File

Customer name

Brand

Vendor