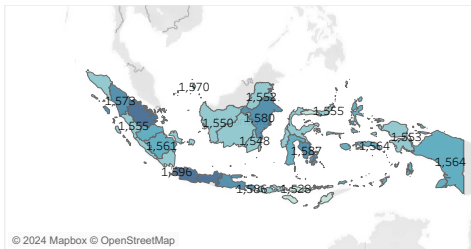



Dashboard Employee

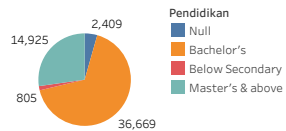
provinsi



karyawan per wilayah

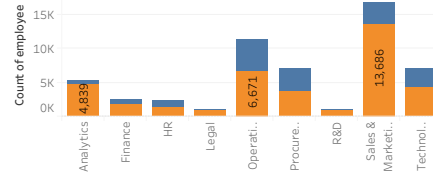


pendidikan
karyawan



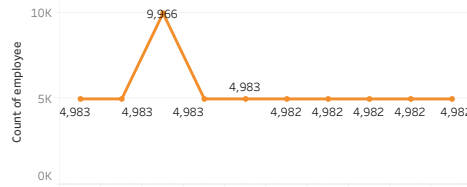
karyawan berdasarkan jenis kelamin

Departemen



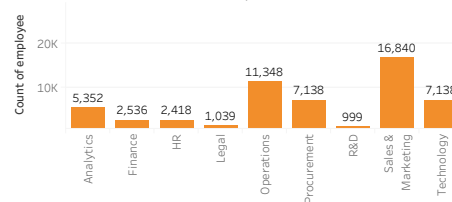
tren pe rekrutan karyawan

Year Rekrutment



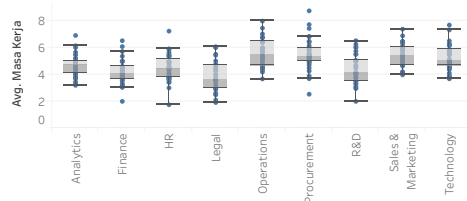
karyawan dalam perusahaan

Departemen



masa kerja karyawan per departemen

Departemen



provinsi vs departemen

Province

Departemen	Null	Aceh	Bali	Banten	Bengkulu	Daerah I. DKI
Analytics	159	152	170	154	145	148
Finance	78	60	72	76	70	75
HR	58	65	66	83	69	71
Legal	29	28	34	33	24	32
Operations	357	312	316	341	337	345
Procurement	198	209	215	205	188	200
R&D	27	37	39	25	24	28
Sales & Mktg.	489	499	470	487	494	468
Technology	209	194	204	192	195	206

perbandingan masa kerja dengan umur

