

# Amazon Sales Data Analysis

191.05

Average Cost

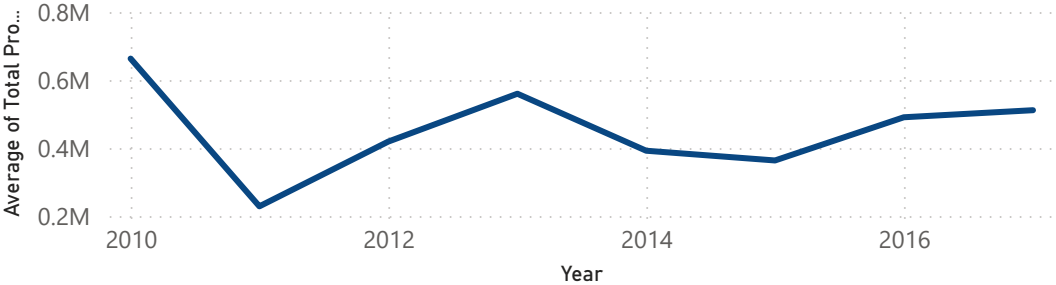
1.37M

Average Revenue


5.13K

Average Number of Units Sold

Total Profit

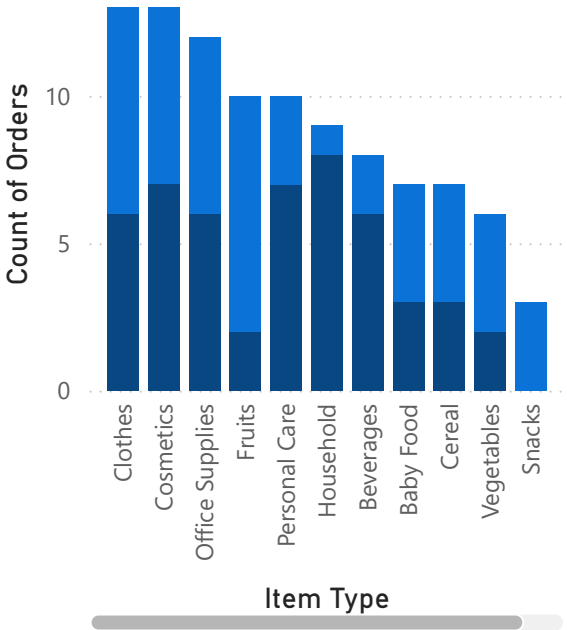


Count of Order ID by Region



Count of orders by Items and channels

Sales Channel: Offline (dark blue), Online (blue)



Orders and Profit Comparison for each Product

Count of Order ID (dark blue bar), Average of Total Profit (blue line)

