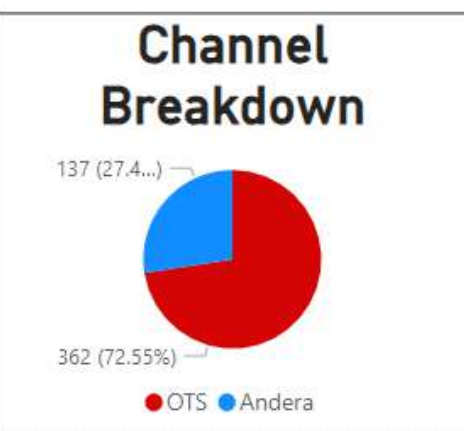
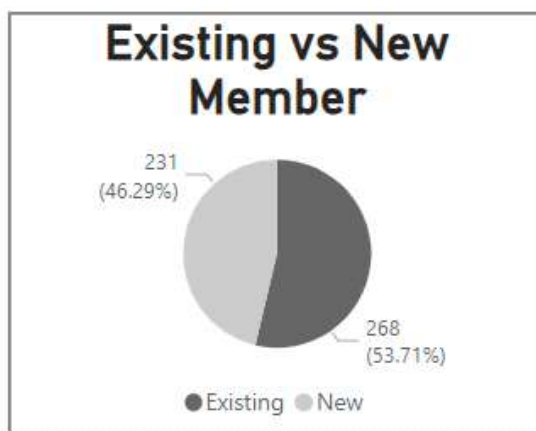


Digital Account Opens by States		
STATES	# Accounts	Balance
California	83	1.53M
Florida	90	1.56M
New Jersey	75	1.44M
New York	78	2.22M
Other states	88	2.32M
Washington DC	85	1.69M



Digital Product Comparison		
Types	# Accounts	Balance
Savings	82	2.19M
Certificates	85	2.17M
IRA Money Market	86	1.76M
Checking	81	1.57M
Active Checking	82	1.56M
Money Market	83	1.51M

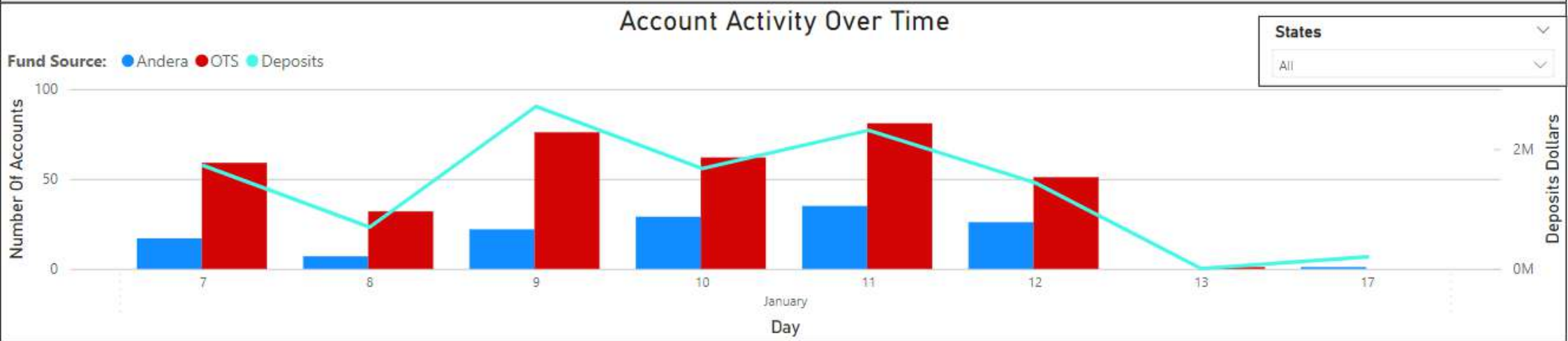
ALL Products

Checking

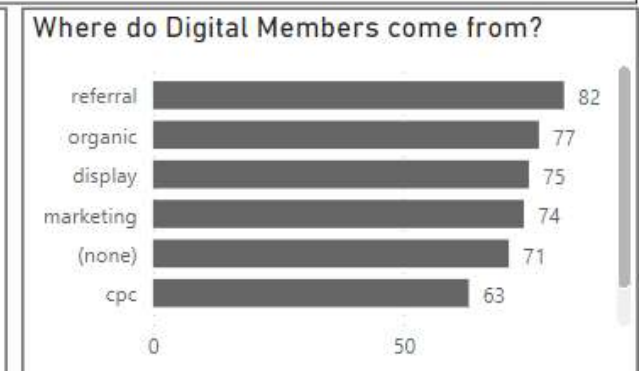
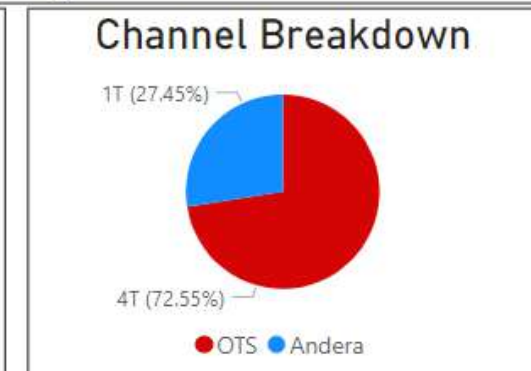
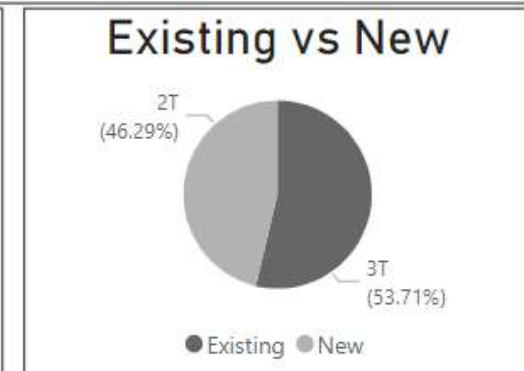
Savings

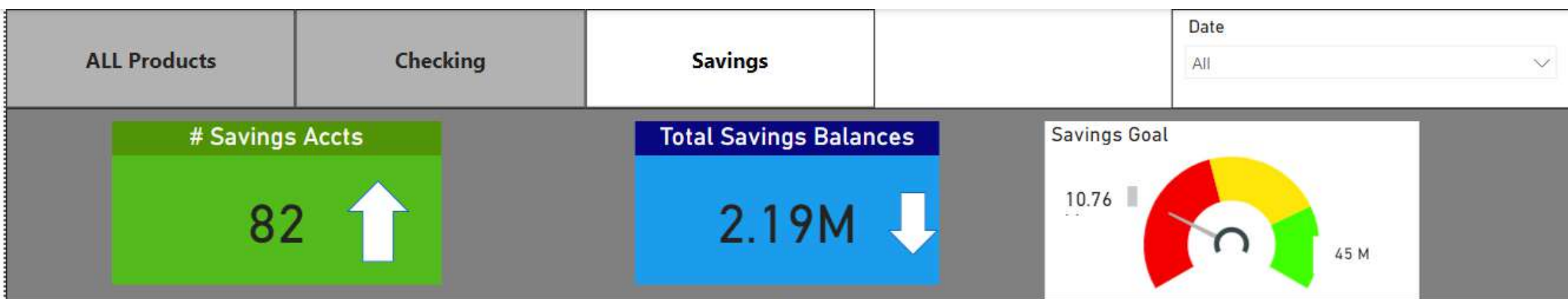
CONTRACTDATE
All

Organizational Checking Stats YTD				
# Checking Accounts	# Active Checking Accounts	Total Checking Balance	2023 Checking Goal	Goal YTD
82	81	1.57M	45 M	10.76M



Digital Accounts Open by States		
States	# Accounts	Balance
Other states	88	2.32M
New York	78	2.22M
Washington DC	85	1.69M
Florida	90	1.56M
California	83	1.53M
New Jersey	75	1.44M





Digital Accounts Open by States

States	# Accounts	Balance
California	83	1.53M
Florida	90	1.56M
New Jersey	75	1.44M
New York	78	2.22M
Other states	88	2.32M
Washington DC	85	1.69M

