

# Uber Trip Analysis | Overview Analysis

Date

01-06-2024



City

All



103.7K

Total bookings



\$1.6M

Total Booking value



\$15.0

Average Booking value



349k miles

Total Trip Distance



3 miles

Avg trip Distance



16 min

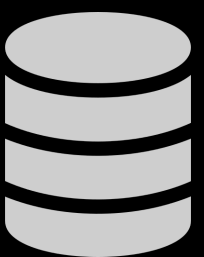

Avg Trip Time



overview Analysis

Time Analysis

Details



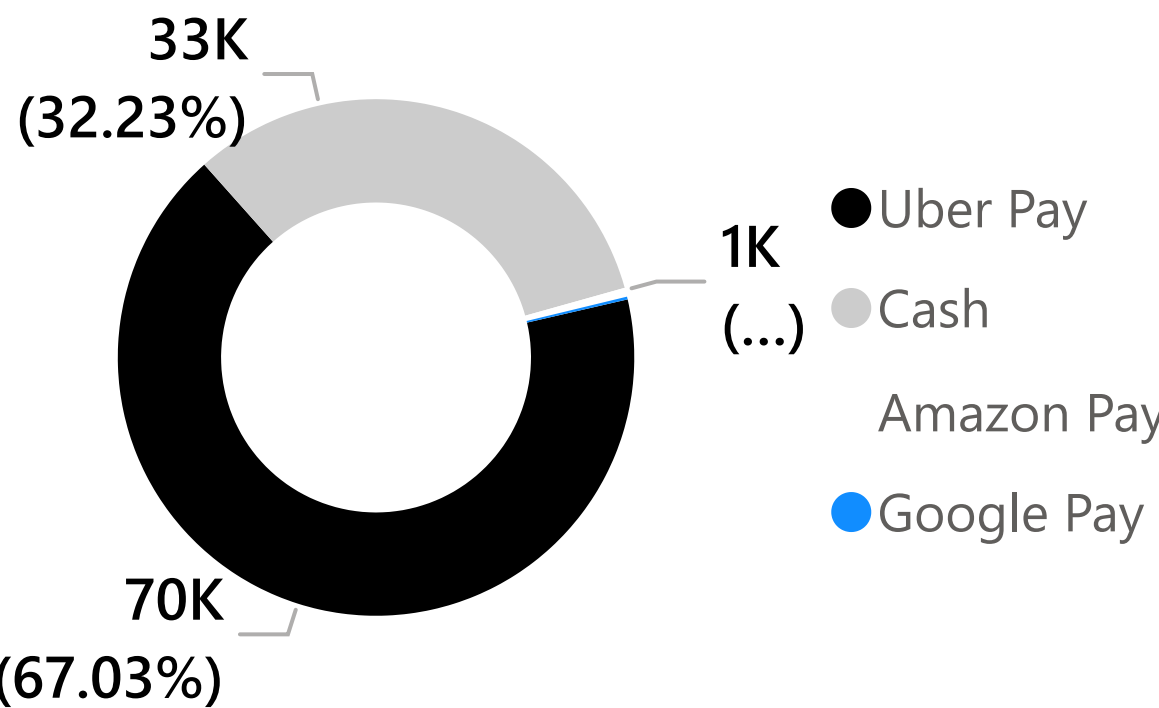
Developed By :  
ROHITH  
ADDAGATLA

Total bookings

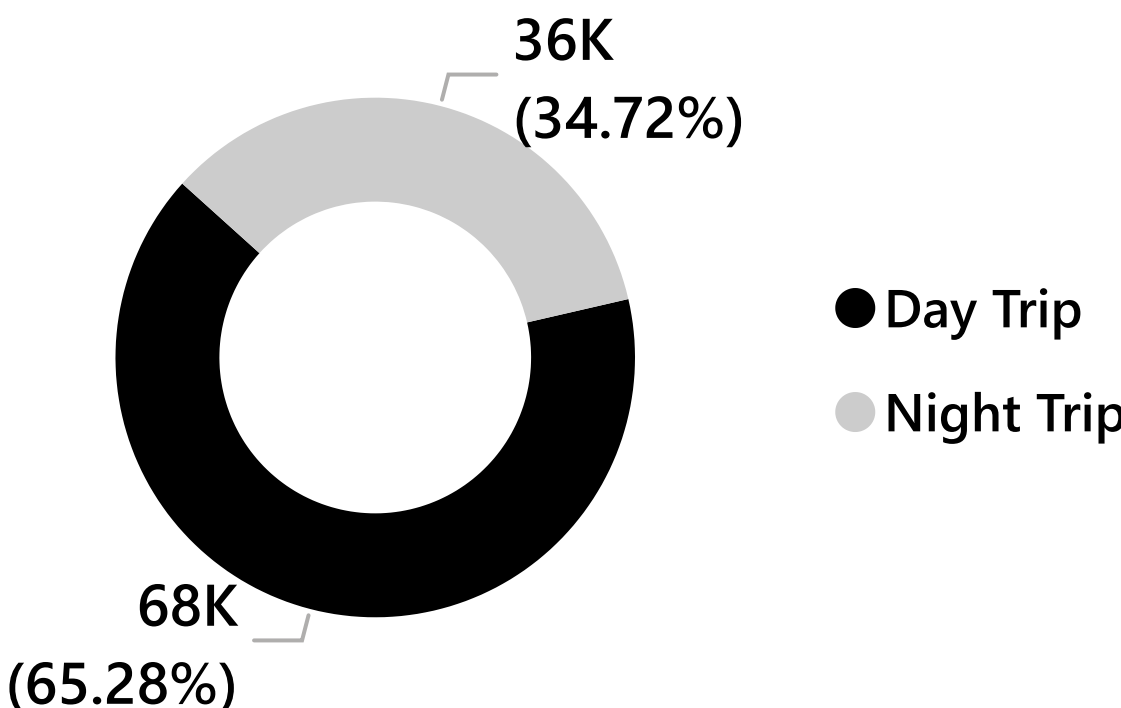
Total Booking value

Total Trip Distance

Total bookings by Payment\_type

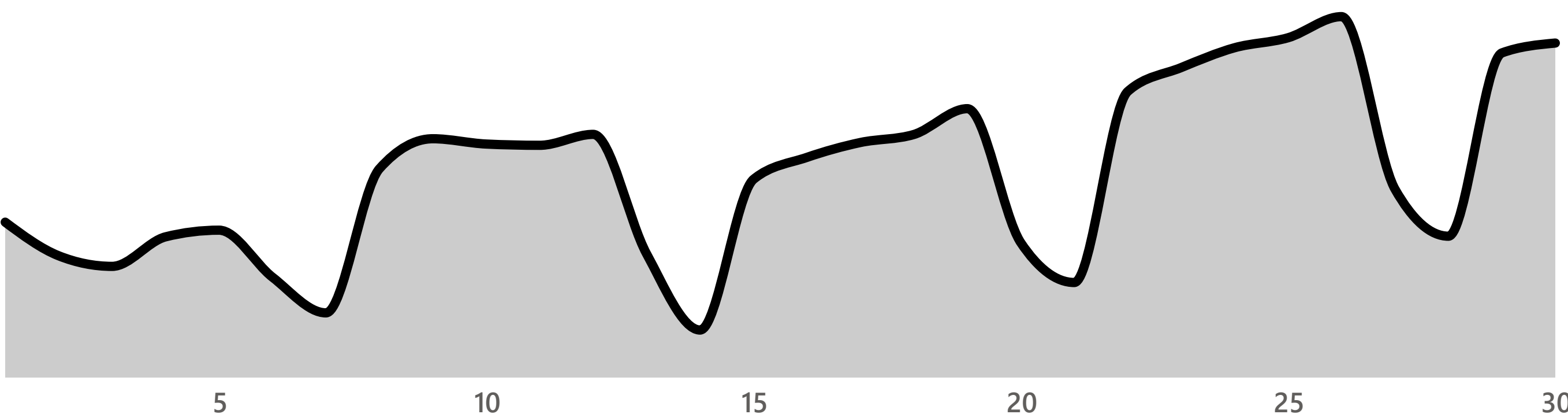


Total bookings by Trip (day/night)



Location Analysis

Total bookings by Day



Most Frequent Pickup Point

Penn Station/Madison Sq West

Most Frequent Dropoff Point

Upper East Side North

Vehicle Type Analysis

	Vehicle	Total bookings	Total Booking value	Average Booking value	Total Trip Distance Measure
	UberXL	16698	\$2,49,424	\$15	55,721
	UberX	38744	\$5,83,880	\$15	1,31,496
	Uber Green	14498	\$2,16,181	\$15	48,778
	Uber Comfort	17078	\$2,53,995	\$15	56,790
	Uber Black	16710	\$2,50,192	\$15	56,149

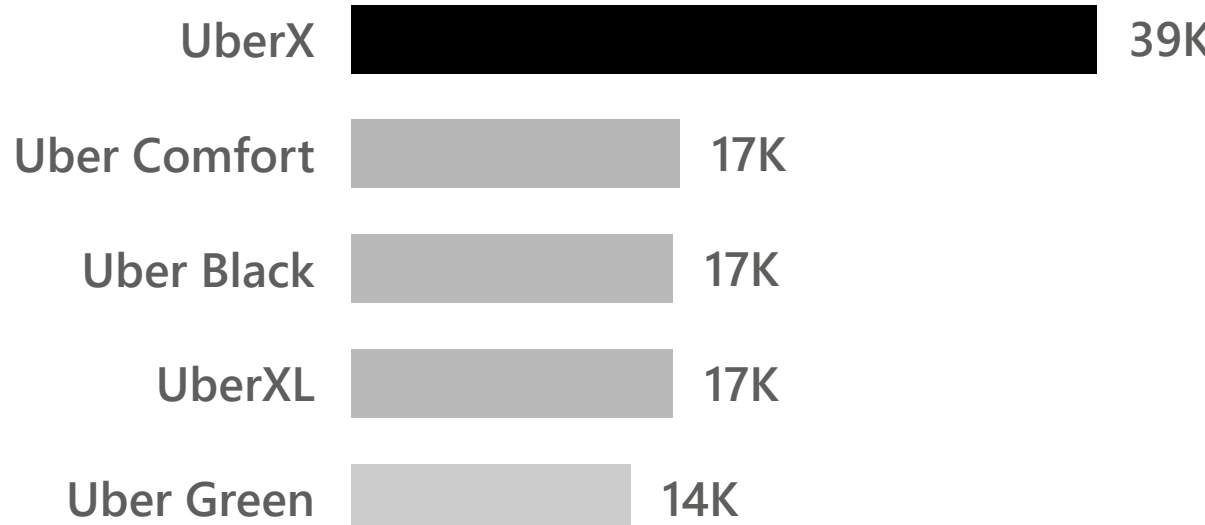
Farthest Trip


Pickup:Lower East Side→ Dropoff:Crown Heights North(144.1 miles )

Total bookings by Location



Total bookings by Vehicle





# Uber Trip Analysis | Time Analysis

Date

01-06-2024

30-06-2024

City

All

103.7K

Total bookings

\$1.6M

Total Booking value

\$15.0

Average Booking value

349k miles

Total Trip Distance

3 miles

Avg trip Distance

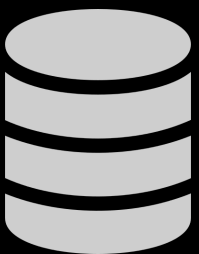

16 min

Avg Trip Time

overview  
Analysis

Time Analysis

Details



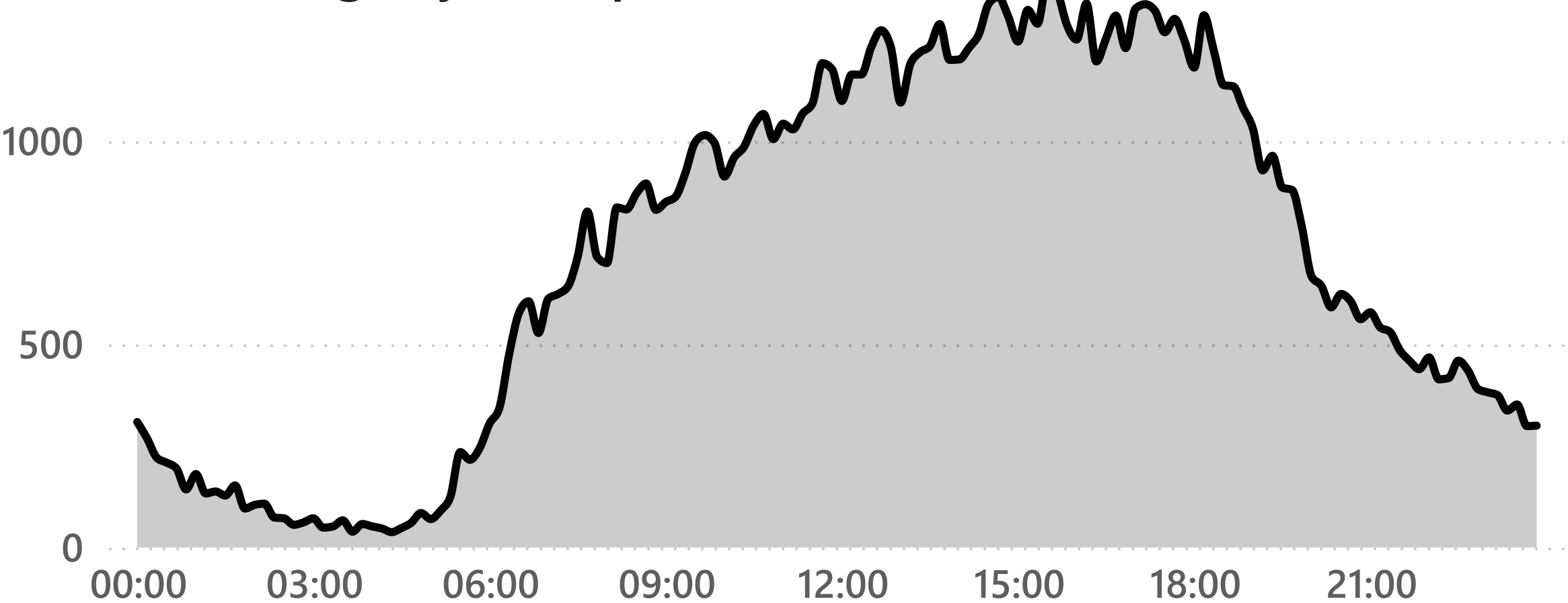
Developed By:  
ROHITH  
ADDAGATLA

Total bookings

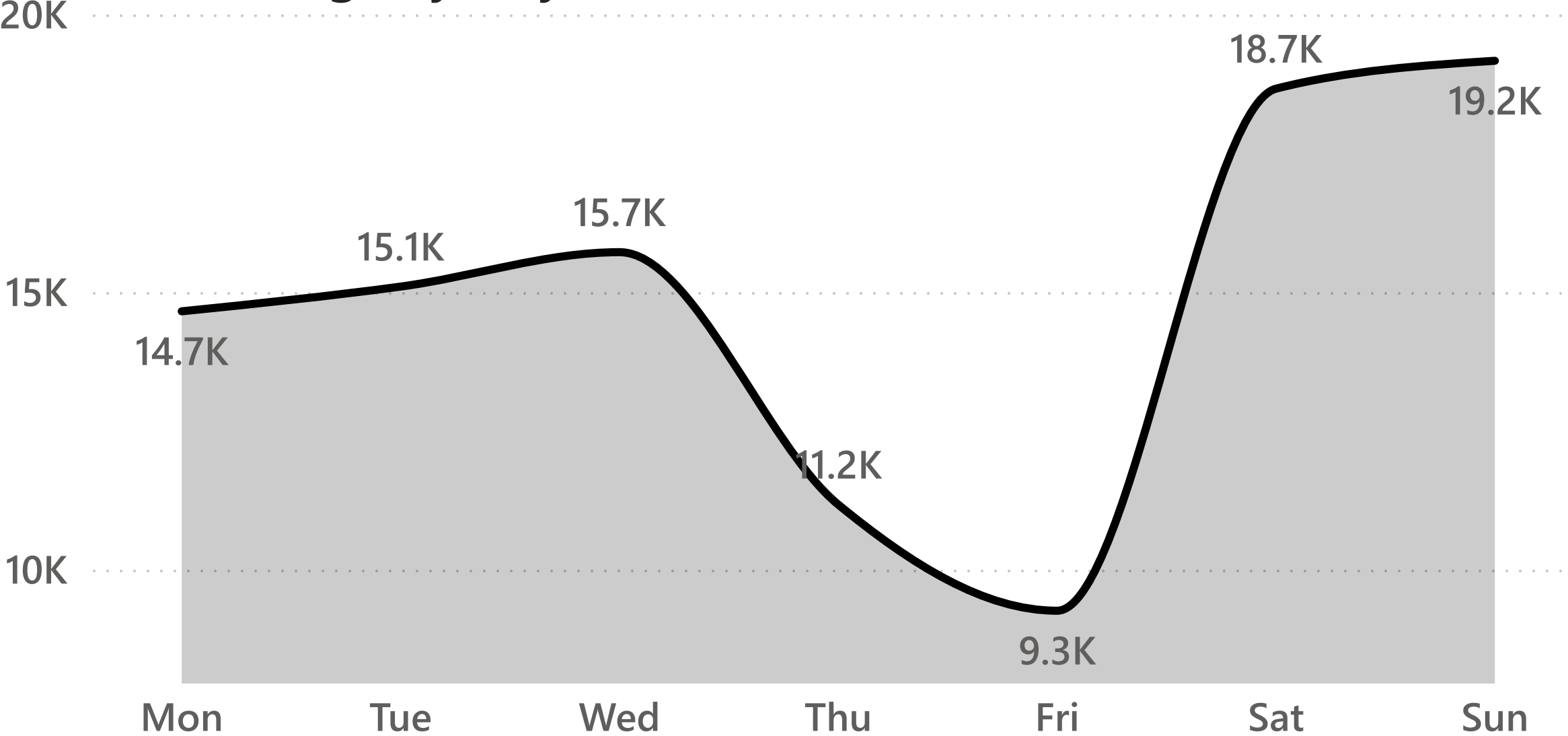
Total Booking value

Total Trip Distance

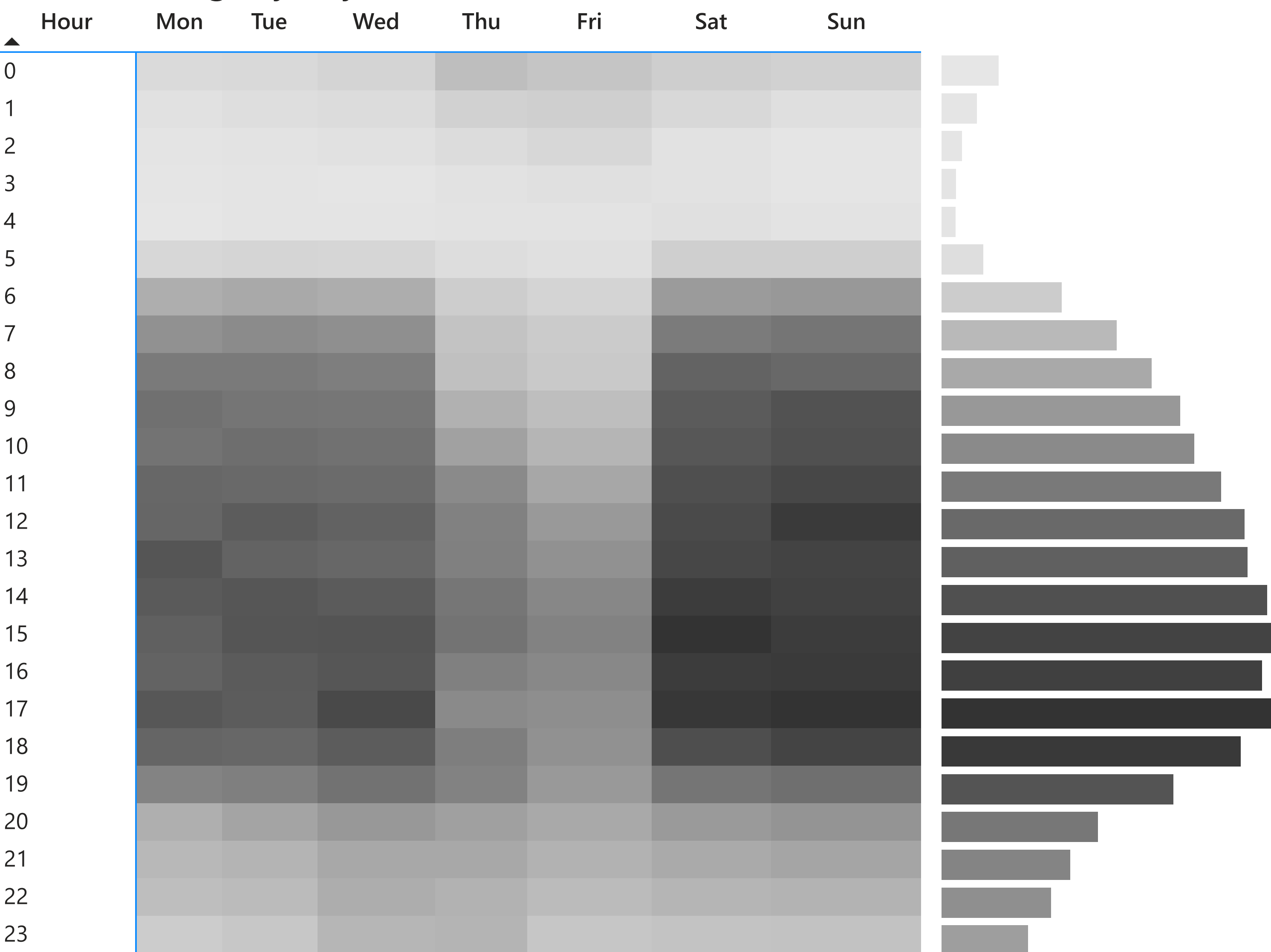
Total Bookings by Pickup Time




Total Bookings by Day Name



Total Bookings by Day and Hour

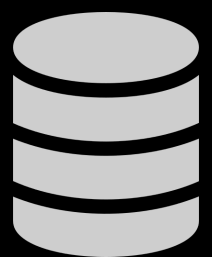





overview  
Analysis

Time Analysis

Details



Developed By:  
ROHITH  
ADDAGATLA

# Uber Trip Analysis | Details



Trip ID	pickup date	pickup time	Vehicle	Payment_type	passenger_count	Total Trip Distance	Measure	Total Booking value	Location	Total bookings
1	01 June 2024	00:42:50	UberX	Uber Pay	1	5.60		\$21.5	East Village	1.0
2	01 June 2024	00:06:29	Uber Black	Cash	1	1.72		\$8.0	Lincoln Square East	1.0
3	01 June 2024	00:08:05	Uber Black	Cash	1	3.41		\$13.0	Sutton Place/Turtle Bay North	1.0
4	01 June 2024	00:28:20	UberX	Cash	1	1.81		\$9.0	Prospect-Lefferts Gardens	1.0
5	01 June 2024	00:38:05	Uber Black	Cash	1	1.89		\$8.0	Garment District	1.0
6	01 June 2024	00:06:00	UberX	Cash	6	3.29		\$14.0	Central Harlem	1.0
7	01 June 2024	00:40:41	UberX	Cash	2	2.05		\$8.5	Lincoln Square East	1.0
8	01 June 2024	00:32:01	Uber Comfort	Cash	2	3.54		\$12.5	Clinton East	1.0
9	01 June 2024	00:20:27	Uber Green	Cash	1	1.10		\$5.5	Clinton East	1.0
10	01 June 2024	00:54:40	UberX	Uber Pay	2	1.90		\$11.6	Lenox Hill East	1.0
11	01 June 2024	00:18:51	UberXL	Uber Pay	1	6.66		\$28.5	Clinton East	1.0
12	01 June 2024	00:17:18	Uber Comfort	Uber Pay	2	13.12		\$36.5	Kips Bay	1.0
13	01 June 2024	00:00:31	Uber Green	Cash	1	12.59		\$37.0	JFK Airport	1.0
14	01 June 2024	00:21:51	UberXL	Cash	1	1.10		\$5.5	Clinton East	1.0
15	01 June 2024	00:29:31	UberX	Cash	1	9.00		\$27.0	Morningside Heights	1.0
16	01 June 2024	00:46:55	Uber Black	Uber Pay	1	2.12		\$10.4	Kips Bay	1.0
17	01 June 2024	00:46:26	UberXL	Uber Pay	1	3.00		\$13.0	Midtown North	1.0
18	01 June 2024	00:14:47	Uber Comfort	Uber Pay	1	3.10		\$14.6	Greenwich Village South	1.0
19	01 June 2024	00:42:52	UberXL	Uber Pay	1	5.63		\$21.3	East Williamsburg	1.0
20	01 June 2024	00:20:49	Uber Green	Uber Pay	1	1.53		\$8.6	Clinton East	1.0
21	01 June 2024	00:44:00	Uber Comfort	Cash	1	1.70		\$8.5	Fort Greene	1.0
22	01 June 2024	00:04:52	UberXL	Uber Pay	1	5.80		\$25.5	Penn Station/Madison Sq West	1.0
23	01 June 2024	00:50:26	Uber Comfort	Uber Pay	1	2.50		\$10.5	Penn Station/Madison Sq West	1.0
24	01 June 2024	00:03:50	Uber Comfort	Uber Pay	1	4.59		\$21.2	Clinton East	1.0
26	01 June 2024	00:02:46	UberX	Cash	1	1.08		\$7.0	East Village	1.0
27	01 June 2024	00:11:35	Uber Green	Cash	1	1.90		\$7.0	Clinton East	1.0
28	01 June 2024	00:42:11	UberX	Uber Pay	1	8.18		\$33.2	Kips Bay	1.0
29	01 June 2024	00:23:24	UberXL	Uber Pay	1	6.54		\$23.5	Kips Bay	1.0
30	01 June 2024	00:20:55	UberXL	Uber Pay	6	3.68		\$19.0	Lenox Hill East	1.0
31	01 June 2024	00:17:36	UberX	Cash	1	1.90		\$8.5	Murray Hill	1.0
32	01 June 2024	01:08:32	UberXL	Cash	1	2.40		\$9.0	East Harlem South	1.0
33	01 June 2024	01:23:40	UberX	Uber Pay	1	7.50		\$22.5	Manhattan Valley	1.0
34	01 June 2024	01:19:10	Uber Green	Cash	1	1.87		\$9.5	Upper West Side North	1.0
Total					146478	3,48,933.81		\$15,53,672.8		103728.0