



Bars

Bites

Other

Australia

Canada

India

New Zea...

UK

USA

Total Sales

\$10M

This month MoM % -6.3%



Total Boxes

651K

This month MoM % -19.3%



Total Shipments

2K

This month MoM % 1.4%



Total Cost

\$4M

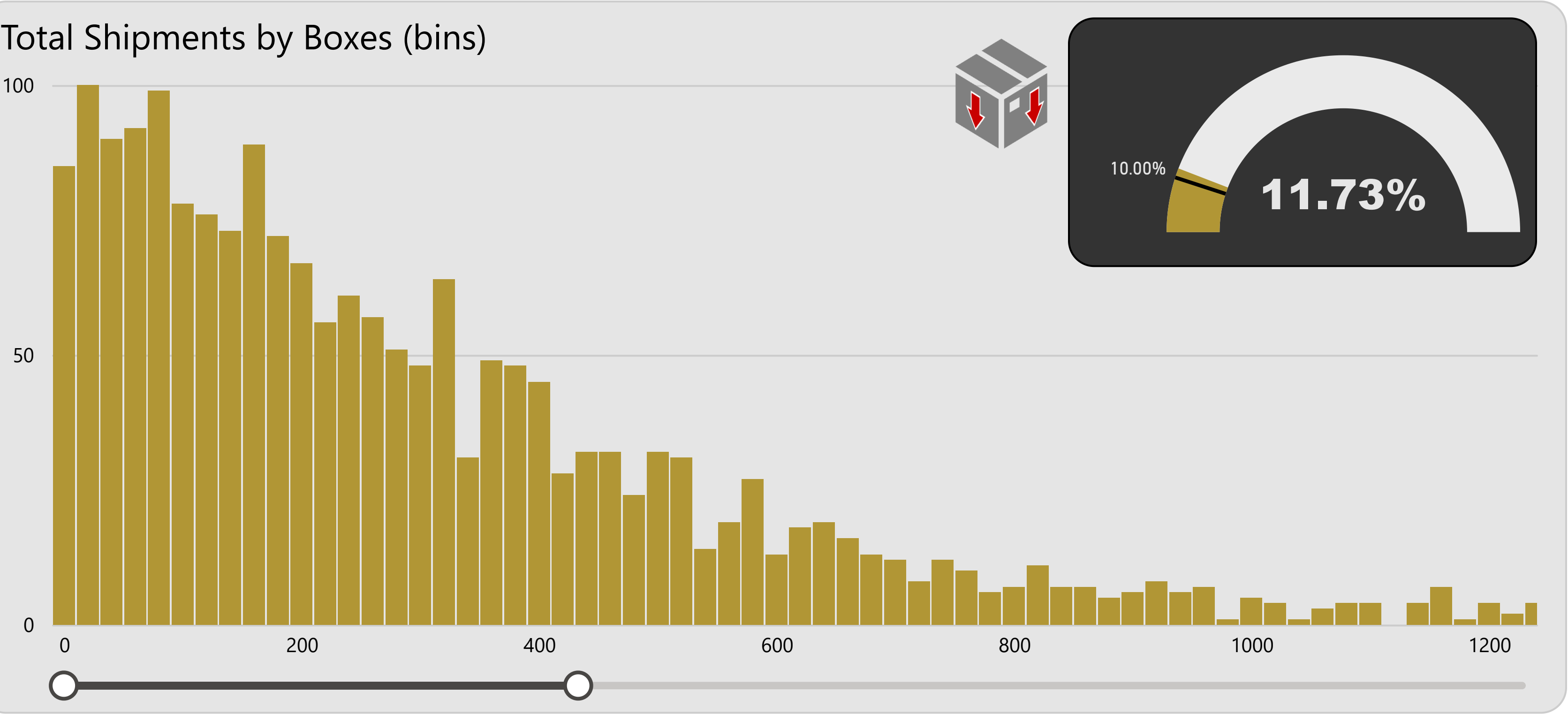
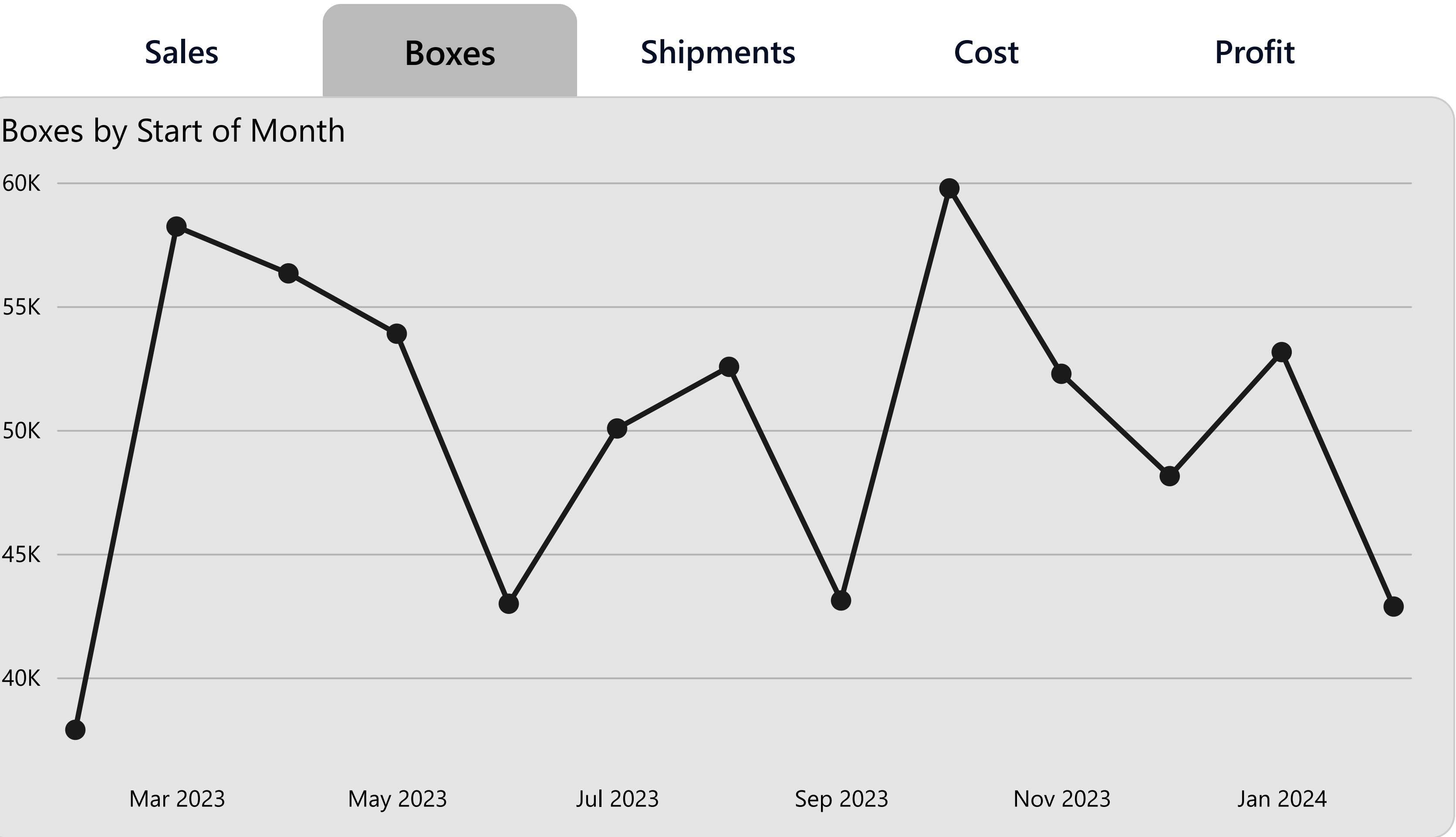
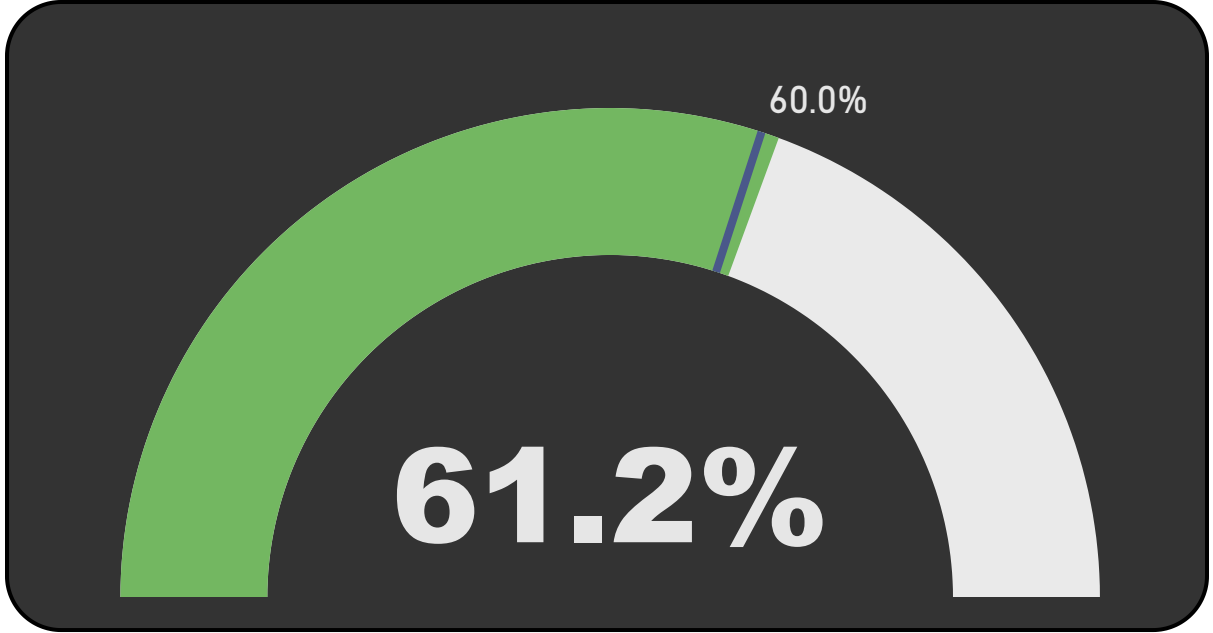
This month MoM % 1140.6%








Total Profit

\$6M

This month MoM % 0.8%



Product	Sales	Profit	Profit %	LBS %	
50% Dark Bites	\$1,335K	\$363K	<div><div></div></div> 27.2%	12.09%	
70% Dark Bites	\$1,223K	\$713K	<div><div></div></div> 58.3%	9.85%	
After Nines	\$1,824K	\$1,013K	<div><div></div></div> 55.6%	10.53%	
Choco Coated Almonds	\$1,236K	\$944K	<div><div></div></div> 76.4%	9.39%	
Eclairs	\$1,044K	\$463K	<div><div></div></div> 44.3%	11.87%	
Peanut Butter Cubes	\$2,029K	\$1,768K	<div><div></div></div> 87.1%	13.15%	
Spicy Special Slims	\$1,456K	\$945K	<div><div></div></div> 64.9%	15.16%	