

Credit Card Customer Report

Q4

Q3

Q2

Q1

Week_Start_Date

01 Janu...

08 Janu...

15 Jan...

Revenue

55M

Total Interest

8M

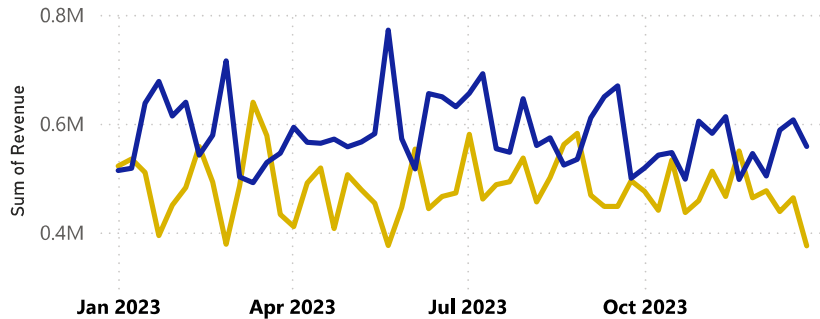
Income

576M

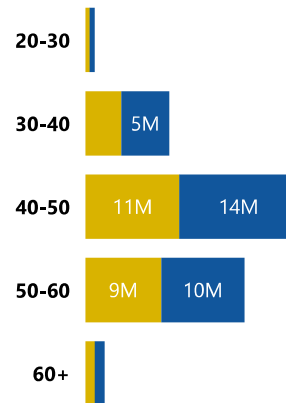
CSS

3.19

Revenue by Week



Revenue by Age Group



M

30M

F

25M

Silver

Blue

Gold

Platinum

Swipe

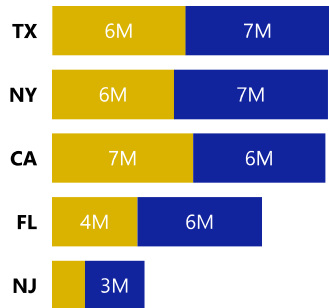
Online

Chip

Customer_Job	Sum of Revenue	Sum of Interest_Earned	Sum of Income
Blue-collar	6904279	952801	72262158
Businessman	17387832	2539390	186959919
Govt	8111701	1160016	88773989
Retirees	4535184	630359	48675030
Selfemployed	8261758	1119742	75313288
Total	55315410	7843382	575914439

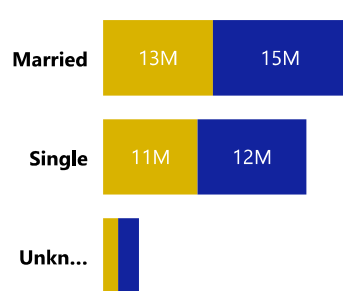
Top 5 States

Gender ● F ● M



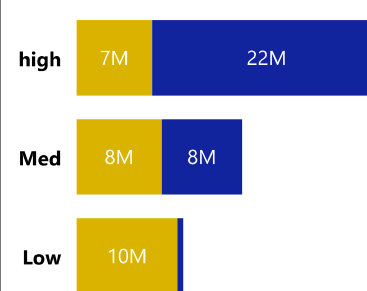
Revenue by Marital Status

Gender ● F ● M



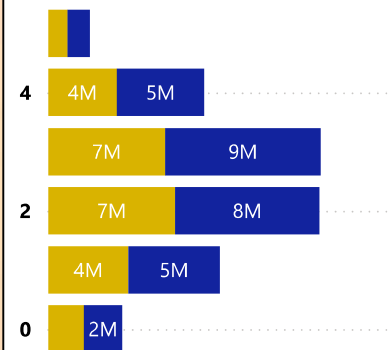
Revenue by Income Group

Gender ● F ● M



Revenue by Dependent

Gender ● F ● M



Revenue by Education

Gender ● F ● M

