

₹985M

Revenue

2.43M

Sales Qty

₹ 24.66M

Total Profit Margin

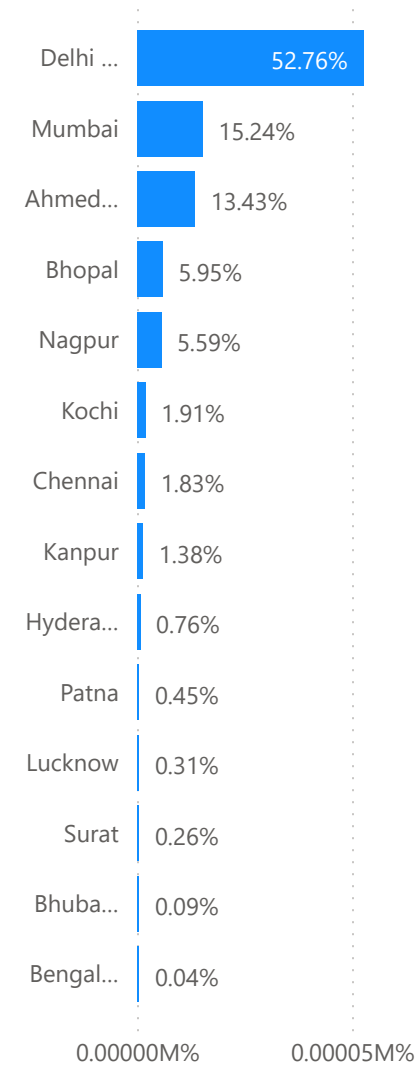
2017

2018

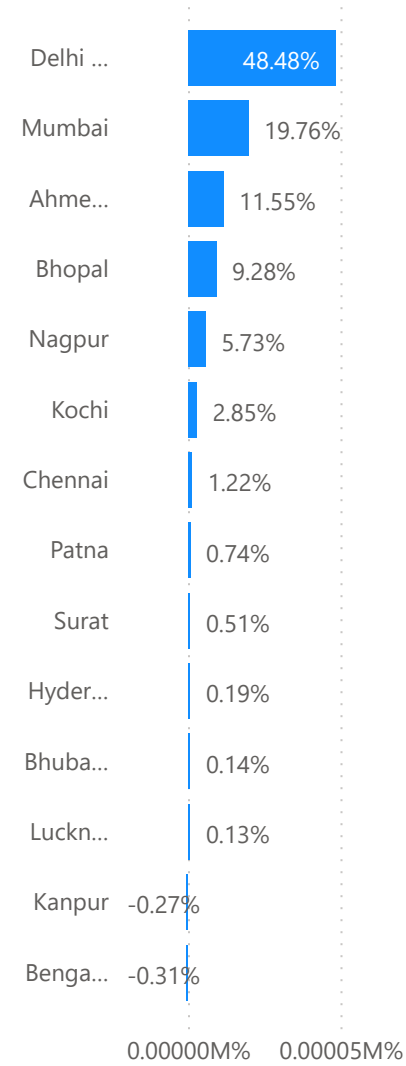
2019

2020

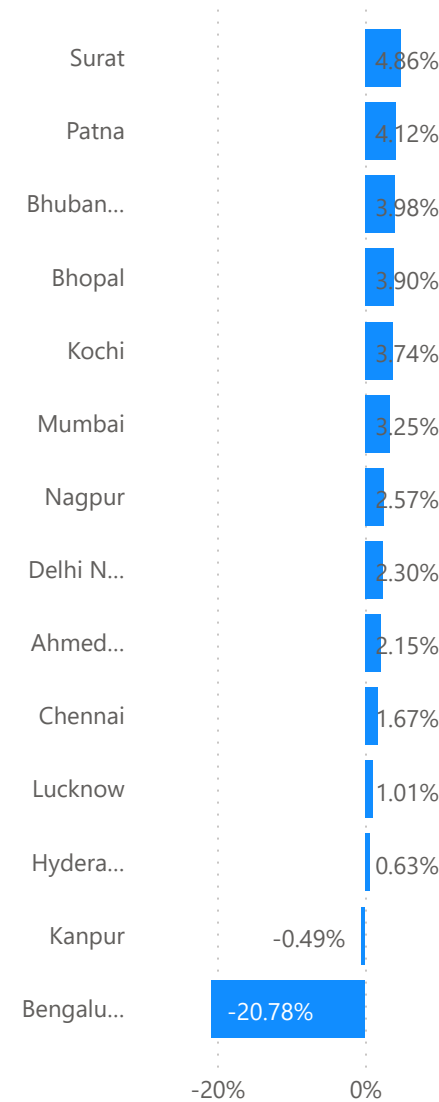
Revenue Contribution % by Market



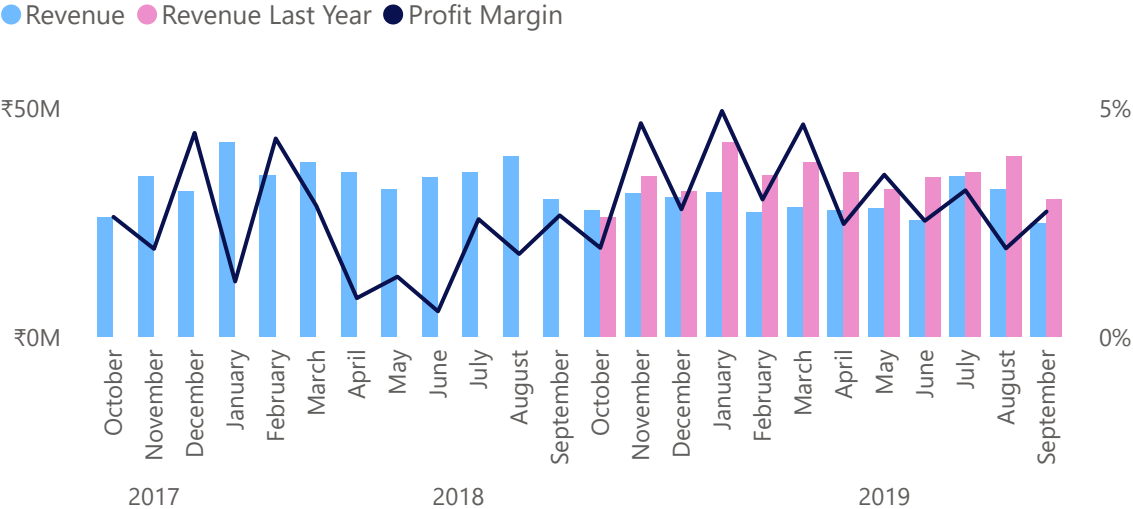
Profit Margin Contribution % by Market



Profit % by Market



Revenue Trend



customer_name	Revenue	Revenue Contribution %	Profit Margin Contribution %	Profit Margin
Electricalsara Stores	₹41,33,33,588	41.97%	37.75%	2.25%
Electricalslytical	₹4,96,44,189	5.04%	6.85%	3.40%
Excel Stores	₹4,91,15,620	4.99%	2.76%	1.38%
Premium Stores	₹4,49,68,489	4.57%	4.27%	2.34%
Nixon	₹4,38,93,083	4.46%	7.24%	4.07%
Info Stores	₹3,51,00,033	3.56%	1.28%	0.90%
Control	₹3,17,71,997	3.23%	3.35%	2.60%
Surge Stores	₹2,86,48,916	2.91%	2.66%	2.29%
Acclaimed Stores	₹2,11,96,727	2.15%	1.30%	1.51%
Forward Stores	₹2,10,26,079	2.13%	2.27%	2.67%
Total	₹98,48,75,286	100.00%	100.00%	2.50%