

# SALES DASHBOARD

286K

Sum of Profit

2.30M

Sum of Sales

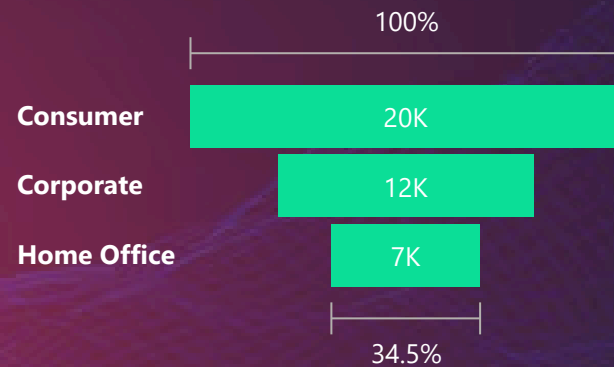
1.56K

Sum of Discount

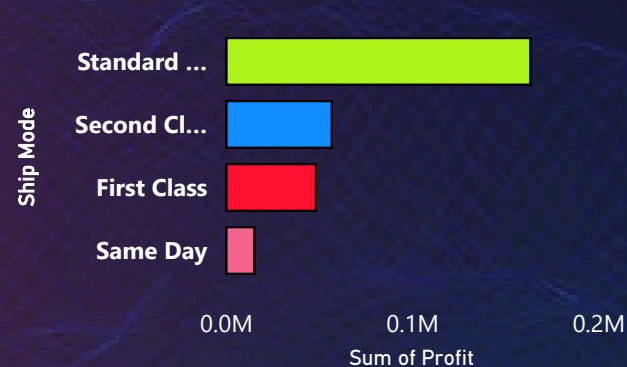
38K

Sum of Quantity

Sum of Quantity by Segment




Sum of Profit by Ship Mode



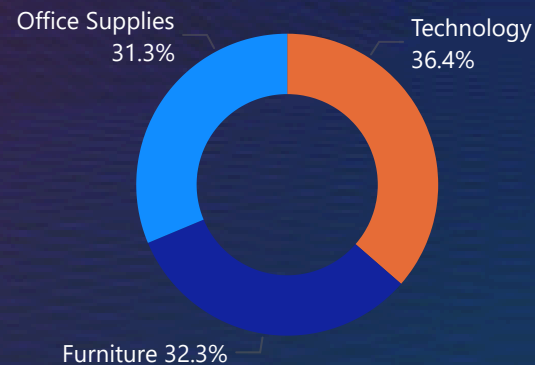
Sum of Profit and Sum of Discount by Product Name



Sum of Quantity by Category and Sub-Category



Sum of Sales by Category



Sum of Profit by Price Analysis

