

Cucumber Report

12 Apr, 2023 2:40:38 PM

Start : Apr 12, 2:34:49.591 PM

End : Apr 12, 2:40:36.761 PM

Duration : 5 m 47.170 s

Features

Scenarios

Steps

PASSED - 3

FAILED - 0

SKIPPED - 0

PASSED - 8

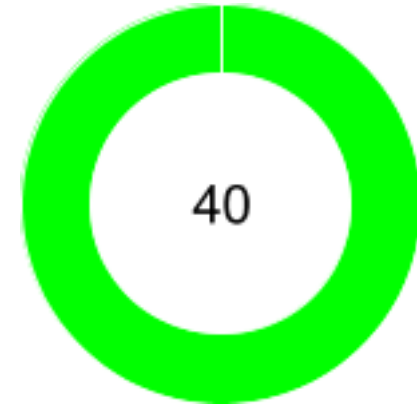
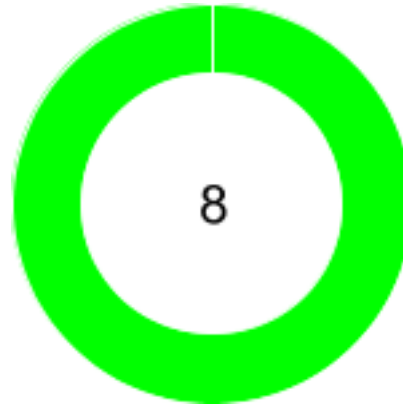
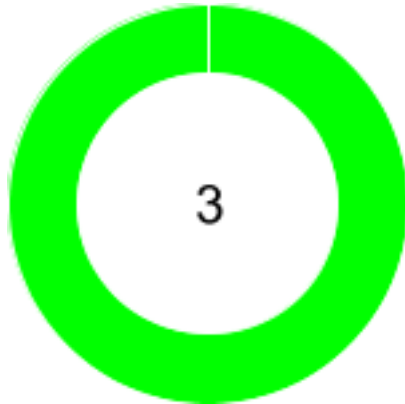
FAILED - 0

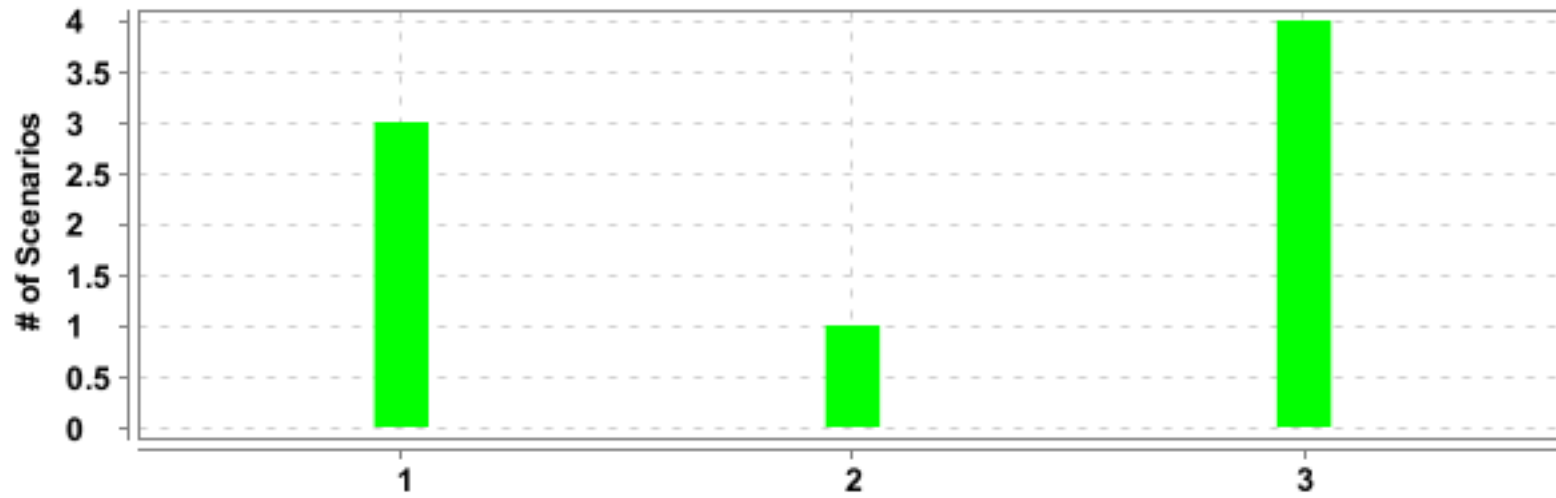
SKIPPED - 0

PASSED - 40

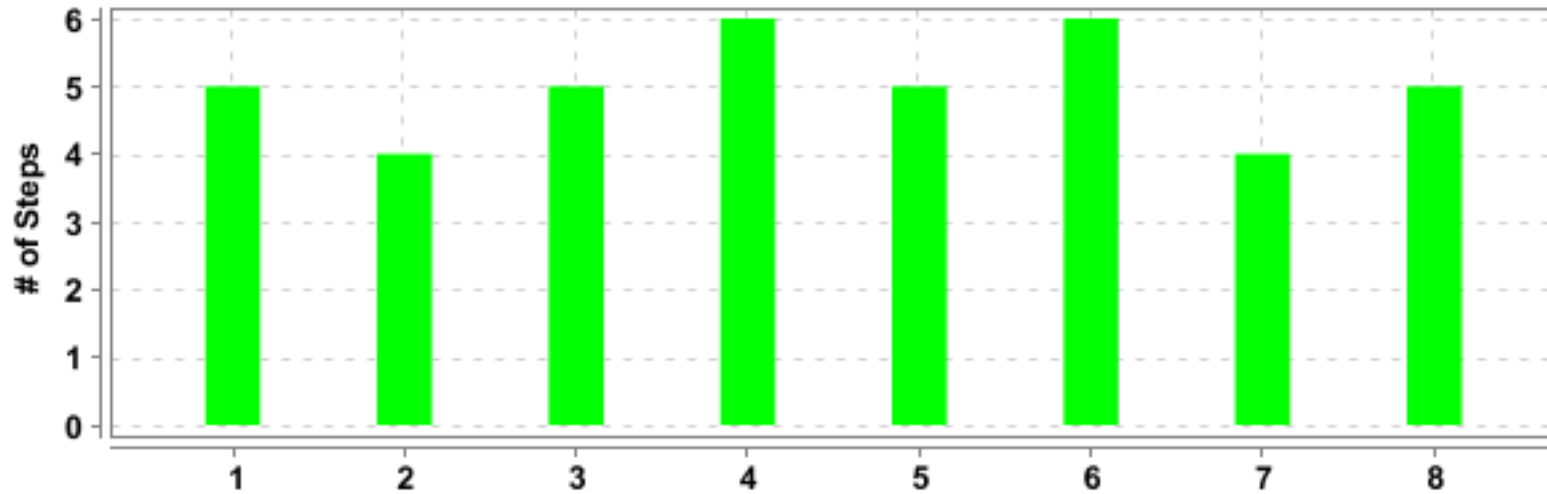
FAILED - 0

SKIPPED - 0







#	Feature Name	T	P	F	S	Duration
1	<u>This feature is about TruTime</u>	3	3	0	0	2 m 31.800 s
2	<u>This feature is about applying leave</u>	1	1	0	0	46.752 s
3	<u>This feature is about Cognizant LEARN</u>	4	4	0	0	2 m 28.578 s

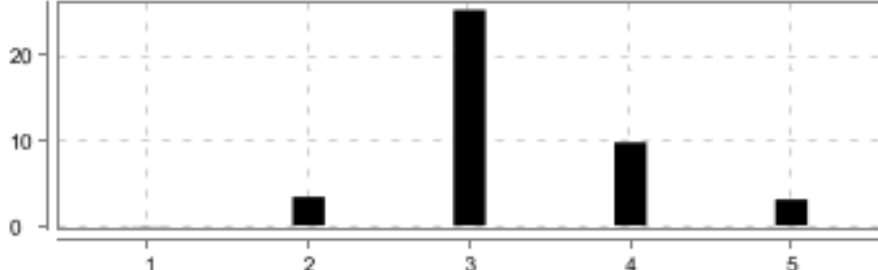



#	Feature Name	Scenario Name	T	P	F	S	Duration
1	<u>This feature is about TruTime</u>	<u>This scenario is to fill TruTime</u>	5	5	0	0	1 m 28.379 s
2	<u>This feature is about TruTime</u>	<u>This scenario is to recall TruTime</u>	4	4	0	0	31.486 s
3	<u>This feature is about TruTime</u>	<u>This scenario is to fill multiple date trutime</u>	5	5	0	0	31.905 s
4	<u>This feature is about applying leave</u>	<u>this scenario is to apply leave</u>	6	6	0	0	46.752 s
5	<u>This feature is about Cognizant LEARN</u>	<u>This scenario is to get details about courses in citywise</u>	5	5	0	0	38.090 s
6	<u>This feature is about Cognizant LEARN</u>	<u>This scenario is about search bar in cognizant learn</u>	6	6	0	0	43.649 s
7	<u>This feature is about Cognizant LEARN</u>	<u>This scenario is to explore cognizant learn</u>	4	4	0	0	32.561 s
8	<u>This feature is about Cognizant LEARN</u>	<u>This scenario is to get profile</u>	5	5	0	0	34.221 s

(F)- This feature is about TruTime

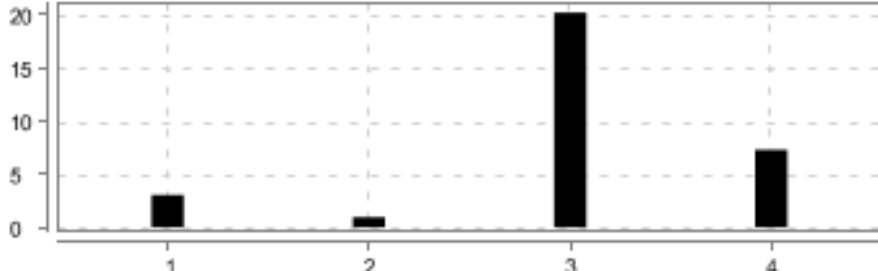

PASSED	DURATION - 2 m 31.800 s	Scenarios		Steps	
/ 2:34:49.591 PM // 2:37:21.391 PM /		Total - 3		Total - 14	
		Pass - 3		Pass - 14	
		Fail - 0		Fail - 0	
		Skip - 0		Skip - 0	

(S)- This scenario is to fill TruTime

PASSED	DURATION - 1 m 28.379 s		Steps	
/ 2:34:49.593 PM // 2:36:17.972 PM /			Total - 5	
This feature is about TruTime			Pass - 5	
@fill_single_trutime_scenario @TruTime			Fail - 0	
			Skip - 0	



#	Step / Hook Details	Status	Duration
1	Given user can navigate to onecognizant.com in browser	PASSED	0.052 s
2	When user need to search for TruTime and select it	PASSED	3.359 s
3	And user need to select particular date	PASSED	25.187 s
4	And user need to fill all topup details	PASSED	9.715 s
5	Then user should able to submit it now	PASSED	3.057 s

(S)- This scenario is to recall TruTime

PASSED	DURATION - 31.486 s		Steps	
/ 2:36:17.990 PM // 2:36:49.476 PM /			Total - 4	
This feature is about TruTime			Pass - 4	
@TruTime @recalling_filled_trutime_scenario			Fail - 0	
			Skip - 0	



#	Step / Hook Details	Status	Duration
1	Given user is navigating back to main page	PASSED	3.034 s
2	When user is searching for TruTime and selecting	PASSED	0.950 s
3	And user need to select date which is already filled	PASSED	20.194 s
4	Then user can select recall option and submit it	PASSED	7.302 s

(S)- This scenario is to fill multiple date trutime

PASSED		DURATION - 31.905 s			Steps Total - 5 Pass - 5 Fail - 0 Skip - 0		
/ 2:36:49.486 PM // 2:37:21.391 PM /							
This feature is about TruTime							
@TruTime @fill_multipliedate_trutime_scenario							

#	Step / Hook Details	Status	Duration
1	Given user is again navigating back to main page	PASSED	3.041 s
2	When user again searching for TruTime and selecting it	PASSED	1.031 s
3	And user need to select multiple date topup	PASSED	25.527 s
4	And user need to fill all topup details again	PASSED	2.216 s
5	Then user can able to submit/cancel it now	PASSED	0.085 s

(F)- This feature is about applying leave



PASSED	DURATION - 46.752 s	Scenarios		Steps	
/ 2:37:21.408 PM // 2:38:08.160 PM /		Total - 1		Total - 6	
		Pass - 1	1	Pass - 6	6
		Fail - 0		Fail - 0	
		Skip - 0		Skip - 0	

(S)- this scenario is to apply leave

<div>PASSED</div> <div>DURATION - 46.752 s</div>	<div><table border="1"><thead><tr><th>Step</th><th>Duration (s)</th></tr></thead><tbody><tr><td>1</td><td>3</td></tr><tr><td>2</td><td>26</td></tr><tr><td>3</td><td>0.1</td></tr><tr><td>4</td><td>8.6</td></tr><tr><td>5</td><td>6.3</td></tr><tr><td>6</td><td>0.1</td></tr></tbody></table></div>	Step	Duration (s)	1	3	2	26	3	0.1	4	8.6	5	6.3	6	0.1	<div>Steps</div> <div>Total - 6</div> <div>Pass - 6</div> <div>Fail - 0</div> <div>Skip - 0</div> <div></div>
Step		Duration (s)														
1		3														
2		26														
3	0.1															
4	8.6															
5	6.3															
6	0.1															
<div>/ 2:37:21.408 PM // 2:38:08.160 PM /</div>																
<div>This feature is about applying leave</div>																
<div>@ApplyLeave</div>																

#	Step / Hook Details	Status	Duration
1	Given User again refreshing the browser to go main page	PASSED	3.032 s
2	When User is navigating to TruTime and selecting it	PASSED	26.127 s
3	And User is clicking Apply Leave Option and new window is opening	PASSED	0.147 s
4	And after switching to new window user is selecting date to apply leave	PASSED	8.628 s
5	And user is selecting type of leave and adding comments	PASSED	6.258 s
6	Then user can now able to save submit the leave request	PASSED	0.066 s
	AFTER - CommonStepDef.CommonStepDefinition.SCREENSHOT TAKEN(io.cucumber.java.Scenario)	PASSED	2.488 s
	final popup box displayed		

(F)- This feature is about Cognizant LEARN

PASSED	<i>DURATION - 2 m 28.578 s</i>	Scenarios Total - 4 Pass - 4 Fail - 0 Skip - 0		Steps Total - 20 Pass - 20 Fail - 0 Skip - 0	
/ 2:38:08.183 PM // 2:40:36.761 PM /					

(S)- This scenario is to get details about courses in citywise


PASSED	DURATION - 38.090 s		Steps Total - 5 Pass - 5 Fail - 0 Skip - 0	
/ 2:38:08.183 PM // 2:38:46.273 PM /				
This feature is about Cognizant LEARN				
@citywise_courses_scenario @cognizantLearn				

#	Step / Hook Details	Status	Duration
1	Given user can navigate back home page..	PASSED	1.353 s
2	When user can search for Cognizant LEARN and select it	PASSED	21.193 s
3	And user can select Self dropdown and select location calender	PASSED	3.479 s
4	And user can now select required cities	PASSED	8.239 s
5	Then user can now navigate to newlyopened window and capture the required informations.	PASSED	0.560 s
	AFTER - CommonStepDef.CommonStepDefinition.SCREENSHOTTAKEN(io.cucumber.java.Scenario)	PASSED	3.259 s
	CAPTURED SNAPSHOTS		

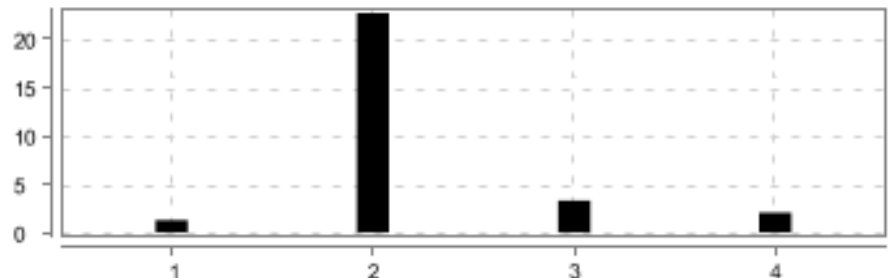

(S)- This scenario is about search bar in cognizant learn

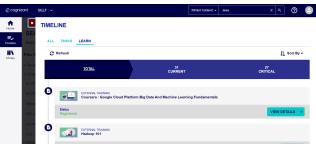
PASSED	DURATION - 43.649 s		Steps Total - 6 Pass - 6 Fail - 0 Skip - 0	
/ 2:38:46.290 PM // 2:39:29.939 PM /				
This feature is about Cognizant LEARN				
@cognizantLearn @search_bar_scenario				

#	Step / Hook Details	Status	Duration
1	Given user can again navigating again to home.....	PASSED	2.120 s

#	Step / Hook Details	Status	Duration
2	When user again searching Cognizant LEARN and again select it	PASSED	21.276 s
3	And user can now select dropdown and select required options	PASSED	1.261 s
4	And user can select search_bar and type required details	PASSED	0.444 s
5	And user can now select required courses/video	PASSED	15.291 s
6	Then user can now see the course_details and capture if need	PASSED	0.081 s
	AFTER - CommonStepDef.CommonStepDefinition.SCREENSHOTTAKEN(io.cucumber.java.Scenario)	PASSED	3.166 s
	CAPTURED SNAPSHOTS		
			

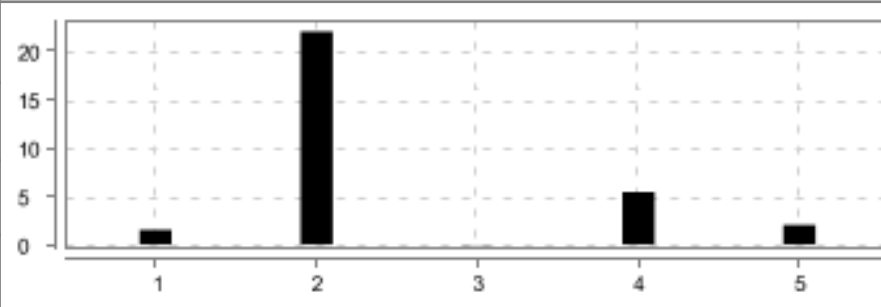
(S)- This scenario is to explore cognizant learn

PASSED		DURATION - 32.561 s			<div>Steps</div> <div>Total - 4</div> <div>Pass - 4</div> <div>Fail - 0</div> <div>Skip - 0</div>			
/ 2:39:29.962 PM // 2:40:02.523 PM /								
This feature is about Cognizant LEARN								
@cognizantLearn @timeline/library_options_scenario								

#	Step / Hook Details	Status	Duration
1	Given user is navigating to onecognizant.com in browser	PASSED	1.297 s
2	When user need to search for Cognizant LEARN and select it	PASSED	22.704 s
3	And user can select timeline/library options now	PASSED	3.308 s
4	Then user can now see all the required details	PASSED	2.051 s
	AFTER - CommonStepDef.CommonStepDefinition.SCREENSHOTTAKEN(io.cucumber.java.Scenario)	PASSED	3.196 s
	CAPTURED SNAPSHOTS		
			

(S)- This scenario is to get profile

PASSED	DURATION - 34.221 s
/ 2:40:02.540 PM // 2:40:36.761 PM /	
This feature is about Cognizant LEARN	
@cognizantLearn @capturing_profile_scenario	



Steps
Total - 5
Pass - 5
Fail - 0
Skip - 0



#	Step / Hook Details	Status	Duration
1	Given user can navigating again to home page....	PASSED	1.519 s
2	When user can search for Cognizant LEARN	PASSED	22.016 s
3	And user can click profile picture	PASSED	0.030 s
4	And user can click profile details option	PASSED	5.438 s
5	Then user can now view/capture profile detatils	PASSED	2.037 s
	AFTER - CommonStepDef.CommonStepDefinition.SCREENSHOTTAKEN(io.cucumber.java.Scenario)	PASSED	3.167 s
	CAPTURED SNAPSHOTS		

(Step) AFTER - CommonStepDef.
CommonStepDefinition.
SCREENSHOTTAKEN(io.cucumber.java.
Scenario)

(S) this scenario is to apply leave

(F) This feature is about applying leave

Apply / Schedule Leave

Mohamed Arshad K
Programmer Analyst Trainee

Partial Days: None

Duration: 13.00 Days

Calculate Duration

Comments

Document Upload

Add Attachment

Submit Save for Later

Go To: [View Absence Request History](#), [View Absence Balances](#), [View LMS Leave History](#), [Update Phone Number](#)

You have already Saved a leave record.
Please navigate to Self Service > Manage absence > Absence history, click on EDIT button and change required details and click on Submit

OK

Requester Comments: so I will not login for at least 3 days

(Step) AFTER - CommonStepDef.
CommonStepDefinition.
SCREENSHOTTAKEN(io.cucumber.java.
Scenario)

(S) This scenario is to get details about
courses in citywise

(F) This feature is about Cognizant
LEARN

Future Scheduled Classes - Chennai

#	Course Name	Course Code	Category	Class Name	Start Date	End Date	Time Zone	Location Name	Facility Name	City	Available Capacity	Action
1	Technical Webinar [101-BASICS]	CTHTI078032	Technical	Technical Webinar [101-BASICS]	4/19/23 12:00 PM	4/19/23 1:00 PM	IST	WebEx India	VIRTUAL	India	474	Register
2	CSPM Expert Connect Sesion - [201-Intermediate]	CFCPM287965		CSPM Expert Connect Sesion - [201-Intermediate]	4/19/23 6:00 PM	4/19/23 7:30 PM	IST	WebEx Global	VIRTUAL	Global	800	Register
3	EE Products Training - VILT session [101-BASICS]	CTHCC299435		EE Products Training - VILT session [101-BASICS]	4/24/23 7:30 PM	4/26/23 9:00 PM	IST	WebEx India	VIRTUAL	India	26	Register
4	Basic Presentation Skills [101-BASICS]	GBHEC104050	Leadership and Professional Development	Basic Presentation Skills [101-BASICS]	4/25/23 2:00 PM	4/26/23 4:00 PM	IST	WebEx India	VIRTUAL	India	29	Register
5	Technical Webinar [101-BASICS]	CTHTI078032	Technical	Technical Webinar [101-BASICS]	4/26/23 12:00 PM	4/26/23 1:00 PM	IST	WebEx India	VIRTUAL	India	498	Register
6	Assertive Communication Skills [201-INTERMEDIATE]	CILCM099		Assertive Communication Skills [201-INTERMEDIATE]	4/27/23 10:00 AM	4/28/23 12:00 PM	IST	WebEx India	VIRTUAL	India	25	Register
7	Conflict Resolution - Simulation [201-INTERMEDIATE]	CLPPL308529		Conflict Resolution - Simulation - India/APAC	4/27/23 3:00 PM	4/27/23 4:30 PM	IST	WebEx Global	VIRTUAL	Global	130	Register
8	Technical Webinar [101-BASICS]	CTHTI078032	Technical	Technical Webinar [101-BASICS]	5/5/23 12:00 PM	5/5/23 1:00 PM	IST	WebEx India	VIRTUAL	India	449	Register
9	Technical Webinar [101-BASICS]	CTHTI078032	Technical	Technical Webinar [101-BASICS]	5/10/23 12:00 PM	5/10/23 1:00 PM	IST	WebEx India	VIRTUAL	India	499	Register
10	Conflict Resolution - Simulation [201-INTERMEDIATE]	CLPPL308529		Conflict Resolution - Simulation - India/APAC	5/24/23 6:00 PM	5/24/23 7:30 PM	IST	WebEx Global	VIRTUAL	Global	130	Register

(Step) AFTER - CommonStepDef.
CommonStepDefinition.
SCREENSHOTTAKEN(io.cucumber.java.
Scenario)

(S) This scenario is about search bar in
cognizant learn

(F) This feature is about Cognizant
LEARN

Future Scheduled Classes - Chennai

#	Course Name	Course Code	Category	Class Name	Start Date	End Date	Time Zone	Location Name	Facility Name	City	Available Capacity	Action
1	Technical Webinar [101-BASICS]	CTHTI078032	Technical	Technical Webinar [101-BASICS]	4/19/23 12:00 PM	4/19/23 1:00 PM	IST	WebEx India	VIRTUAL	India	474	Register
2	CSPM Expert Connect Session - [201-Intermediate]	CFCPM287965		CSPM Expert Connect Session - [201-Intermediate]	4/19/23 6:00 PM	4/19/23 7:30 PM	IST	WebEx Global	VIRTUAL	Global	800	Register
3	EE Products Training - VILT session [101-BASICS]	CTHCC299435		EE Products Training - VILT session [101-BASICS]	4/24/23 7:30 PM	4/26/23 9:00 PM	IST	WebEx India	VIRTUAL	India	26	Register
4	Basic Presentation Skills [101-BASICS]	CBHEC104050	Leadership and Professional Development	Basic Presentation Skills [101-BASICS]	4/25/23 2:00 PM	4/26/23 4:00 PM	IST	WebEx India	VIRTUAL	India	29	Register
5	Technical Webinar [101-BASICS]	CTHTI078032	Technical	Technical Webinar [101-BASICS]	4/26/23 12:00 PM	4/26/23 1:00 PM	IST	WebEx India	VIRTUAL	India	498	Register
6	Assertive Communication Skills [201-INTERMEDIATE]	CILCM099		Assertive Communication Skills [201-INTERMEDIATE]	4/27/23 10:00 AM	4/28/23 12:00 PM	IST	WebEx India	VIRTUAL	India	25	Register
7	Conflict Resolution - Simulation [201-INTERMEDIATE]	CLPPL308529		Conflict Resolution - Simulation - India/APAC	4/27/23 3:00 PM	4/27/23 4:30 PM	IST	WebEx Global	VIRTUAL	Global	130	Register
8	Technical Webinar [101-BASICS]	CTHTI078032	Technical	Technical Webinar [101-BASICS]	5/5/23 12:00 PM	5/5/23 1:00 PM	IST	WebEx India	VIRTUAL	India	449	Register
9	Technical Webinar [101-BASICS]	CTHTI078032	Technical	Technical Webinar [101-BASICS]	5/10/23 12:00 PM	5/10/23 1:00 PM	IST	WebEx India	VIRTUAL	India	499	Register
10	Conflict Resolution - Simulation [201-INTERMEDIATE]	CLPPL308529		Conflict Resolution - Simulation - India/APAC	5/24/23 6:00 PM	5/24/23 7:30 PM	IST	WebEx Global	VIRTUAL	Global	130	Register

(Step) AFTER - CommonStepDef.
CommonStepDefinition.
SCREENSHOTTAKEN(io.cucumber.java.
Scenario)

(S) This scenario is to explore cognizant
learn

(F) This feature is about Cognizant
LEARN

The screenshot displays the Cognizant LEARN platform interface. The top navigation bar includes the Cognizant logo, a user profile dropdown, and search filters for 'KPoint Content' and 'Java'. The main section is titled 'TIMELINE' and features a sidebar with navigation options: Home, Timeline (selected), and Library. The timeline shows a list of external training courses. The first course is 'Coursera : Google Cloud Platform Big Data And Machine Learning Fundamentals', which is 'Registered'. The second course is 'Hadoop 101', also 'Registered'. A summary bar at the top of the timeline indicates a total of 31 current courses and 27 critical courses.

Course Name	Status	Action
EXTERNAL TRAINING Coursera : Google Cloud Platform Big Data And Machine Learning Fundamentals	Registered	VIEW DETAILS
EXTERNAL TRAINING Hadoop 101	Registered	

(Step) AFTER - CommonStepDef.
CommonStepDefinition.
SCREENSHOTTAKEN(io.cucumber.java.
Scenario)

(S) This scenario is to get profile

(F) This feature is about Cognizant
LEARN

The screenshot shows the Cognizant Self Service Portal. The top navigation bar includes the Cognizant logo, a 'SELF' dropdown, and tabs for 'KPoint Content' and 'Java'. A sidebar on the left contains icons for Home, Timeline, and Library. The main content area is titled 'PROFILE DETAILS' and has two tabs: 'SUMMARY' (active) and 'PREFERENCES'. Below the tabs, the user's name 'Mohamed Arshad K' is displayed, along with the title 'Trainee' and 'Employee ID: 2143925'. An email address 'Mohamed.ArshadK@cognizant.com' is also shown. An 'Edit Photo' button is visible. The 'Personal Summary' section contains a table with the following data:

Full Name	Job Title
Mohamed Arshad K	Trainee
Phone	Mobile
Email 1	First Name
Mohamed.ArshadK@cognizant.com	Mohamed