



Credit Card Customer Report

Q4

Q3

Q2

Q1

Week_Start_Date

All

55M

Revenue

576...

Income

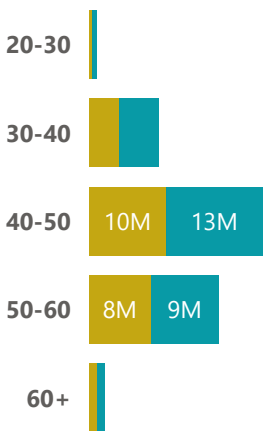
8M

Interest

3.19

CSS

Revenue by Age Group



F

739.07M

M

738.93M

Silver

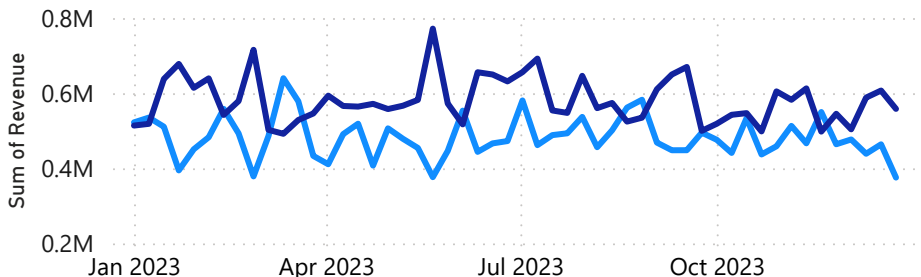
Blue

Gold

Platinum

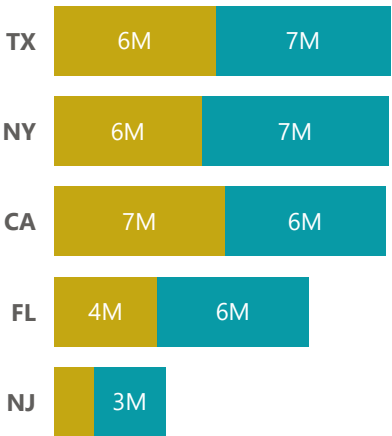
Sum of Revenue by Year, Month, Day and Gender

Gender ● F ● M

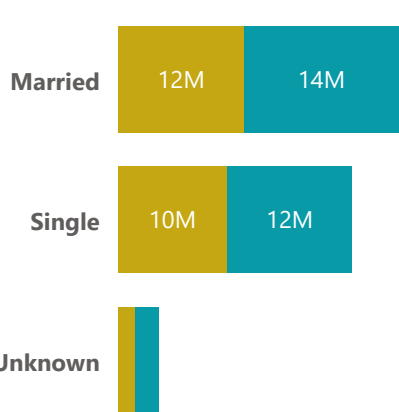


Customer_Job	Sum of Revenue	Sum of Total_Trans_Amt	Sum of Interest_Earned
Businessman	1,73,87,832.31	14285412	25,39,390.31
White-collar	1,01,14,655.93	8221742	14,41,073.93
Govt	81,11,701.37	6507875	11,60,016.37
Selfemployed	82,61,757.81	6395026	11,19,741.81
Blue-collar	69,04,278.57	5488838	9,52,800.57
Retirees	45,35,184.24	3623120	6,30,359.24
Total	5,53,15,410.23	44522013	78,43,382.23

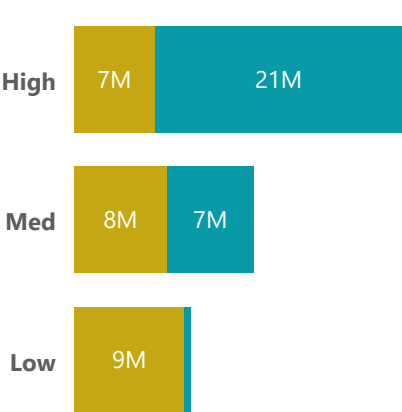
Revenue by Top 5 States



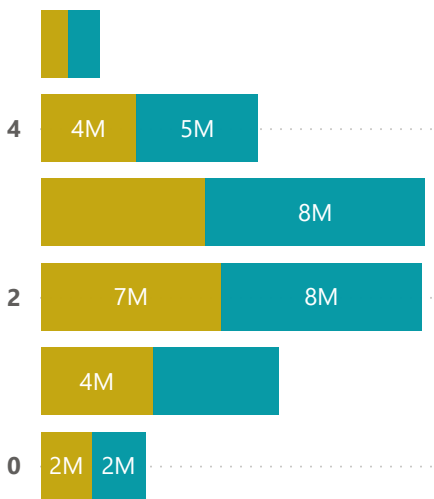
Revenue by Marital Status



Revenue by Income Group



Revenue by Dependent



Revenue by Education

