

12.64M

Sales

818.3K

Returned Orders Sales

1.47M

Profit

11.6%

Gross Profit Margin

24.53%

CAGR

26.58%

Revenue YOY

Category

All

Market

All

Ship Date

03/01/2011

Segment

All

Returned

All

07/01/2015

Summary

Sales and Profit by Year and Quarter



Cart Value and Successful Orders by Year



24K

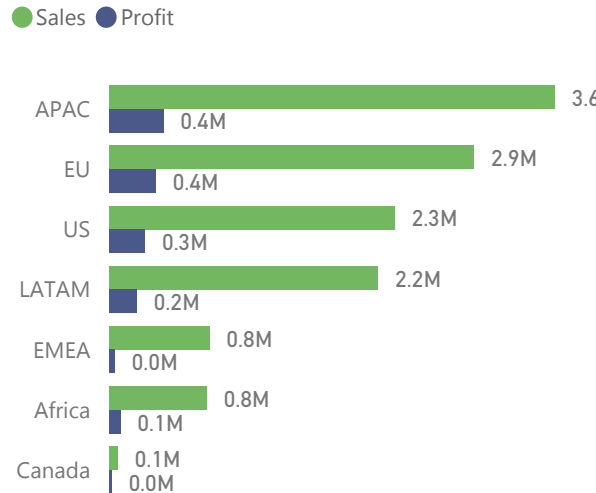
Successful Orders

495.47

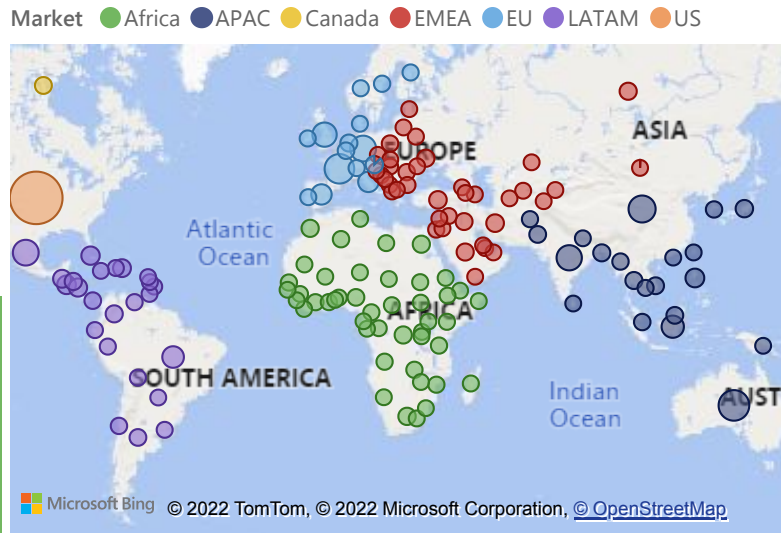
Cart Value

Market

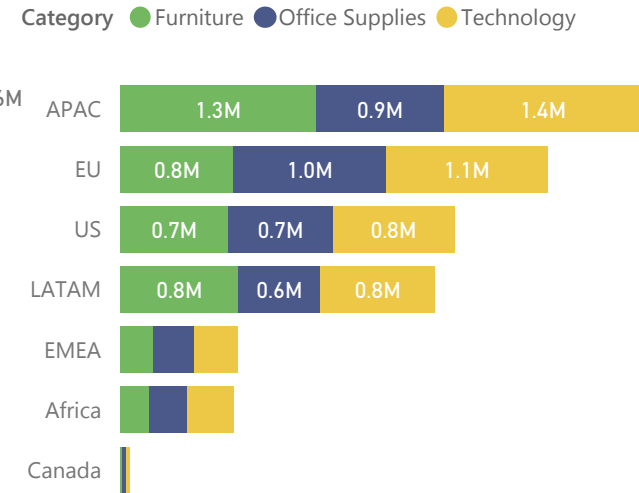
Sales, Profit and Sum of Order No by Market



Sales by Country and Market



Sales and Sum of Order No by Market and Category

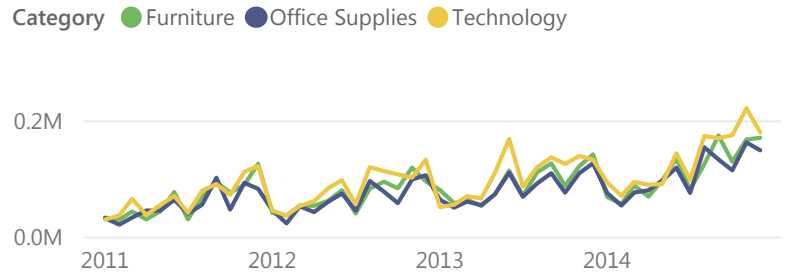


Top 10 Countries by Sales

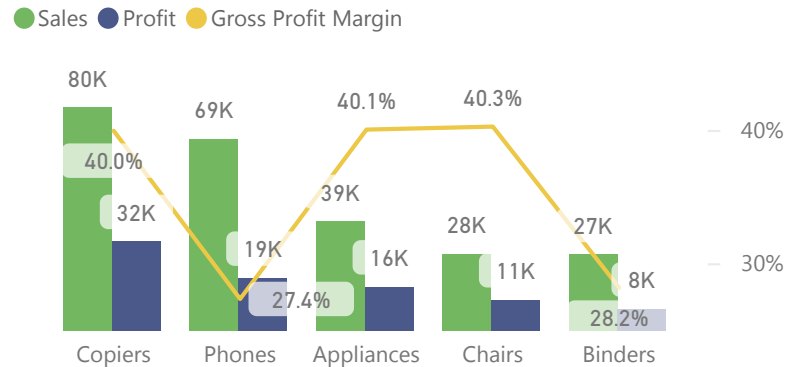
Country	Market	Sales
United States	US	2,296,987.87
United Kingdom	EU	528,576.30
Mexico	LATAM	622,055.61
Indonesia	APAC	404,887.50
India	APAC	589,650.11
Germany	EU	628,840.03
France	EU	858,931.08
China	APAC	700,562.03
Brazil	LATAM	361,106.42
Australia	APAC	925,235.85
Total		7,916,832.79

Product

Sales by Year, Quarter, Month and Category



Sales, Profit, Gross Profit Margin by Sub-Category



Sales, Profit and Gross Profit Margin by Segment

