 Here's a quick look at your Nota table

Saved

Aa Nota Final
📅 Data Fim
Aa Nota2
📅 Data Inicio

Summary

1,500

Total Nota

0

Nota added in the last 30 days

0

Nota added in the last 30 days


1,496


Distinct ID Atividade


How these Nota are distributed


More X-rays


ZOOM IN


 Nota1 field

 Data Fim field


 Nota2 field


 Nota Final field

 Nota4 field

 Data Inicio field

RELATED

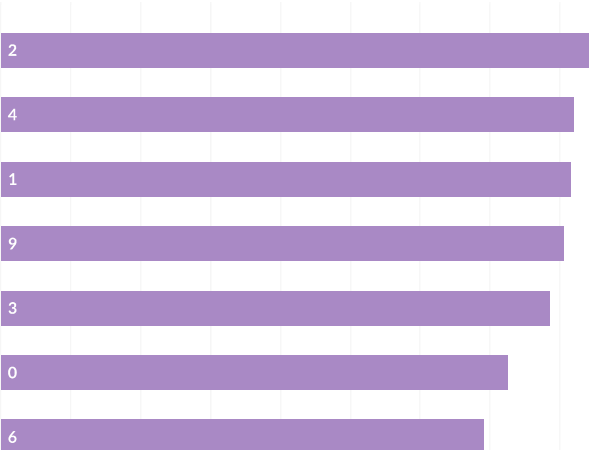
 Usuarios table

 Atividades table

Nota per Nota2




Nota per Nota1




Nota per Nota4



Nota per Nota Final

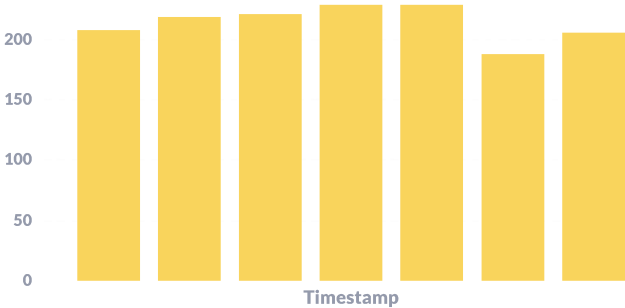


Nota per Nota3

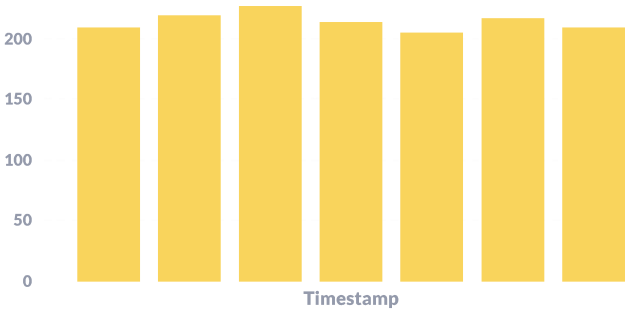


These Nota across time

Timestamp by day of the week



Timestamp by day of the week



Timestamp by month of the year

