

AtliQ Employee Presence Insights

Apr 22

May 22

Jun 22

94.05%

presence %

9.08%

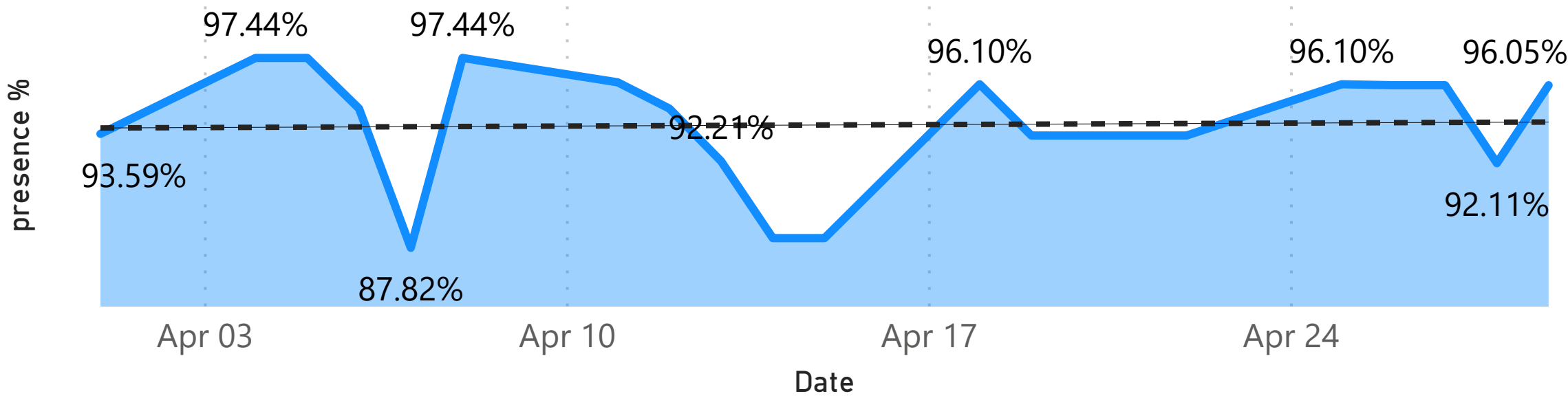
WFH %

0.43%

SL %

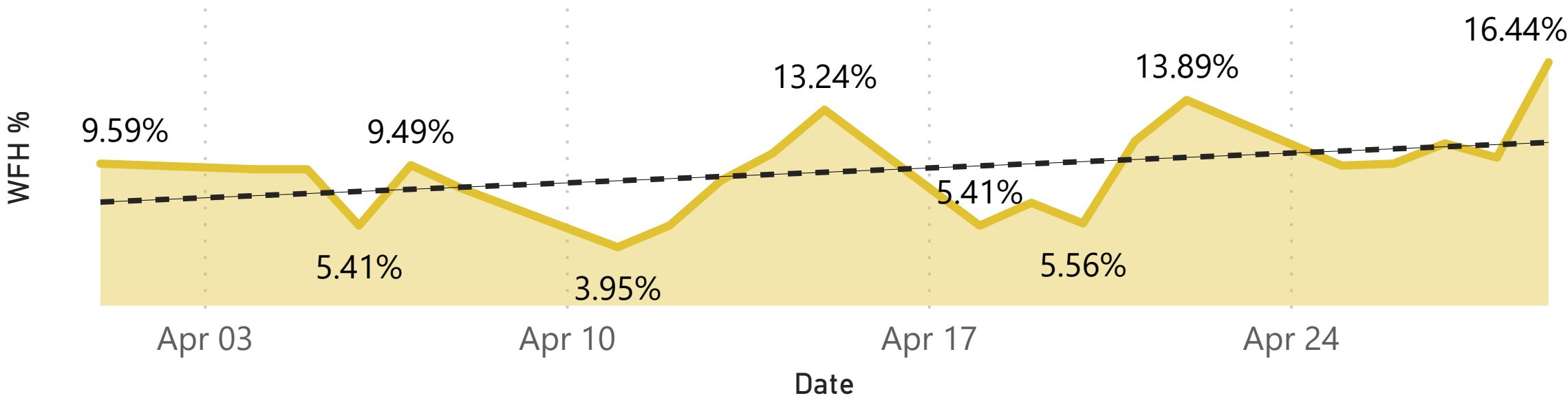
Employee Name	presence %	WFH %	SL %
Mckayla Parker	90.48%	0.00%	9.52%
Ana Little	71.43%	0.00%	4.76%
Ella Roth	90.48%	10.53%	4.76%
Jonah Hamilton	80.95%	11.76%	4.76%
Salvatore Hendrix	90.48%	0.00%	4.76%
Cason David	95.24%	5.00%	2.38%
Macie Callahan	95.24%	10.00%	2.38%
Adriel Pace	100.00%	0.00%	0.00%
Adyson Moyer	100.00%	4.76%	0.00%
Andrew Cummings	95.24%	10.00%	0.00%
Total	94.05%	9.08%	0.43%

presence % by Date



Day of week	presence %
Mon	96.46%
Tue	95.47%
Wed	94.16%
Fri	93.78%
Thu	90.42%
Total	94.05%

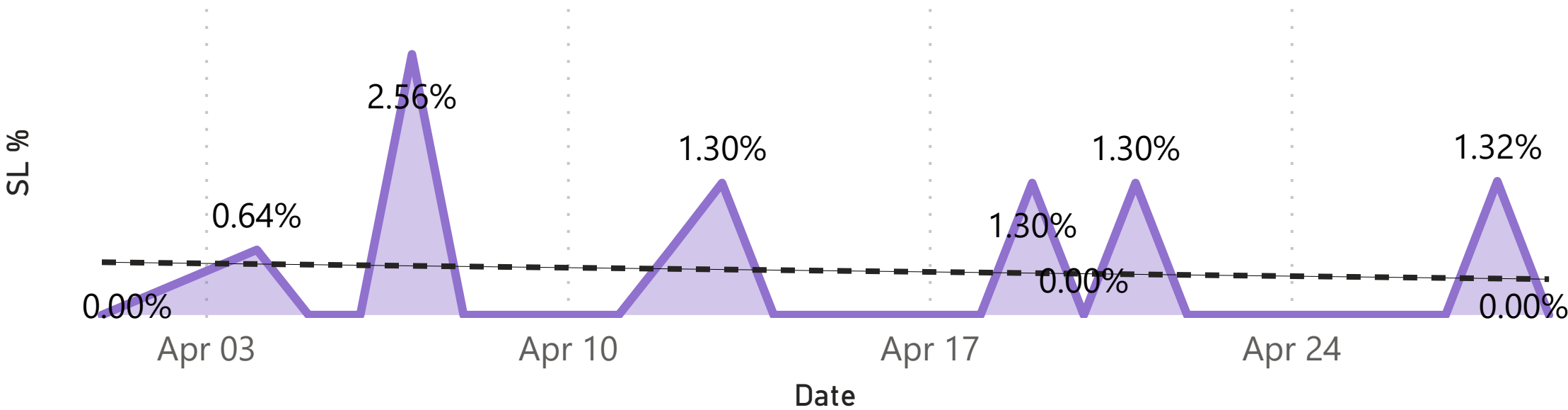
WFH % by Date



Day of week	WFH %
Fri	12.15%
Mon	7.00%
Thu	10.23%
Tue	7.80%
Wed	7.59%
Total	9.08%

Employee Name	Friday, April 01, 2022	Monday, April 04, 2022
Adriel Pace	P	P
Adyson Moyer	P	P
Ana Little	P	P
Andrew Cummings	P	P
April Ayers	P	P
Ayanna Atkins	WFH	P
Bo Cordova	P	P
Total	HML	HPL

SL % by Date



Day of week	SL %
Fri	0.00%
Mon	0.16%
Thu	1.30%
Tue	0.49%
Wed	0.32%
Total	0.43%