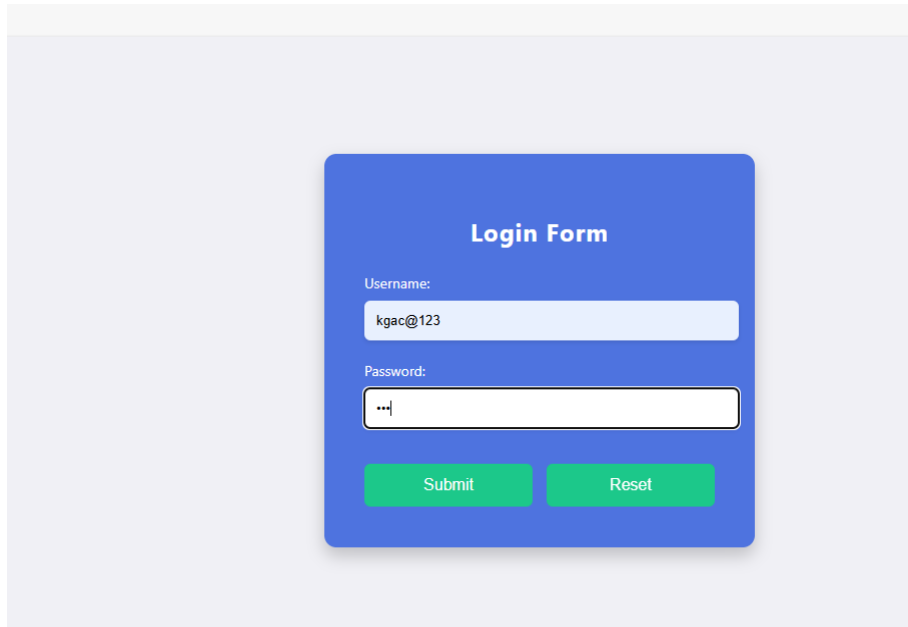


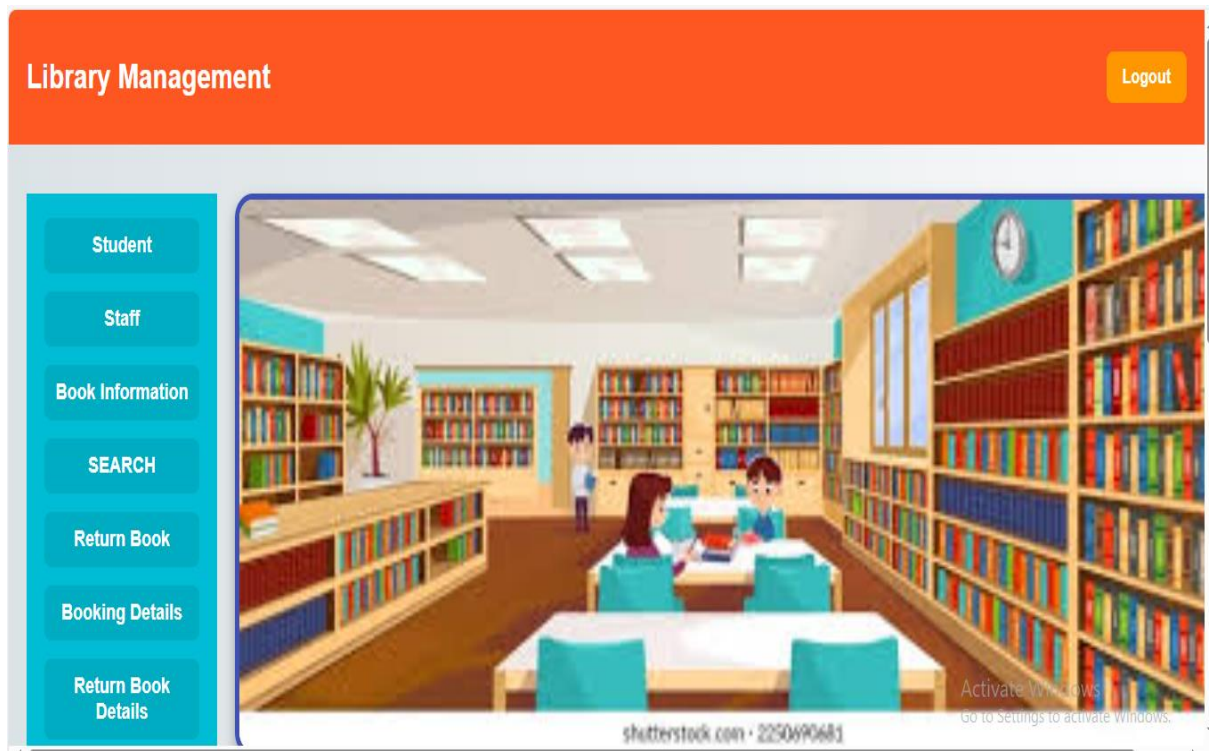
8.SCREENSHOTS

Login.jsp

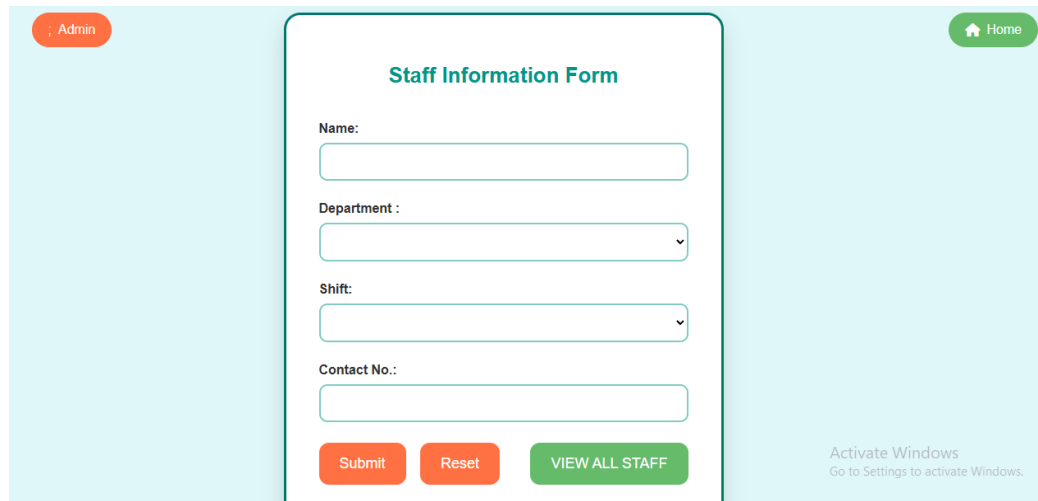


The screenshot shows a web page with a light gray background. In the center, there is a blue rounded rectangle containing a login form. The form has a title "Login Form" in white. Below the title, there are two input fields: "Username:" with the text "kgac@123" and "Password:" with masked characters. At the bottom of the form, there are two green buttons labeled "Submit" and "Reset".

Home.jsp

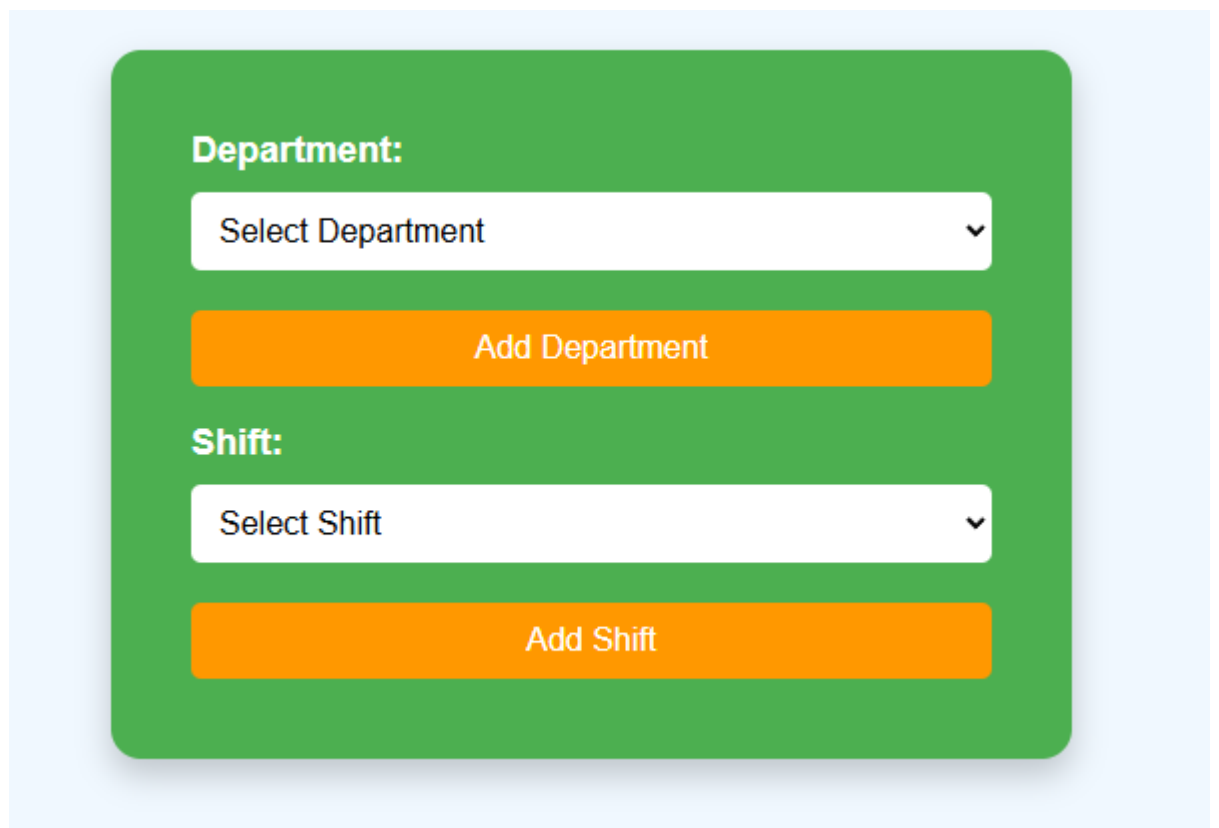


Add Staff



The screenshot shows a web application interface for adding staff. It features a light blue background with a central white form titled "Staff Information Form". The form contains four input fields: "Name:", "Department:", "Shift:", and "Contact No.:". The "Department:" and "Shift:" fields are dropdown menus. Below the form are three buttons: "Submit" (orange), "Reset" (orange), and "VIEW ALL STAFF" (green). In the top left corner, there is an "Admin" button (orange). In the top right corner, there is a "Home" button (green). At the bottom right, there is a message: "Activate Windows Go to Settings to activate Windows."

Update Staff data



The screenshot shows a green rounded rectangle containing two sections for updating staff data. The first section is labeled "Department:" and contains a dropdown menu with the text "Select Department" and a downward arrow. Below the dropdown is an orange button labeled "Add Department". The second section is labeled "Shift:" and contains a dropdown menu with the text "Select Shift" and a downward arrow. Below the dropdown is an orange button labeled "Add Shift".



View All Staff

ALL STAFF DETAILS						
ID	Name	Department	Shift	Mobile Number	Edit	Delete
1	raj	Chemistry	2	1234567890	<button>Update</button>	<button>Delete</button>
2	kaniraj	ComputerScience	1	1122334455	<button>Update</button>	<button>Delete</button>
3	Arulaj	computerscience	1	9999999999	<button>Update</button>	<button>Delete</button>
4	kani	ComputerScience	1	9999999998	<button>Update</button>	<button>Delete</button>
5	rajkani	ComputerScience	2	9999999995	<button>Update</button>	<button>Delete</button>
6	rajkani	English	2	1234576543	<button>Update</button>	<button>Delete</button>
7	kumar	computerscience	2	9999999996	<button>Update</button>	<button>Delete</button>
8	kaniraj	ComputerScience	1	9999999993	<button>Update</button>	<button>Delete</button>



Update Staff

Update Staff Details	
Update ID:	<input type="text" value="1"/>
Select Column:	<div>--Select Column--</div>
NEW UPDATE department:	<div>ComputerScience</div>
<div>Submit</div>	

Delete Staff

ALL STAFF DETAILS						 Add Staff	 Home
ID	Name	Department	Shift	Mobile Number	Edit	Delete	
1	raj	Chemistry	2	1234567890	<button>Update</button>	<button>Delete</button>	
2	kaniraj	ComputerScience	1	1122334455	<button>Update</button>	<button>Delete</button>	
3	Arulaj	computerscience	1	9999999999	<button>Update</button>	<button>Delete</button>	
4	kani	ComputerScience	1	9999999998	<button>Update</button>	<button>Delete</button>	
5	rajkani	ComputerScience	2	9999999995	<button>Update</button>	<button>Delete</button>	
6	rajkani	English	2	1234576543	<button>Update</button>	<button>Delete</button>	
7	kumar	computerscience	2	9999999996	<button>Update</button>	<button>Delete</button>	

Staff Deleted

ALL STAFF DETAILS						 Add Staff	 Home
ID	Name	Department	Shift	Mobile Number	Edit	Delete	
1	raj	Chemistry	2	1234567890	<button>Update</button>	<button>Delete</button>	
2	kaniraj	ComputerScience	1	1122334455	<button>Update</button>	<button>Delete</button>	
3	Arulaj	computerscience	1	9999999999	<button>Update</button>	<button>Delete</button>	
4	kani	ComputerScience	1	9999999998	<button>Update</button>	<button>Delete</button>	
6	rajkani	English	2	1234576543	<button>Update</button>	<button>Delete</button>	
7	kumar	computerscience	2	9999999996	<button>Update</button>	<button>Delete</button>	
8	kaniraj	ComputerScience	1	9999999993	<button>Update</button>	<button>Delete</button>	

Add Student

Admin

Name:

Degree-type:

Department:

Joining Year:

2024

Registration Number:

Contact Number:

Address:

Submit

Reset

ViewStudents

HOME

Activate Windows
Go to Settings to activate Windows

Add Book

Book Information Form

Access No:

Book Name:

Author Name:

Edition:

Publisher:

Date:

dd-mm-yyyy

Number of Books:

Submit

Reset

VIEW ALL BOOKS

HOME

Activate Windows
Go to Settings to activate Windows

Search Book

Search for a Book

Select Column:

accessno

Search accessno:

444

Submit

Search Result

Library Book Details									
ID	Access No	Book Name	Author Name	Edition	Publisher	Date	No. of Books	Available Books	Buy Book
8	444	MangoDb	kaniraj	1st Edition	rajkani	2024-10-09	7	9	Buy a Book

Buy Book

Library Buy Book Details

Access No	Book Name	Author Name	Edition	Publisher
444	MangoDb	kaniraj	1st Edition	rajkani

Book Taker:

Staff Name:

Staff Phone No:

Borrow Date:

Submit

Return Book

Library Return Book Details

Book Taker:

Access No:

Student Name:

Student Reg No:

Student Phone No:

Submit

Book Buyers List

Buy All Books Details								
ID	Accessno	Book-name	Type	Sname	Phoneno	Buydate	Regno	Rdate
1	101	java programming	Staff	kani	1122334466	2024-10-09	0	NoReturn
2	101	java programming	Staff	raj	1234567890	2024-10-09	0	2024-10-20
3	444	MangoDb	Staff	raj	1234567890	2024-10-08	0	2024-10-20
4	101	java programming	Staff	raj	1234567890	2024-10-20	0	NoReturn
5	444	MangoDb	Student	RK	7777777777	2024-10-09	23081066503911003	2024-10-20

Return books List

Return Books DETAILS								
ID	Accessno	Book-name	Type	Sname	Phoneno	Buydate	Regno	Rdate
2	101	java programming	Staff	raj	1234567890	2024-10-09	0	2024-10-20
3	444	MangoDb	Staff	raj	1234567890	2024-10-08	0	2024-10-20
5	444	MangoDb	Student	RK	7777777777	2024-10-09	23081066503911003	2024-10-20