

Data Analytics

Wholesale customers data

Search   

Tables

- Channel
- Region
- Measure Names
- Delcassen
- Detergents Paper
- Fresh
- Frozen
- Grocery
- Milk
- zero
- Wholesale customers data
- Measure Values

Pages

Columns

Rows

Filters

Marks

Automatic

- Color
- Size
- Text
- Detail
- Tooltip

SUM(Milk)

MILK WISE SUM

MILK
2,550,357

Data Guide

Sheet 1

Viz Details

Viz description

Enter a description that helps users understand this viz

Additional resources

+ Add link

Applied Filters

Data in This Viz

Wholesale customers data

Milk

Data Summary

Detected Outliers

Data Source Sheet 1 Sheet 2 Sheet 3 Sheet 4 sheet 5 Sheet 6 sheet 7 Sheet 8 Sheet 9 Dashboard 1 Story 1

mark 1 row by 1 column SUM(Milk): 2,550,357



Data Analytics

Wholesale customers data

Search

Tables

- Channel
- Region
- Measure Names
- Delcassen
- Detergents Paper
- Fresh
- Frozen
- Grocery
- Milk
- zero
- Wholesale customers data
- Measure Values

Pages

Filters

Marks

Automatic

Color Size Text

Detail Tooltip

SUM(Grocery)

Columns

Rows

GROCERY WISE SUM

Grocery
3,498,562

Data Guide

Sheet 2

Viz Details

Viz description

Enter a description that helps users understand this viz

Additional resources

+ Add link

Applied Filters

Data in This Viz

Wholesale customers data

Grocery

Data Summary

Detected Outliers

Data Analytics

Wholesale customers data

Search

Tables

- Channel
- Region
- Measure Names
- Delcassen
- Detergents Paper
- Fresh
- Frozen
- Grocery
- Milk
- zero
- Wholesale customers data
- Measure Values

Pages

Columns

Rows

Filters

Marks

Automatic

Color Size Text

Detail Tooltip

SUM(Fresh)

FRESH WISE SUM

Fresh
5,280,131

Data Guide

Sheet 3

Viz Details

Viz description

Enter a description that helps users understand this viz

Additional resources

+ Add link

Applied Filters

Data in This Viz

Wholesale customers data

Fresh

Data Summary

Detected Outliers

Data Source | Sheet 1 | Sheet 2 | Sheet 3 | Sheet 4 | sheet 5 | Sheet 6 | sheet 7 | Sheet 8 | Sheet 9 | Dashboard 1 | Story 1

mark 1 row by 1 column SUM(Fresh): 5,280,131



Data

Wholesale customers data

Search

Tables

- Channel
- Region
- Measure Names
- Delicassen
- Detergents Paper
- Fresh
- Frozen
- Grocery
- Milk
- zero
- Wholesale customers data
- Measure Values

Pages

Filters

Marks

All

Multiple

Color Size Label

Detail Tooltip

Measure Names

Multiple fields

SUM(Grocery)

SUM(Detergent...)

Columns

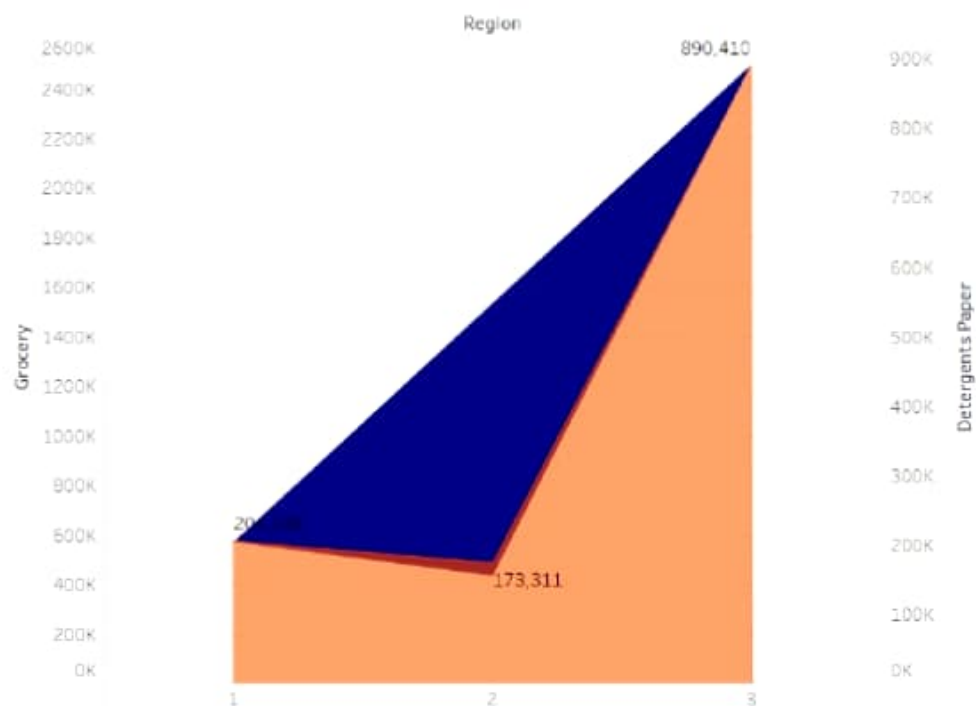
Region

Rows

SUM(Grocery)

SUM(Detergents Pa...)

REGION WISE GROCERY AND DETERGENTS PAPER



Caption

Grocery and Detergents Paper for each Region. Color shows details about Grocery and Detergents Paper. For pane Sum of Detergents Paper. The marks are labeled by Detergents Paper.

Data Guide

Sheet 4

Viz Details

Viz description

Enter a description that helps users understand this viz

Additional resources

+ Add link

Applied Filters

Data in This Viz

Wholesale customers data

- Measure Names
- Region
- Detergents Paper
- Grocery

Data Summary

Detected Outliers

Data Source: Sheet 1, Sheet 2, Sheet 3, Sheet 4, sheet 5, Sheet 6, sheet7, Sheet 8, Sheet 9, Dashboard 1, Story 1

marks: 1 row by 3 columns SUM(Detergents Paper): 1,267,857



Data Analytics

Wholesale customers data

Search

Tables

- # Channel
- # Region
- Measure Names
 - Delicassen
 - Detergents Paper
 - Fresh
 - Frozen
 - Grocery
 - Milk
 - zero
 - Wholesale customers data...
 - Measure Values


Pages

Filters

Marks

All

Multiple

 Color  Size  Label Detail  Tooltip Measure Names Multiple fields

SUM(Grocery)

SUM(Detergent...)

Columns

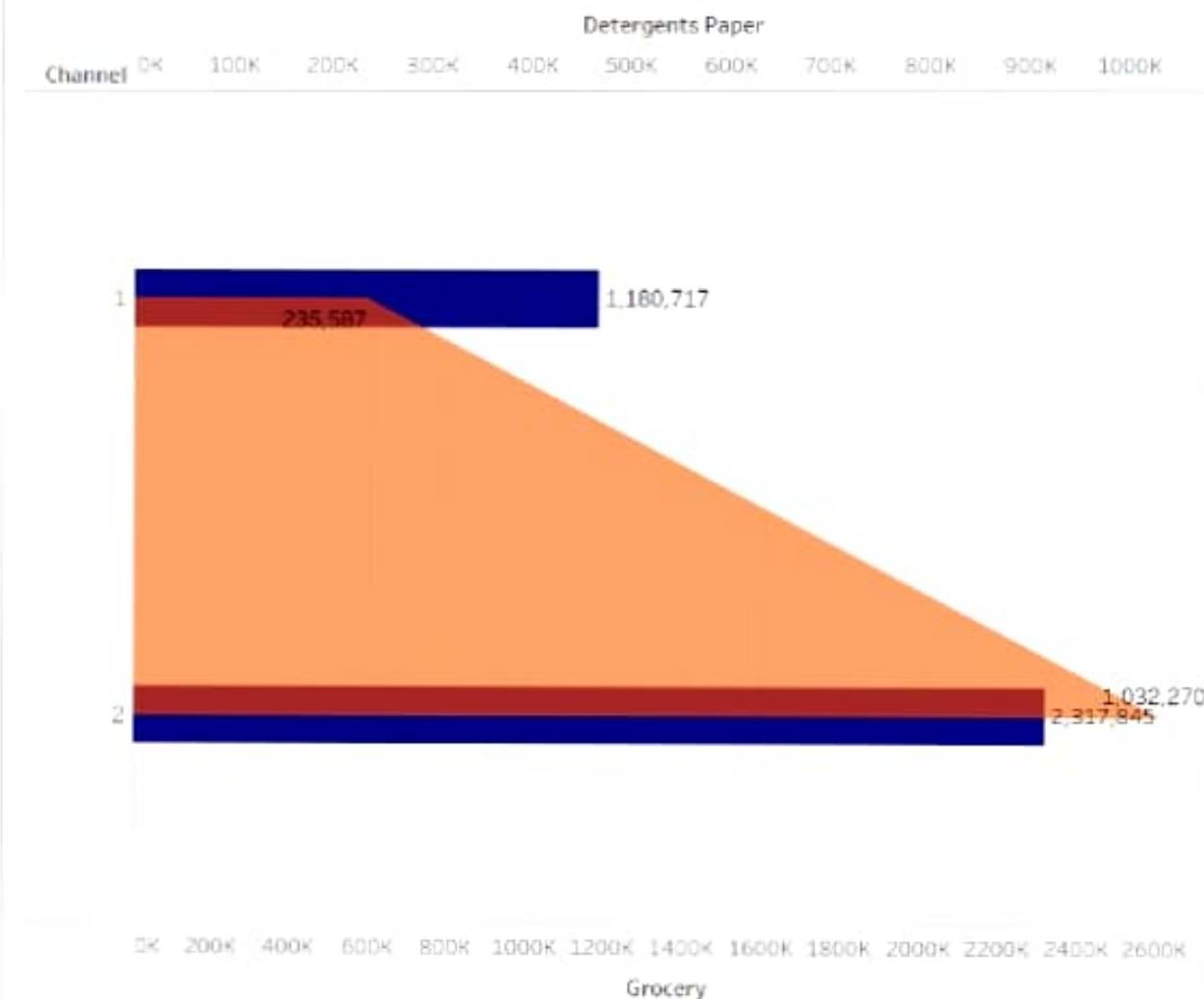
SUM(Grocery)

SUM(Detergents Pa..)

Rows

Channel

GROCERT WISE DETERGENTS PAPER AND CHANNEL



Measure Names

- Detergents Paper
- Grocery

Data Analytics

Wholesale customers data

Search

Tables

- Channel
- Region
- Measure Names
- Delicassen
- Detergents Paper
- Fresh
- Frozen
- Grocery
- Milk
- zero
- Wholesale customers data
- Measure Values

Pages

Filters

Marks

All

Multiple

Color
 Size
 Label

Detail
 Tooltip

Measure Names

SUM(Frozen)

SUM(Delicassen)

Columns

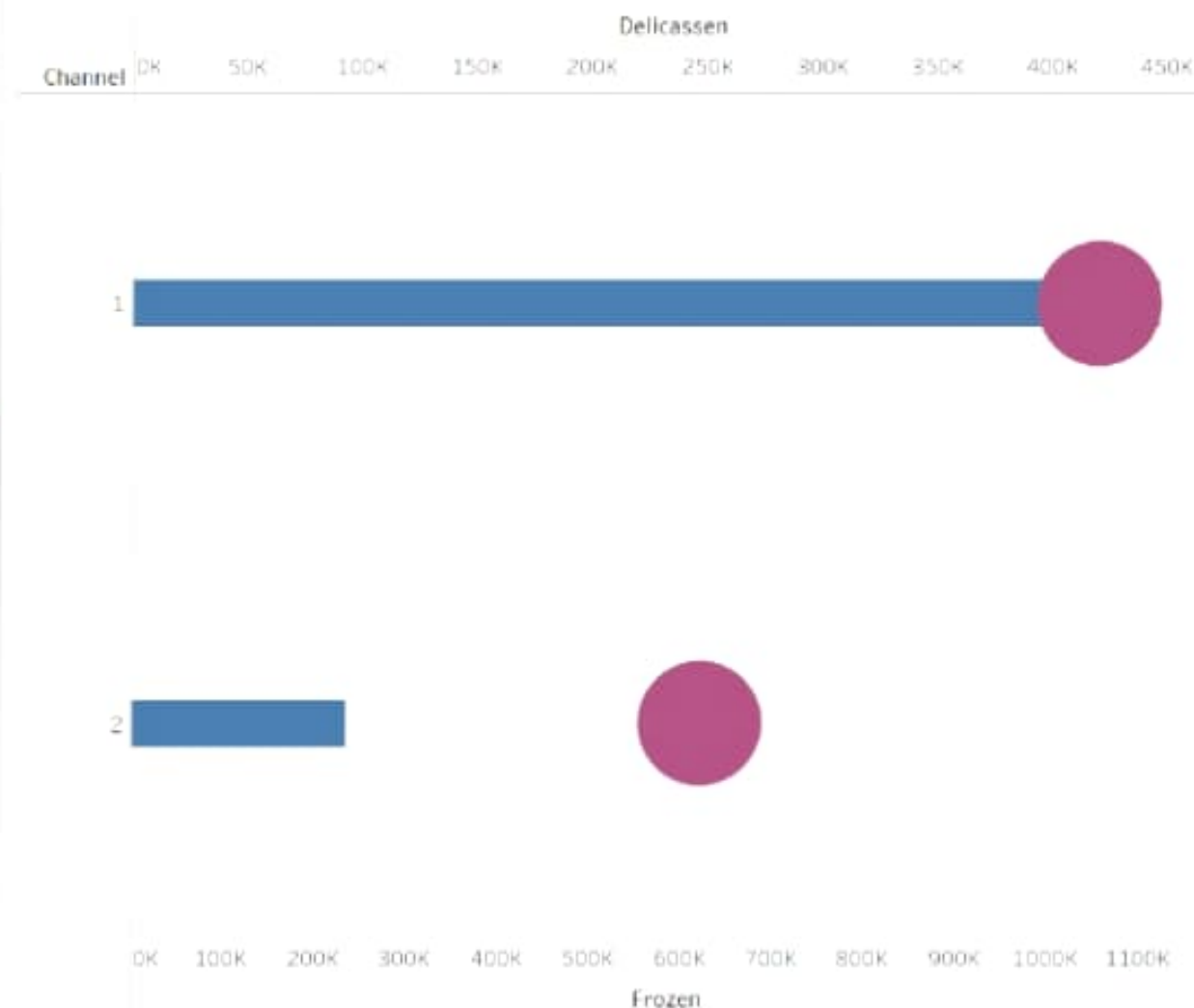
SUM(Frozen)

SUM(Delicassen)

Rows

Channel

FROZEN WISE DELICASSSEN WISE AND CHANNEL



Measure Names

- Delicassen
- Frozen

Data Analytics Pages

Wholesale customers data

Search

Tables

- Channel
- Region
- Measure Names
- Delicassen
- Detergents Paper
- Fresh
- Frozen
- Grocery
- Milk
- zero
- Wholesale customers data
- Measure Values

Filters

Marks

All

Multiple

Color Size Label

Detail Tooltip

Measure Names

Multiple fields

SUM(Detergent...

SUM(zero)

SUM(Delicassen)

Columns

SUM(Detergents Pa...

SUM(zero)

SUM(Delicassen)

Rows

Region

DETERGENTS PAPER WISE ZERO WISE DELICASSEN AND REGION

Regl..



Measure Names

- Delicassen
- Detergents Paper
- zero

Data Guide

Sheet 8

Viz Details

Viz description

Enter a description that helps users understand this viz

Additional resources

+ Add link

Applied Filters

Data in This Viz

Wholesale customers data

Measure Names

Region

Delicassen

Detergents Paper

zero

Data Summary

Detected Outliers

Data Analytics

Wholesale customers data

Search

Tables

Channel

Region

Measure Names

Delicassen

Detergents Paper

Fresh

Frozen

Grocery

Milk

zero

Wholesale customers data

Measure Values

Pages

Filters

Marks

All

Multiple

Color

Size

Label

Detail

Tooltip

Shape

Multiple fields

SUM(Delicassen)

SUM(Delicasse...

Columns

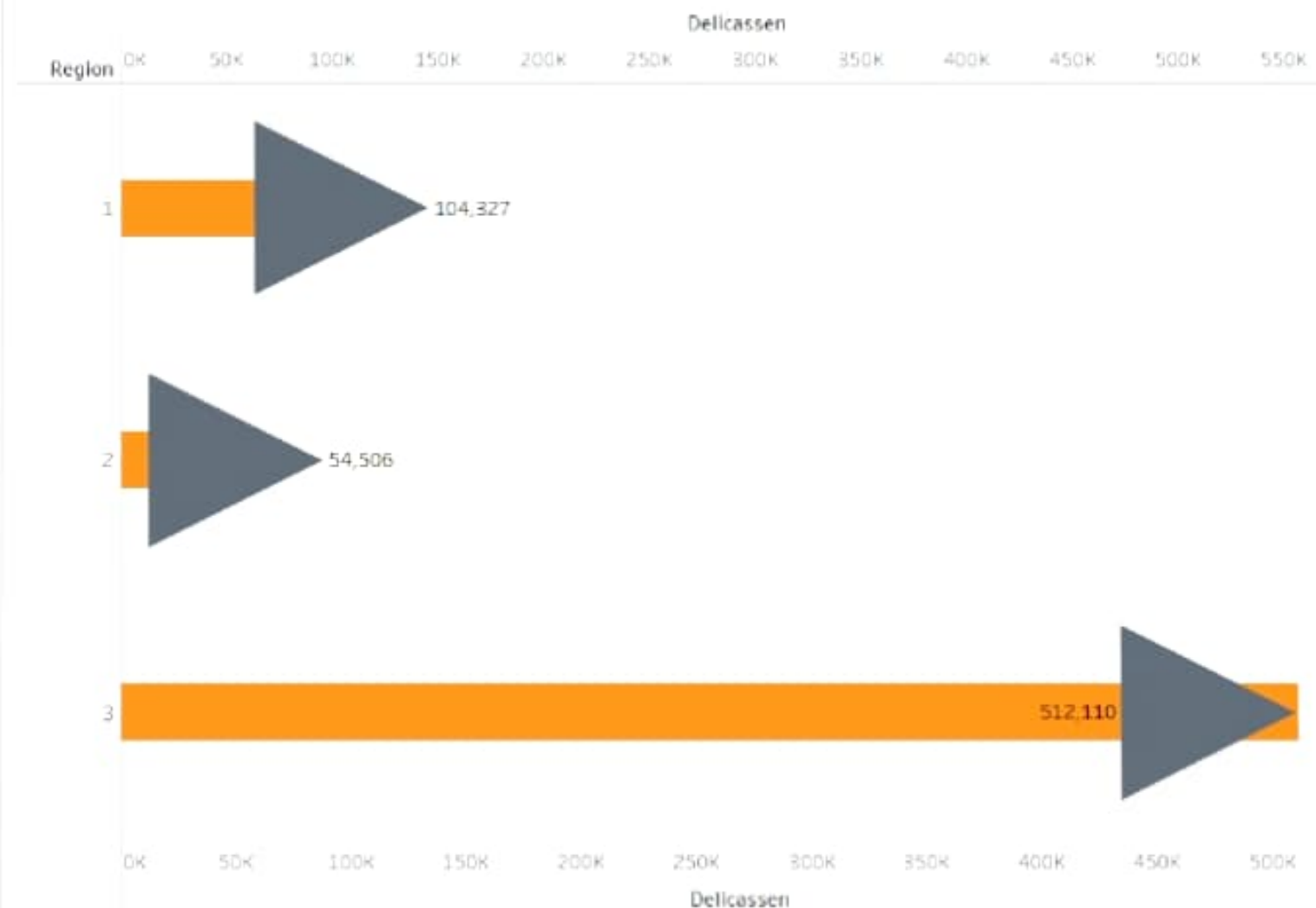
SUM(Delicassen)

SUM(Delicassen)

Rows

Region

DELICASSEN WISE DELICASSEN AND REGION



Data Analytics

Wholesale customers data

Search

Tables

- Channel
- Region
- Measure Names
 - Delicassen
 - Detergents Paper
 - Fresh
 - Frozen
 - Grocery
 - Milk
 - zero
 - Wholesale customers data...
 - Measure Values

Pages

Columns

Rows

Filters

Marks

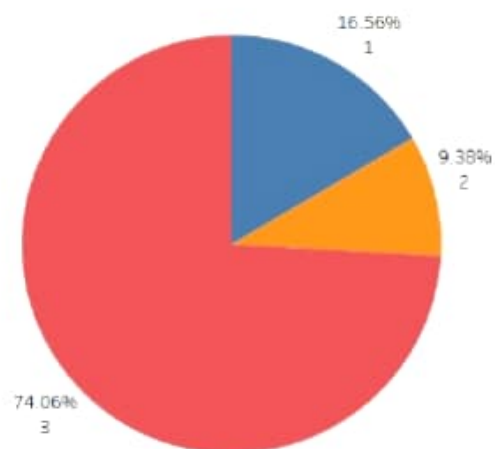
Pie

Color Size Label

Detail Tooltip Angle

- Region
- SUM(Milk)
- SUM(Milk)
- SUM(Milk)
- Region

REGION WISE MILK SUM



Region

- 1
- 2
- 3

SUM(Milk)

2,550,357

Data Guide

sheet 5

Viz Details

Viz description

Enter a description that helps users understand this viz

Additional resources

+ Add link

Applied Filters

Data in This Viz

Wholesale customers data

- Region
- % of Total Milk
- Milk

Data Summary

Detected Outliers

MARKETING WISE PROFIT AND LOSS

MILK WISE SUM

MILK

2,550,357

REGION WISE MILK
SUM

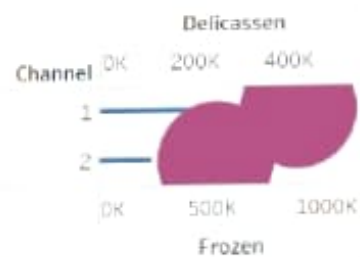


FRESH WISE SUM

Fresh

5,280,131

FROZEN WISE
DELICASSSEN WISE
AND CHANNEL



GROCERY WISE SUM

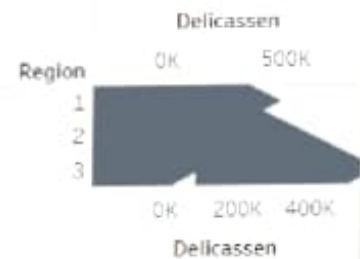
Grocery

3,498,562

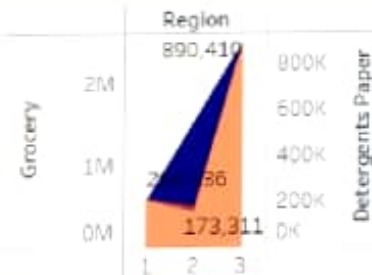
DETI
WI
DE

Regl. 7
3

DELICASSEN WISE
DELICASSEN AND
REGION



REGION WISE
GROCERY AND
DETERGENTS PAPER



G
DETI
A

Channe

Dashboard

Default
Phone

Device Preview

Size

min 1400x800 - max 1500x11

Sheets

Sheet 1

Sheet 2

Sheet 3

Sheet 4

Sheet 5

Sheet 6

Sheet 7

Sheet 8

Sheet 9

Objects

Horizontal Container

Vertical Container

Text

Extension

Ask Data

Data Story

Image

Tiled Floating

Show dashboard title

MARKETING WISE PROFIT AND LOSS

MILK WISE SUM

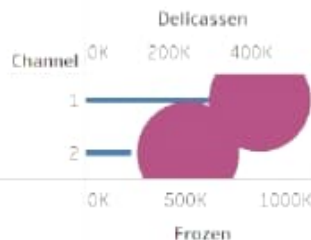
MILK
2,550,357
REGION WISE MILK
SUM



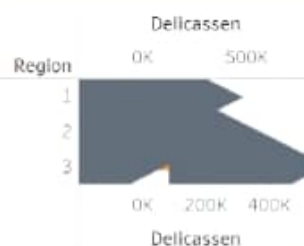
FRESH WISE SUM

Fresh
5,280,131

FROZEN WISE DELICASSSEN WISE AND CHANNEL



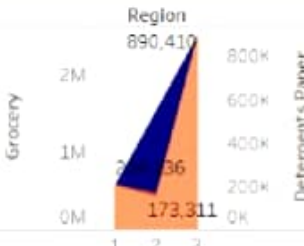
DELICASSSEN WISE DELICASSSEN AND REGION



GROCERY WISE SUM

Grocery
3,498,562

REGION WISE GROCERY AND DETERGENTS PAPER



DETERGENTS PAPER WISE ZERO WISE DELICASSSEN AND REGION

Region	F		
2	1,890,410	3	512,110
1	204,136	1	104,327
2	173,311	2	54,506
1M	0	0.5M	
Deterge...	zero	Delicas..	

GROCERT WISE DETERGENTS PAPER AND CHANNEL



Data Guide

Sheet 3

Viz Details

Viz description

Enter a description that helps users understand this viz

Additional resources

+ Add link

Applied Filters

Data in This Viz

Wholesale customers data

Fresh

Data Summary

Detected Outliers

Data Source Sheet 1 Sheet 2 Sheet 3 Sheet 4 sheet 5 Sheet 6 sheet7 Sheet 8 Sheet 9 Dashboard 1 Story1

mark 1 row by 1 column SUM(Fresh): 5,280,131

