

Hired

8,950

Hired

Active

7,984

Active

Terminated

966

Terminated

Hired By Year



The trends of Total Hired and Total Hired for Hiredate Year. The data is filtered on Action (YEAR(Termdate)), Status, Location, Gender and Action (Status,Gender). The Action (YEAR(Termdate)) filter keeps 11 members. The Status filter keeps Hired and Terminated. The Location filter keeps Branch and HQ. The Gender filter keeps Female and Male. The Action (Status,Gender) filter keeps 4 members. The view is filtered on Hiredate Year, which keeps 10 of 10 members.

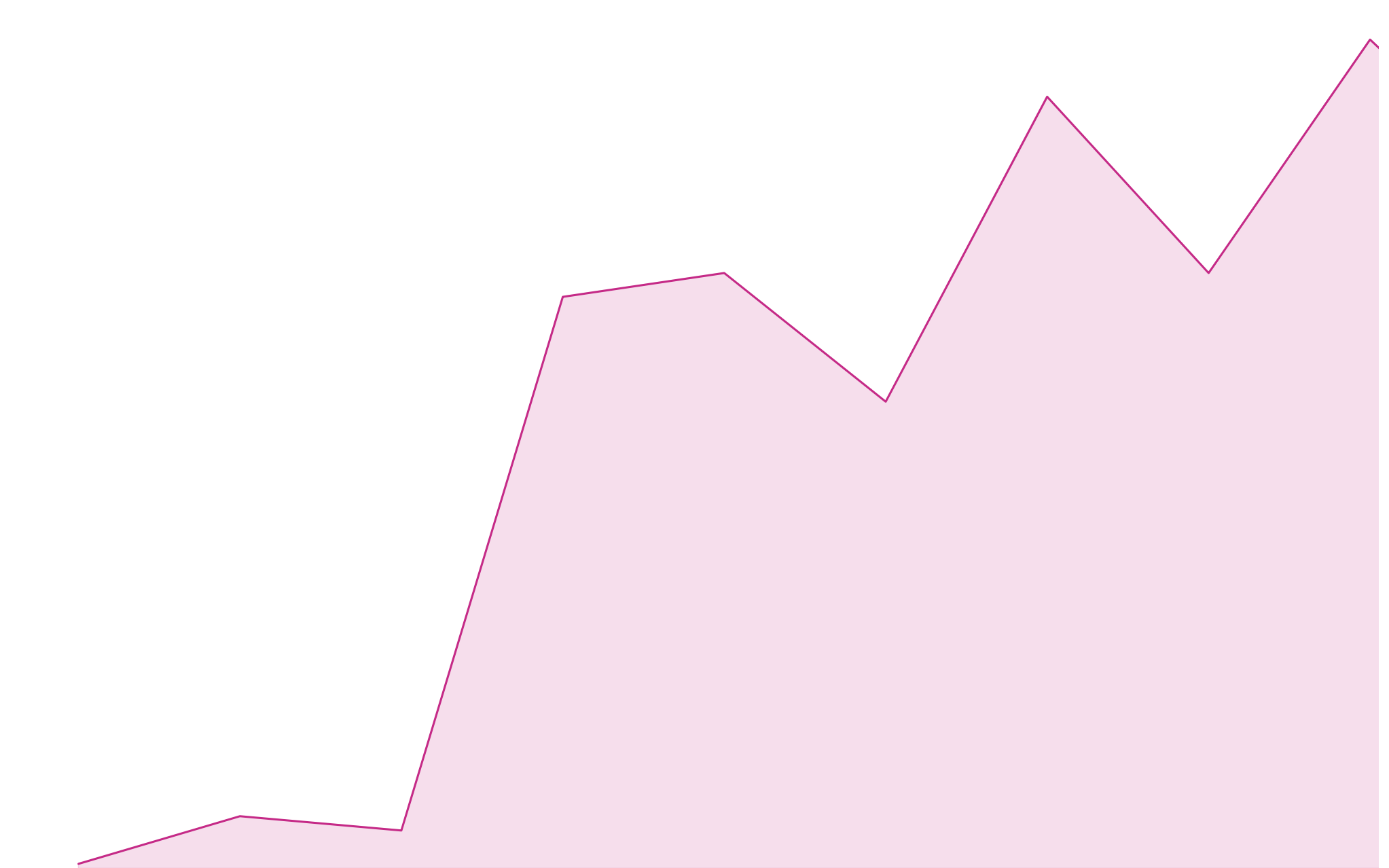
Hired By Year



The trends of Total Hired and Total Hired for Hiredate Year. The data is filtered on Action (YEAR(Termdate)), Status, Location, Gender and Action (Status,Gender). The Action (YEAR(Termdate)) filter keeps 11 members. The Status filter keeps Hired and Terminated. The Location filter keeps Branch and HQ. The Gender filter keeps Female and Male. The Action (Status,Gender) filter keeps 4 members. The view is filtered on Hiredate Year, which keeps 10 of 10 members.



Terminated By Year



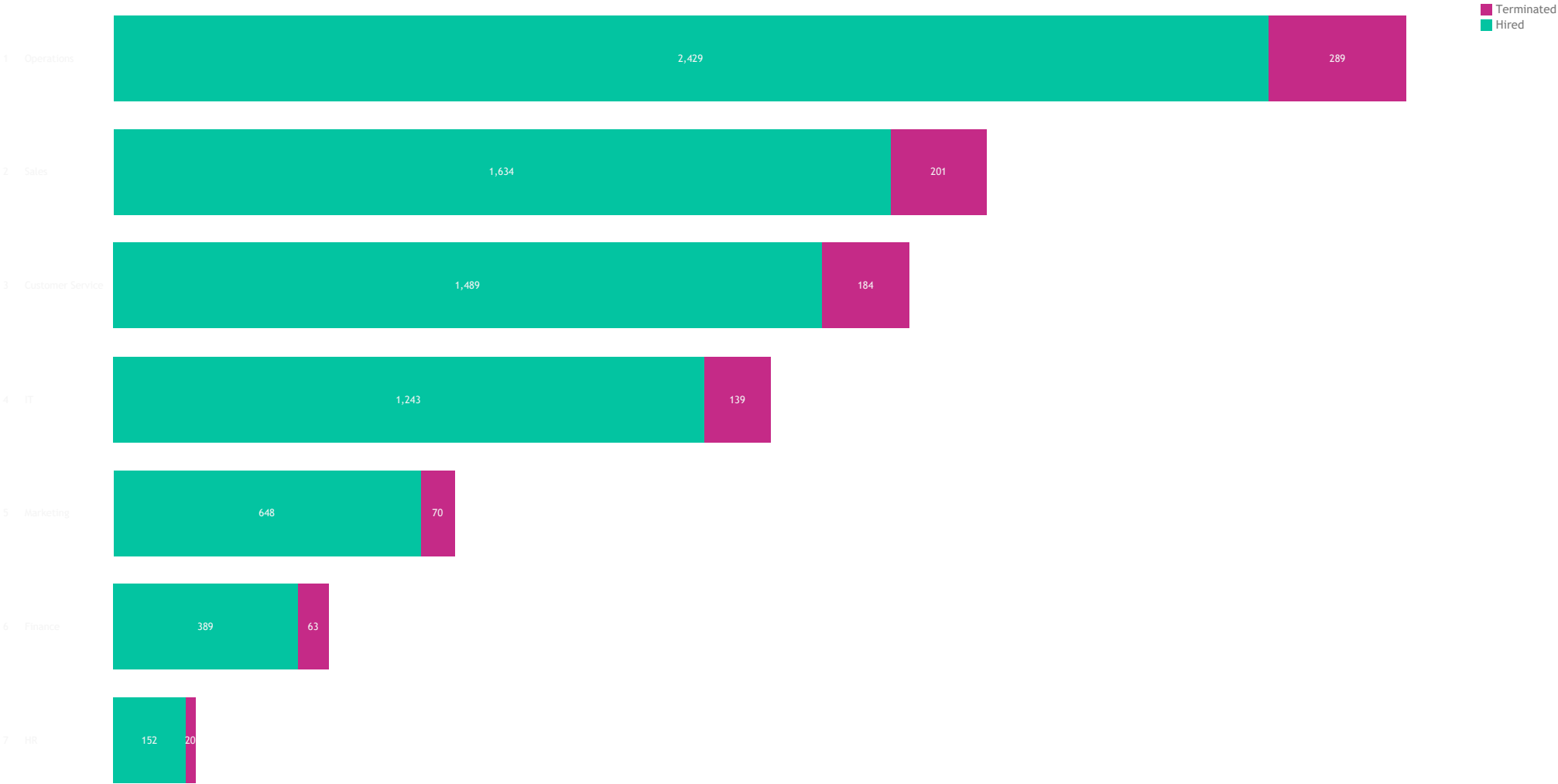
The trends of Total Terminated and Total Terminated for Termdate Year. The data is filtered on Status, Location, Gender, Hiredate Year and Action (Status,Gender). The Status filter keeps Hired and Terminated. The Location filter keeps Branch and HQ. The Gender filter keeps Female and Male. The Hiredate Year filter keeps 10 of 10 members. The Action (Status,Gender) filter keeps 4 members.

Terminated By Year



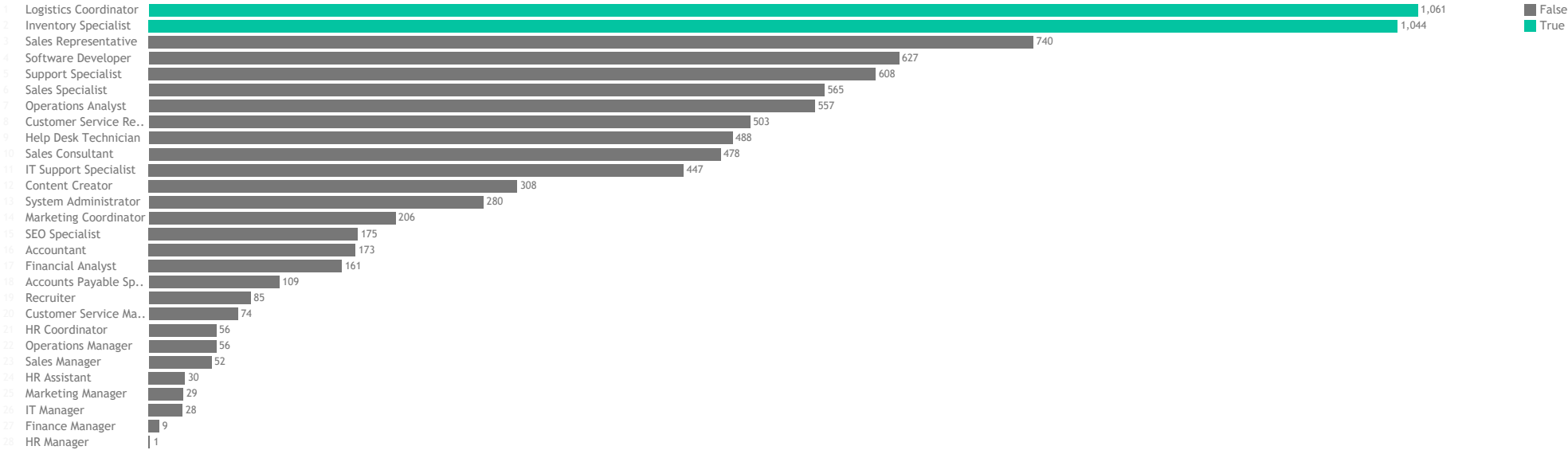
The trends of Total Terminated and Total Terminated for Termdate Year. The data is filtered on Status, Location, Gender, Hiredate Year and Action (Status,Gender). The Status filter keeps Hired and Terminated. The Location filter keeps Branch and HQ. The Gender filter keeps Female and Male. The Hiredate Year filter keeps 10 of 10 members. The Action (Status,Gender) filter keeps 4 members.

Departments



Total Hired for each INDEX() broken down by Department. Color shows details about Status. The marks are labeled by Total Hired. The data is filtered on Location, Gender, Hiredate Year and Action (Status,Gender). The Location filter keeps Branch and HQ. The Gender filter keeps Female and Male. The Hiredate Year filter keeps 10 of 10 members. The Action (Status,Gender) filter keeps 4 members. The view is filtered on Status, which keeps Hired and Terminated.

Job Tittle



Total Hired for each INDEX() broken down by Job Title. Color shows details about Top 2. The marks are labeled by Total Hired. The data is filtered on Tooltip (Status,Department), Status, Location, Gender and Hiredate Year. The Tooltip (Status,Department) filter keeps 14 members. The Status filter keeps Hired and Terminated. The Location filter keeps Branch and HQ. The Gender filter keeps Female and Male. The Hiredate Year filter keeps 10 of 10 members.

States



Total Hired for each INDEX() broken down by State. Color shows details about Top 2. The marks are labeled by Total Hired. The data is filtered on Tooltip (Location), Status, Location, Gender and Hiredate Year. The Tooltip (Location) filter keeps 2 members. The Status filter keeps Hired and Terminated. The Location filter keeps Branch and HQ. The Gender filter keeps Female and Male. The Hiredate Year filter keeps 10 of 10 members.

Cities



Total Hired for each INDEX() broken down by City. Color shows details about Top 2. The marks are labeled by Total Hired. The data is filtered on Tooltip (Location), Tooltip (State), Status, Location, Gender and Hiredate Year. The Tooltip (Location) filter keeps 2 members. The Tooltip (State) filter keeps 1 member. The Status filter keeps Hired and Terminated. The Location filter keeps Branch and HQ. The Gender filter keeps Female and Male. The Hiredate Year filter keeps 10 of 10 members.

Location



Total Hired for each % Total Hired broken down by Location. Color shows details about Location. The data is filtered on Action (YEAR(Termdate)), Status, Gender, Hiredate Year and Action (Status,Gender). The Action (YEAR(Termdate)) filter keeps 11 members. The Status filter keeps Hired and Terminated. The Gender filter keeps Female and Male. The Hiredate Year filter keeps 10 of 10 members. The Action (Status,Gender) filter keeps 4 members. The view is filtered on Location, which keeps Branch and HQ.

# Location

Branch

HQ  
Branch



Total Hired for each % Total Hired broken down by Location. Color shows details about Location. The data is filtered on Action (YEAR(Termdate)), Status, Gender, Hiredate Year and Action (Status,Gender). The Action (YEAR(Termdate)) filter keeps 11 members. The Status filter keeps Hired and Terminated. The Gender filter keeps Female and Male. The Hiredate Year filter keeps 10 of 10 members. The Action (Status,Gender) filter keeps 4 members. The view is filtered on Location, which keeps Branch and HQ.



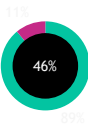
Map States



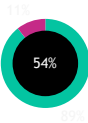
Gender

Status  
■ Hired  
■ Terminated

Female




Male



Avg(0) and avg(0) for each Gender. For pane Avg(0): Color shows details about Status. The marks are labeled by % Total Hired. For pane Avg(0) (2): The marks are labeled by % Total Hired. The data is filtered on Action (YEAR(Termdate)), Location and Hiredate Year. The Action (YEAR(Termdate)) filter keeps 11 members. The Location filter keeps Branch and HQ. The Hiredate Year filter keeps 10 of 10 members. The view is filtered on Status and Gender. The Status filter keeps Hired and Terminated. The Gender filter keeps Female and Male.

Age vs Education



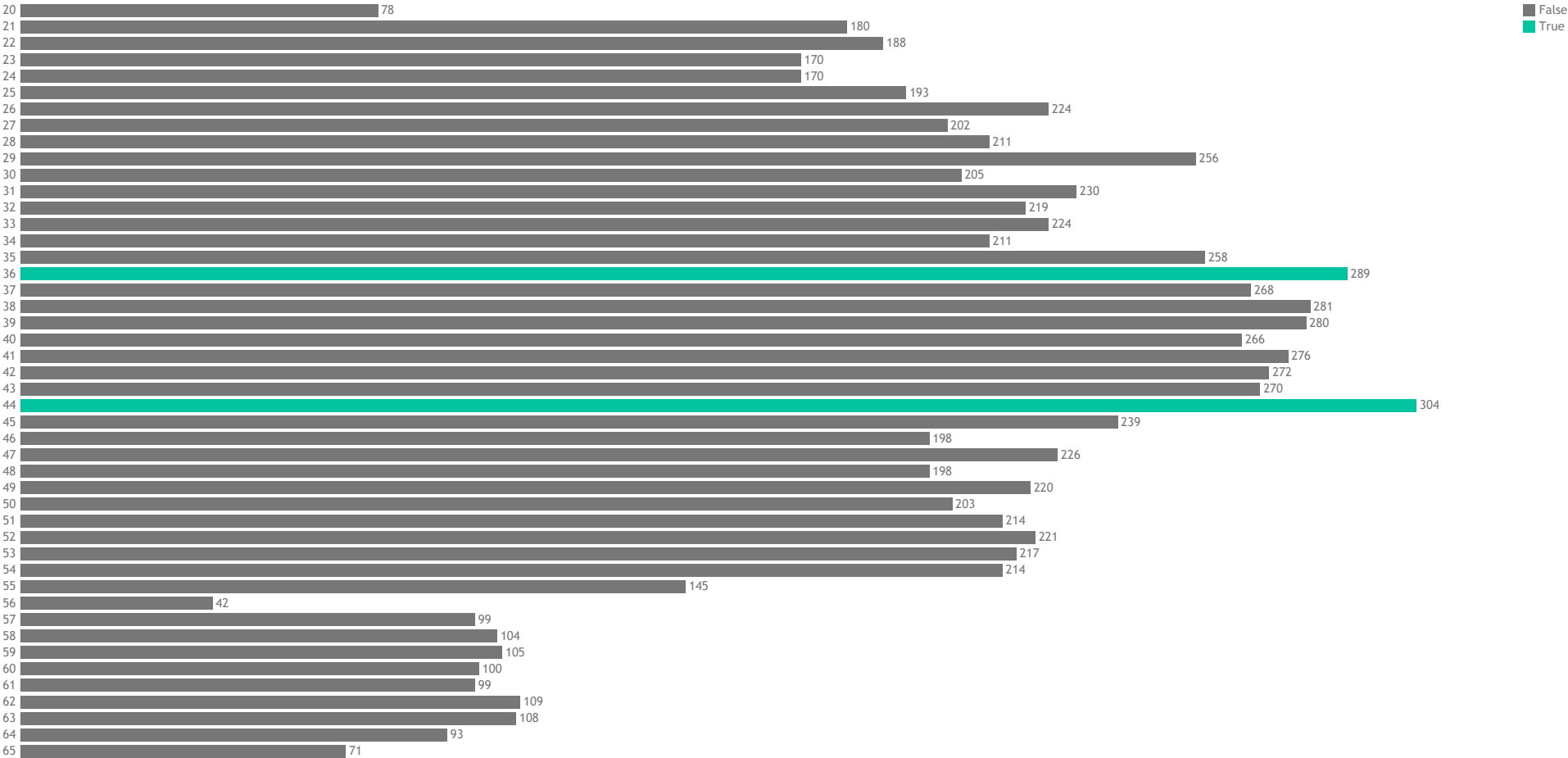
Highlight Max (color) and Total Hired (size) broken down by Education Level vs. Age Group. The data is filtered on Action (YEAR(Termdate)), Status, Location, Gender, Hiredate Year and Action (Status,Gender). The Action (YEAR(Termdate)) filter keeps 11 members. The Status filter keeps Hired and Terminated. The Location filter keeps Branch and HQ. The Gender filter keeps Female and Male. The Hiredate Year filter keeps 10 of 10 members. The Action (Status,Gender) filter keeps 4 members.

# Age vs Education



Highlight Max (color) and Total Hired (size) broken down by Education Level vs. Age Group. The data is filtered on Action (YEAR(Termdate)), Status, Location, Gender, Hiredate Year and Action (Status,Gender). The Action (YEAR(Termdate)) filter keeps 11 members. The Status filter keeps Hired and Terminated. The Location filter keeps Branch and HQ. The Gender filter keeps Female and Male. The Hiredate Year filter keeps 10 of 10 members. The Action (Status,Gender) filter keeps 4 members.

Age



Total Hired for each Age. Color shows details about Top 2. The marks are labeled by Total Hired. The data is filtered on Tooltip (Age Group), Status, Location, Gender and Hiredate Year. The Tooltip (Age Group) filter keeps 5 members. The Status filter keeps Hired and Terminated. The Location filter keeps Branch and HQ. The Gender filter keeps Female and Male. The Hiredate Year filter keeps 10 of 10 members.

Age Group

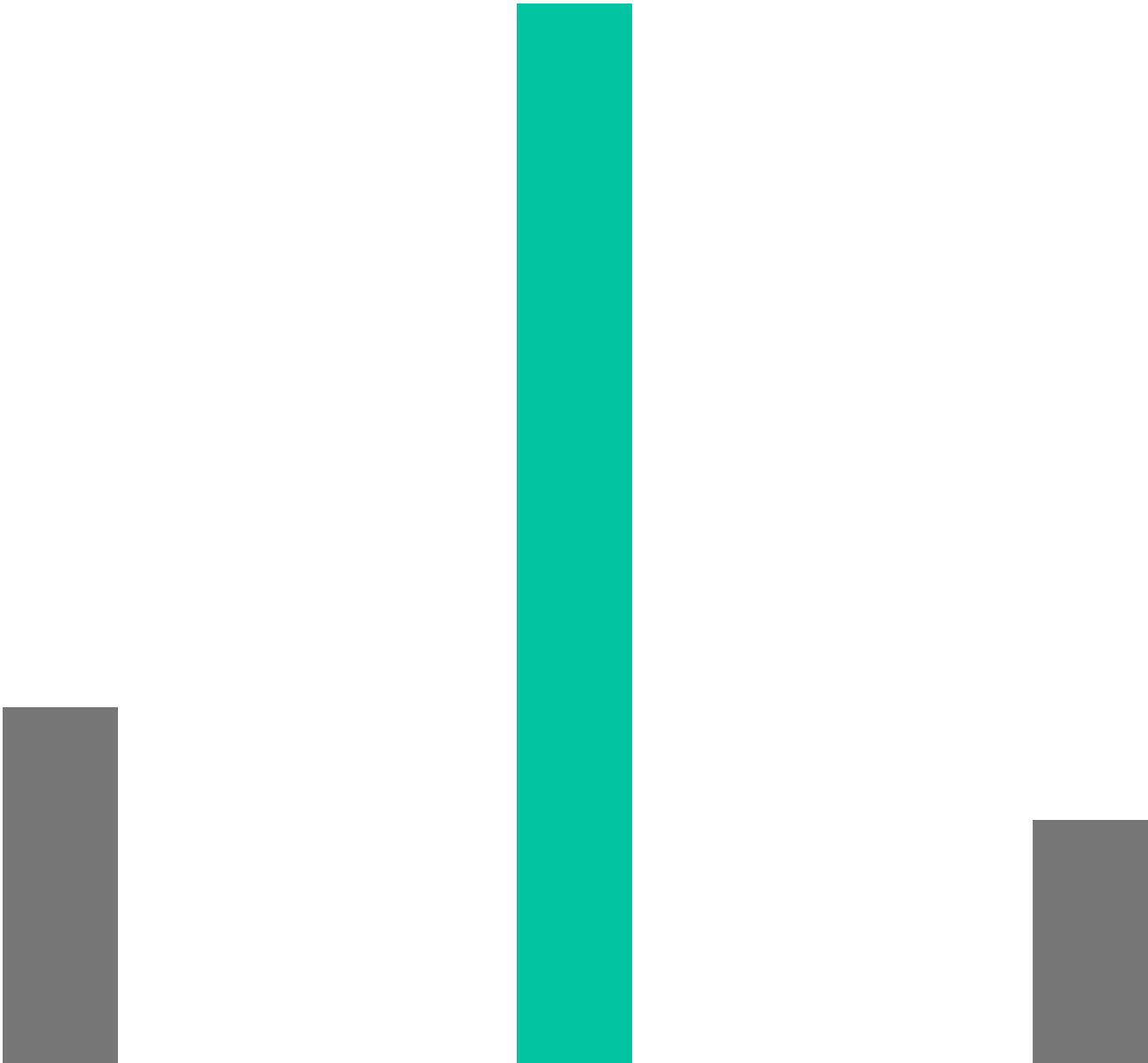
Highlight Max  
False  
True



Total Hired for each Age Group. Color shows details about Highlight Max. The data is filtered on Action (YEAR(Termdate)), Status, Location, Gender, Hiredate Year and Action (Status,Gender). The Action (YEAR(Termdate)) filter keeps 11 members. The Status filter keeps Hired and Terminated. The Location filter keeps Branch and HQ. The Gender filter keeps Female and Male. The Hiredate Year filter keeps 10 of 10 members. The Action (Status,Gender) filter keeps 4 members.

Education Level

False  
True



Total Hired for each Education Level. Color shows details about Highlight Max. The data is filtered on Action (YEAR(Termdate)), Status, Location, Gender, Hiredate Year and Action (Status,Gender). The Action (YEAR(Termdate)) filter keeps 11 members. The Status filter keeps Hired and Terminated. The Location filter keeps Branch and HQ. The Gender filter keeps Female and Male. The Hiredate Year filter keeps 10 of 10 members. The Action (Status,Gender) filter keeps 4 members.


Education Level

False  
True

Total Hired for each Education Level. Color shows details about Highlight Max. The data is filtered on Action (YEAR(Termdate)), Status, Location, Gender, Hiredate Year and Action (Status,Gender). The Action (YEAR(Termdate)) filter keeps 11 members. The Status filter keeps Hired and Terminated. The Location filter keeps Branch and HQ. The Gender filter keeps Female and Male. The Hiredate Year filter keeps 10 of 10 members. The Action (Status,Gender) filter keeps 4 members.

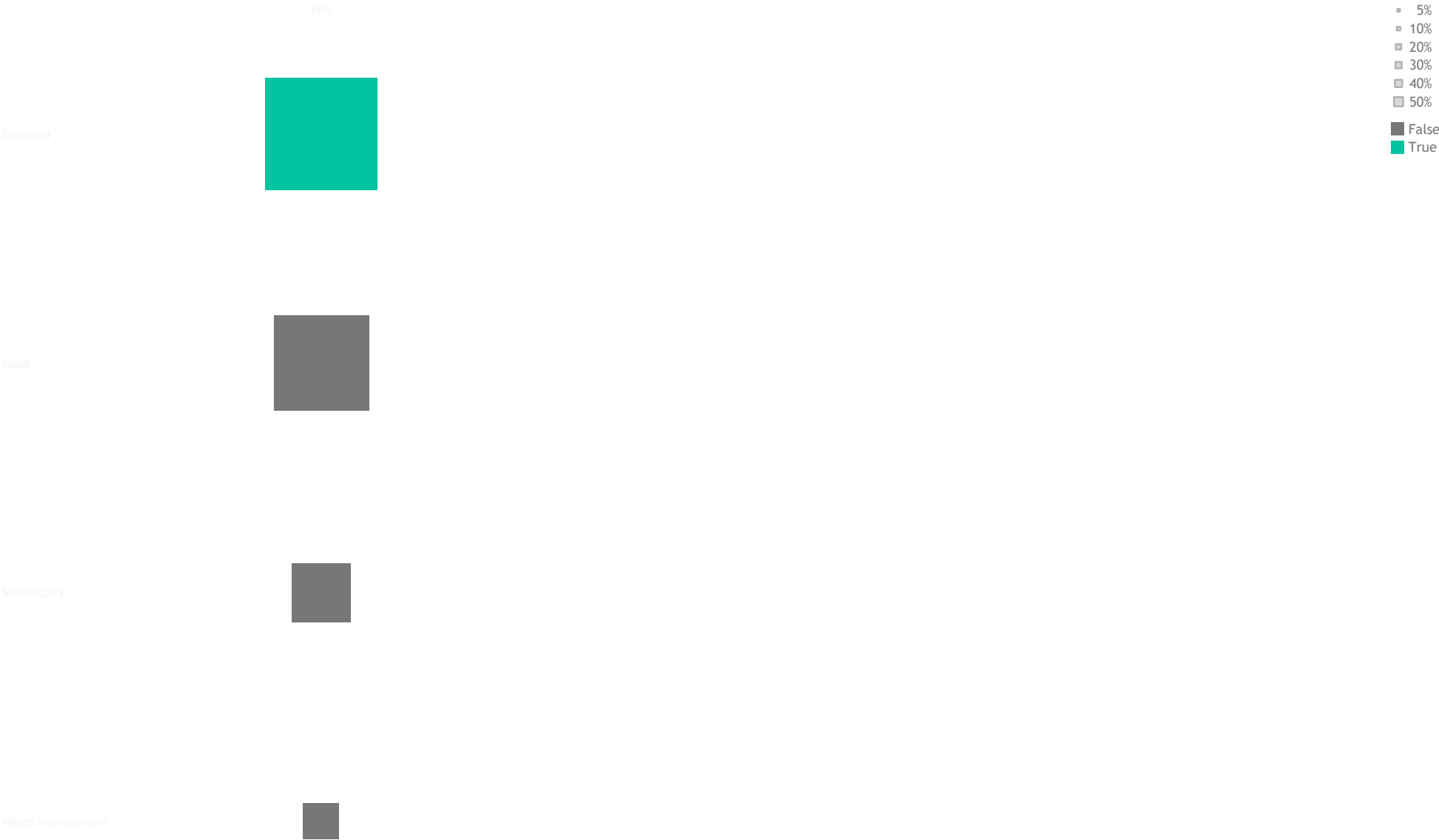


Education vs performance



% Total Hired broken down by Education Level vs. Performance Rating. Color shows details about % Highlight Max . Size shows % Total Hired. The marks are labeled by % Total Hired. The data is filtered on Action (YEAR(Termdate)), Status, Location, Gender, Hiredate Year and Action (Status,Gender). The Action (YEAR(Termdate)) filter keeps 11 members. The Status filter keeps Hired and Terminated. The Location filter keeps Branch and HQ. The Gender filter keeps Female and Male. The Hiredate Year filter keeps 10 of 10 members. The Action (Status,Gender) filter keeps 4 members.

Education vs performance



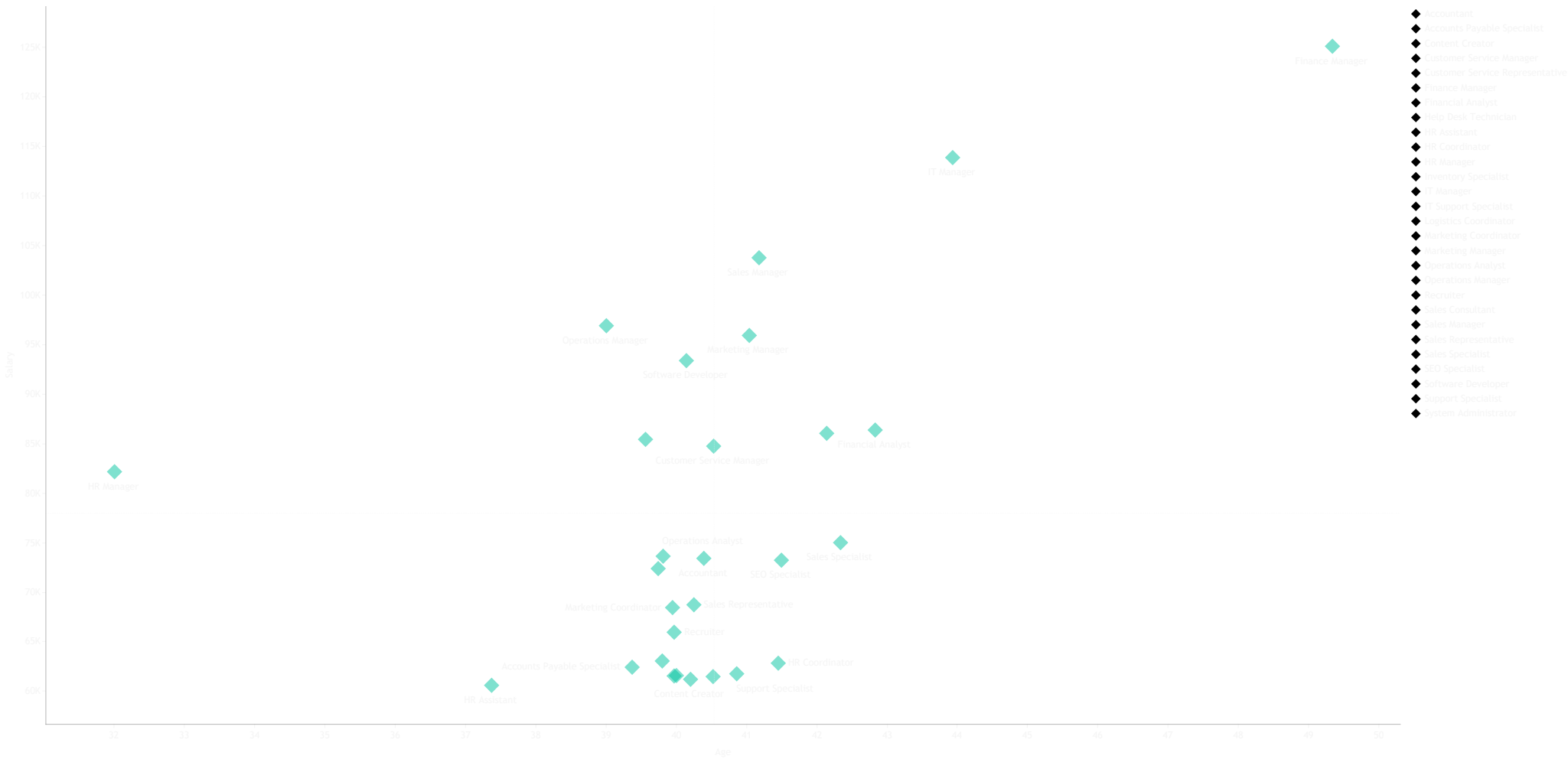
% Total Hired broken down by Education Level vs. Performance Rating. Color shows details about % Highlight Max . Size shows % Total Hired. The marks are labeled by % Total Hired. The data is filtered on Action (YEAR(Termdate)), Status, Location, Gender, Hiredate Year and Action (Status,Gender). The Action (YEAR(Termdate)) filter keeps 11 members. The Status filter keeps Hired and Terminated. The Location filter keeps Branch and HQ. The Gender filter keeps Female and Male. The Hiredate Year filter keeps 10 of 10 members. The Action (Status,Gender) filter keeps 4 members.

Gender Vs education level































































































The trends of average of Salary and average of Salary for Education Level. For pane Average of Salary (2): Color shows details about Gender. Shape shows details about Gender. The marks are labeled by average of Salary. The data is filtered on Action (YEAR(Termdate)), Status, Location and Hiredate Year. The Action (YEAR(Termdate)) filter keeps 11 members. The Status filter keeps Hired and Terminated. The Location filter keeps Branch and HQ. The Hiredate Year filter keeps 10 of 10 members. The view is filtered on Gender, which keeps Female and Male.

Age Vs salary



Average of Age vs. average of Salary. Shape shows details about Job Title. The marks are labeled by Job Title. The data is filtered on Action (YEAR(Termdate)), Status, Location, Gender, Hiredate Year and Action (Status,Gender). The Action (YEAR(Termdate)) filter keeps 11 members. The Status filter keeps Hired and Terminated. The Location filter keeps Branch and HQ. The Gender filter keeps Female and Male. The Hiredate Year filter keeps 10 of 10 members. The Action (Status,Gender) filter keeps 4 members.

List

00-10001272	 Samuel Burgess 49   Bachelor	Help Desk Technician Customer Service	 Huntington West Virginia	\$66,787	 Hired 30-10-2018	<div>6 Y</div>	 Female  Male
00-10006914	 Ethan Case 44   H-School	Inventory Specialist Operations	 Detroit Michigan	\$63,874	 Hired 12-10-2022	<div>2 Y</div>	 Female  Male
00-10008169	 Barbara Blair 65   Bachelor	Operations Analyst Operations	 Warren Michigan	\$88,579	 Hired 23-11-2022	<div>2 Y</div>	 Hired  Terminated
00-10012470	 Amy Davidson 35   Bachelor	Accountant Finance	 Grand Rapids Michigan	\$62,543	 Hired 15-10-2019	<div>5 Y</div>	 Branch  HQ
00-10017850	 Ricky Serrano 24   Bachelor	Sales Specialist Sales	 New York City New York	\$92,123	 Hired 07-10-2016	<div>8 Y</div>	
00-10033114	 Kathryn Scott 23   Bachelor	Logistics Coordinator Operations	 New York City New York	\$64,807	 Hired 12-09-2017	<div>7 Y</div>	
00-10047461	 Steven Armstrong 32   Bachelor	Accountant Finance	 Naperville Illinois	\$70,778	 Hired 08-08-2016	<div>8 Y</div>	
00-10076576	 Erica Kelly 25   Bachelor	Inventory Specialist Operations	 Buffalo New York	\$63,824	 Hired 03-01-2020	<div>4 Y</div>	
00-10076959	 Mark Stewart 61   Bachelor	Marketing Coordinator Marketing	 Buffalo New York	\$76,850	 Hired 31-03-2017	<div>7 Y</div>	
00-10080009	 Gabrielle Crane 47   Bachelor	Sales Representative Sales	 Buffalo New York	\$59,328	 Hired 09-01-2023	<div>1 Y</div>	
00-10113173	 Carol Smith 37   H-School	Content Creator Marketing	 Detroit Michigan	\$60,340	 Hired 22-07-2022	<div>2 Y</div>	
00-10113880	 Brad Hobbs 38   H-School	Content Creator Marketing	 Buffalo New York	\$54,733	 Hired 21-03-2017	<div>7 Y</div>	
00-10122731	 Travis Aguirre 55   Master	Operations Analyst Operations	 Cleveland Ohio	\$79,145	 Hired 22-02-2016	<div>8 Y</div>	
00-10137666	 Ralph Sanford 47   Bachelor	Marketing Coordinator Marketing	 Buffalo New York	\$75,028	 Hired 18-04-2021	<div>3 Y</div>	
00-10146265	 Melanie Rodriguez 42   Bachelor	Accountant Finance	 New York City New York	\$68,161	 Hired 29-06-2017	<div>7 Y</div>	
00-10147197	 Henry Mccarthy 40   Bachelor	Operations Analyst Operations	 Buffalo New York	\$56,478	 Hired 10-03-2023	<div>1 Y</div>	
00-10159801	 James Chavez 50   Master	Sales Specialist Sales	 Greensboro North Carolina	\$86,547	 Hired 04-02-2017	<div>7 Y</div>	
00-10171954	 Kathryn Williams 45   Bachelor	Accounts Payable Specialist Finance	 New York City New York	\$55,510	 Hired 01-09-2015	<div>9 Y</div>	
00-10183025	 Danny Cole 43   Bachelor	Logistics Coordinator Operations	 Rochester New York	\$65,693	 Hired 21-05-2023	<div>1 Y</div>	
00-10195370	 Daniel Maxwell 54   H-School	Support Specialist Customer Service	 Naperville Illinois	\$64,056	 Hired 21-03-2018	<div>6 Y</div>	
00-10202363	 Michelle Lang 28   Bachelor	Sales Representative Sales	 New York City New York	\$52,278	 Hired 21-04-2022	<div>2 Y</div>	
00-10209961	 Daniel Graham 35   Bachelor	Sales Representative Sales	 New York City New York	\$64,892	 Terminated 05-06-2021   02-12-2021	<div>0 Y</div>	
00-10213612	 Gabriel Harris 48   Bachelor	Operations Analyst Operations	 New York City New York	\$60,624	 Hired 08-10-2021	<div>3 Y</div>	
00-10225283	 Ryan Long 52   H-School	Inventory Specialist Operations	 Rochester New York	\$59,233	 Hired 15-01-2018	<div>6 Y</div>	
00-10256489	 Sue Howe 43   Bachelor	Sales Representative Sales	 Buffalo New York	\$68,287	 Hired 06-05-2024	<div>0 Y</div>	
00-10261534	 Kevin Potter 47   Bachelor	Logistics Coordinator Operations	 Cincinnati Ohio	\$62,856	 Hired 24-06-2024	<div>0 Y</div>	
00-10270663	 William Wilson 40   Bachelor	Sales Representative Sales	 New York City New York	\$57,572	 Hired 11-08-2017	<div>7 Y</div>	
00-10274812	 Heather Madden 52   Bachelor	Inventory Specialist Operations	 Rochester New York	\$67,571	 Hired 15-10-2021	<div>3 Y</div>	

Avg(-1.0), Avg(-1.0), Avg(-1.0), Avg(-1.0), avg(-1.0) and sum of Length of Hired for each Employee ID. For pane Avg(-1.0): Color shows details about Gender. Shape shows details about Gender. The marks are labeled by Full Name, sum of Age and Education Level. Details are shown for Age Group, Hiredate Year and Termdate Year. For pane Avg(-1.0) (2): The marks are labeled by Job Title and Department. For pane Avg(-1.0) (3): Color shows details about Location. The marks are labeled by State and City. For pane Avg(-1.0) (4): The marks are labeled by sum of Salary. For pane Avg(-1.0): Color shows details about Status. The marks are labeled by Status, Hiredate and Termdate. For pane Sum of Length of Hired: Color shows details about Status. The marks are labeled by sum of Length of Hired. The view is filtered on Status, Location, Gender, Hiredate Year, Employee ID, Full Name, Age Group, Education Level, Department, Job Title, State, City, sum of Salary, Hiredate, Termdate Year and sum of Length of Hired. The Status filter keeps Hired and Terminated. The Location filter keeps Branch and HQ. The Gender filter keeps Female and Male. The Hiredate Year filter keeps 10 of 10 members. The Employee ID filter keeps 8,950 of 8,950 members. The Full Name filter keeps 8,402 of 8,402 members. The Age Group filter keeps 25-34, 35-44, 45-54, 55+ and <25. The Education Level filter keeps Bachelor, H-School, Master and PhD. The Department filter keeps 7 of 7 members. The Job Title filter keeps 28 of 28 members. The State filter keeps 8 of 8 members. The City filter keeps 24 of 24 members. The sum of Salary filter includes everything. The Hiredate filter includes everything. The Termdate Year filter keeps 11 of 11 members. The sum of Length of Hired filter includes everything.