

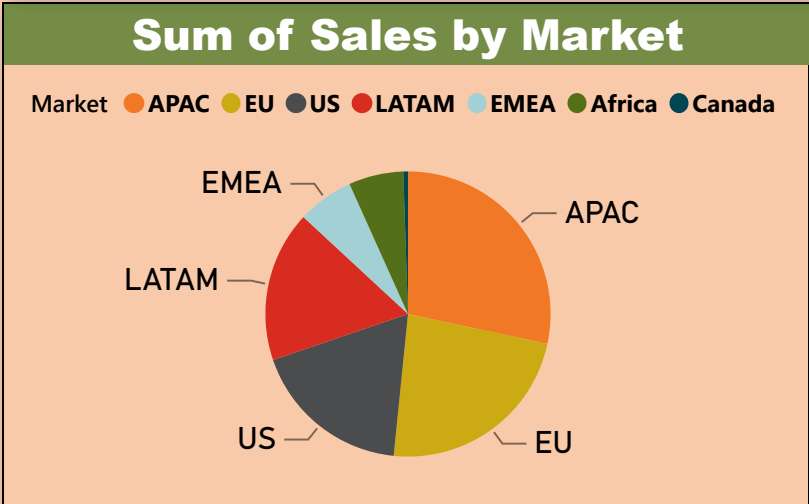
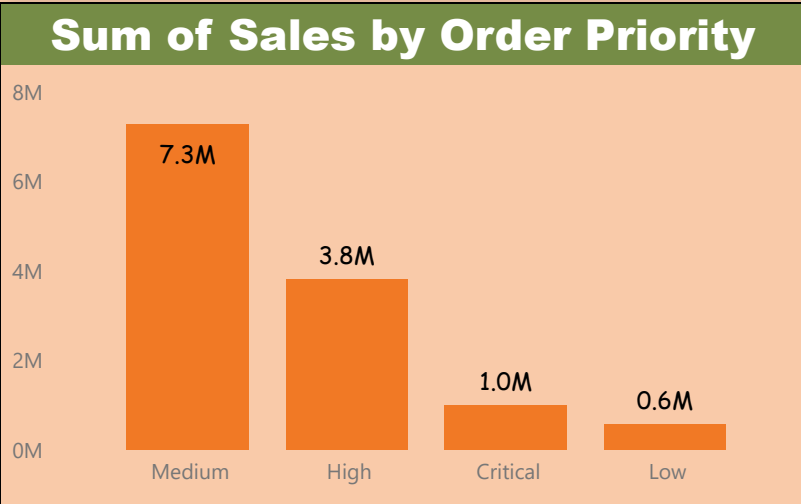
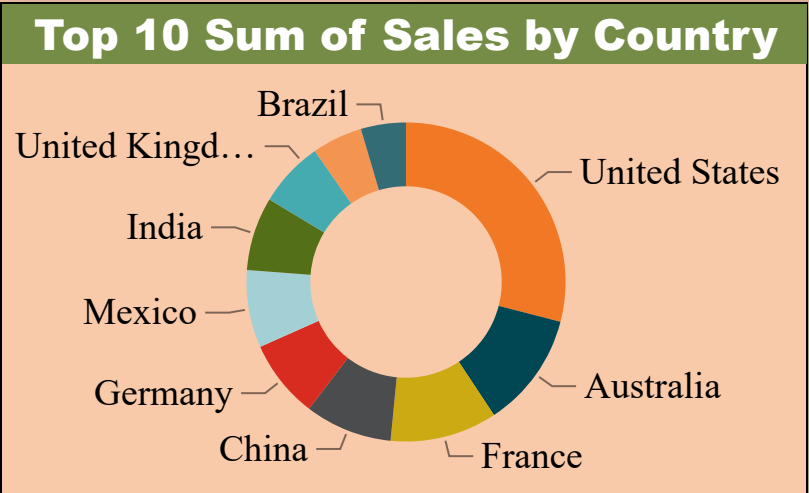
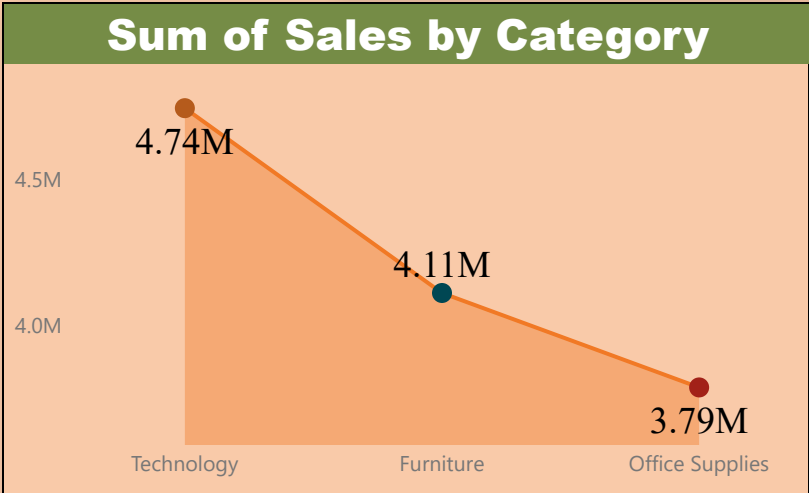
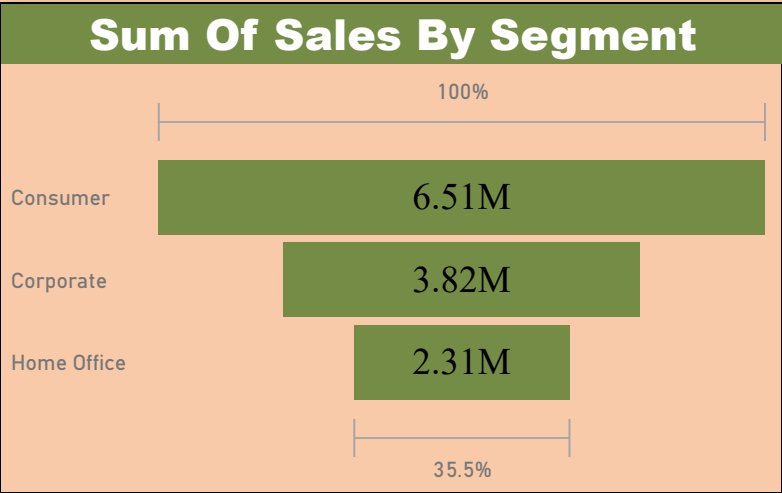
# Ecommerce Sales Analysis Report

Sales	Profit	Quantity	Ship Cost
13M	1M	178K	1.35M

Market
<input type="checkbox"/> Africa
<input type="checkbox"/> APAC
<input type="checkbox"/> Canada
<input type="checkbox"/> EMEA
<input type="checkbox"/> EU
<input type="checkbox"/> LATAM

Category
<input type="checkbox"/> Furniture
<input type="checkbox"/> Office Supplies
<input type="checkbox"/> Technology

Segment
<input type="checkbox"/> Consumer
<input type="checkbox"/> Corporate
<input type="checkbox"/> Home Office



Ship Mode	Sum of Sales	Market
First Class	1,14,802.28	Africa
Same Day	44,125.04	Africa
Second Class	1,86,332.25	Africa
Standard Class	4,38,513.65	Africa
First Class	5,01,846.26	APAC
Same Day	1,62,329.56	APAC
Second Class	6,84,255.54	APAC
Standard Class	22,37,312.77	APAC
First Class	11,125.86	Canada
Total	1,26,42,501.91	