

BANK LOAN REPORT | SUMMARY



SUMMARY

Overview

Details

STATE

All

GRADE

All

PURPOSE

All

TOTAL LOAN APPLICATIONS

38.6K

MTD 4.3K
MOM 6.9%

TOTAL FUNDED AMOUNT

\$435.8M

MTD \$54.0M
MOM 13.0%

TOTAL AMOUNT RECEIVED

\$473.1M

MTD \$58.1M
MOM 15.8%

AVERAGE INTEREST RATE

12.0%

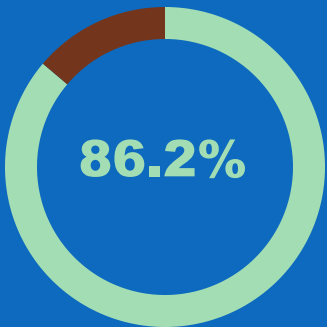
MTD 12.4%
MOM 3.5%

AVERAGE DTI

13.3%

MTD 13.7%
MOM 2.7%

GOOD LOANS ISSUED



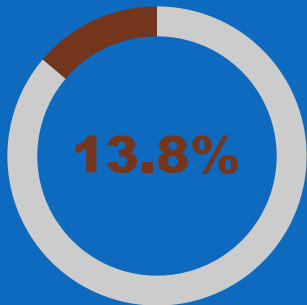
Good Loan Applications

33.2K

Good Loan Funded Amount
\$370.2M

Good Loan Received Amount
\$435.8M

BAD LOANS ISSUED



Bad Loan Applications

5.3K

Bad Loan Funded Amount
\$65.53M

Bad Loan Amount Received
\$37.28M

LOAN STATUS

Loan_Status	Total Loan Applications	Total Funded Amount	Total Amount Received	MTD Funded Amount	MTD Total Amount Received	Avg Interest rate	Avg DTI
Current	1098	\$1,88,66,500	\$2,41,99,914	\$39,46,625	\$49,34,318	15.10%	14.72%
Charged Off	5333	\$6,55,32,225	\$3,72,84,763	\$87,32,775	\$53,24,211	13.88%	14.00%
Fully Paid	32145	\$35,13,58,350	\$41,15,86,256	\$4,13,02,025	\$4,78,15,851	11.64%	13.17%
Grand Total	38576	\$43,57,57,075	\$47,30,70,933	\$5,39,81,425	\$5,80,74,380	12.05%	13.33%



SUMMARY

Overview

Details

S SELECT MEASURE

Total Funded Amount

STATE

All

GRADE

All

Good Loan Vs Bad Loan

All

TOTAL LOAN APPLICATIONS

38.6K

MTD 4.3K
MOM 6.9%

TOTAL FUNDED AMOUNT

\$435.8M

MTD \$54.0M
MOM 13.0%

TOTAL AMOUNT RECEIVED

\$473.1M

MTD \$58.1M
MOM 15.8%

AVERAGE INTEREST RATE

12.0%

MTD 12.4%
MOM 3.5%

AVERAGE DTI

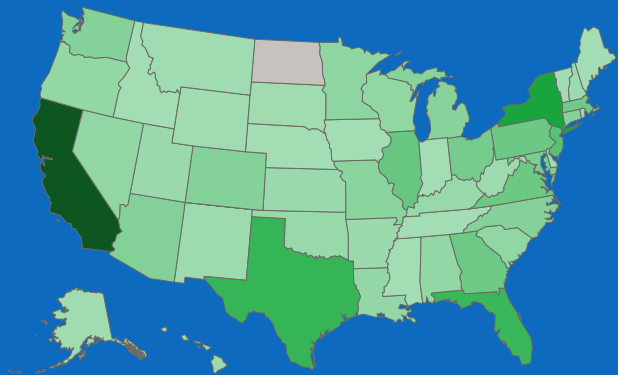
13.3%

MTD 13.7%
MOM 2.7%

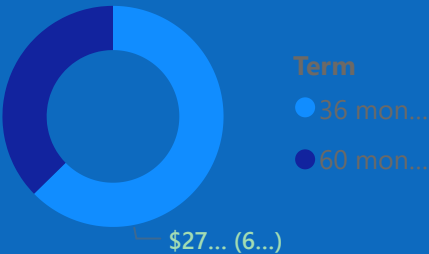
Total Funded Amount by Month



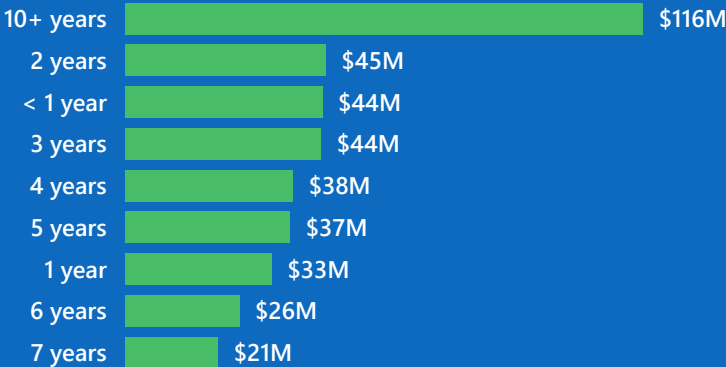
Total Funded Amount by State



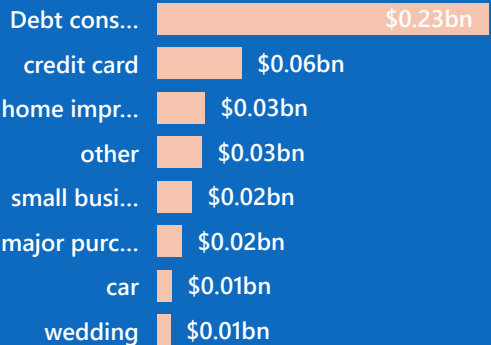
Total Funded Amount by Term




Total Funded Amount by Employee_Length



Total Funded Amount by Purpose



Total Funded Amount by Home_Ownership



BANK LOAN REPORT | DETAILS



SUMMARY

Overview

Details

SELECT MEASURE

Total Funded Amount

STATE

All

GRADE

All

Good Loan Vs Bad Loan

All

TOTAL LOAN APPLICATIONS

38.6K

MTD 4.3K
MOM 6.9%

TOTAL FUNDED AMOUNT

\$435.8M

MTD \$54.0M
MOM 13.0%

TOTAL AMOUNT RECEIVED

\$473.1M

MTD \$58.1M
MOM 15.8%

AVERAGE INTEREST RATE

12.0%

MTD 12.4%
MOM 3.5%

AVERAGE DTI

13.3%

MTD 13.7%
MOM 2.7%

ID	Purpose	Home_ownership	Sub_grade	Issue_date	Funded Amount	Int_Rate	Installment	Amount Received
59006	credit card	MORTGAGE	C5	09 September 2021	\$3,000	0.14	102.92	\$3,705
61390	credit card	MORTGAGE	A5	10 February 2021	\$4,000	0.08	125.13	\$4,452
65426	car	MORTGAGE	B1	09 August 2021	\$4,000	0.11	131.22	\$2,755
65640	home improvement	MORTGAGE	C2	08 May 2021	\$5,000	0.11	87.19	\$3,154
66749	Debt consolidation	MORTGAGE	C4	08 December 2021	\$10,625	0.13	360.43	\$12,975
66964	Debt consolidation	MORTGAGE	D3	08 June 2021	\$7,500	0.13	253.58	\$9,129
67503	Debt consolidation	MORTGAGE	A4	09 October 2021	\$10,000	0.09	316.11	\$11,280
68163	small business	MORTGAGE	A3	10 February 2021	\$3,000	0.07	92.82	\$3,342
68817	major purchase	MORTGAGE	C1	08 March 2021	\$10,000	0.11	327.53	\$11,709
69001	credit card	MORTGAGE	A5	09 September 2021	\$15,000	0.09	476.58	\$17,136
69124	Debt consolidation	MORTGAGE	B4	08 March 2021	\$18,000	0.10	584.12	\$21,028
69251	other	MORTGAGE	A3	08 May 2021	\$6,000	0.08	188.02	\$6,784
76597	other	MORTGAGE	B2	07 July 2021	\$5,000	0.09	159.03	\$5,725
84918	other	MORTGAGE	A2	07 September 2021	\$5,000	0.07	155.38	\$5,200
90376	other	MORTGAGE	A2	07 July 2021	\$5,000	0.07	155.38	\$5,174
90395	Debt consolidation	MORTGAGE	A4	07 July 2021	\$5,000	0.08	156.84	\$5,272
90966	home improvement	MORTGAGE	A2	07 July 2021	\$5,000	0.07	155.38	\$5,174
92187	home improvement	MORTGAGE	A4	07 July 2021	\$2,500	0.08	78.42	\$2,823
92402	credit card	MORTGAGE	B1	07 July 2021	\$5,000	0.09	158.30	\$5,699
92440	vacation	MORTGAGE	A2	07 July 2021	\$5,000	0.07	155.38	\$5,594