


Build visuals with your data

Select or drag fields from the **Data** pane onto the report canvas.



SAMPLE POWER BI REPORT

State

☐ (Blank)

☐ Alabama

☐ Arizona

☐ Arkansas

☐ California

☐ Colorado

☐ Connecticut

☐ Delaware

☐ District of Columbia

☐ Florida

☐ Georgia

☐ Idaho

☐ Illinois

☐ India

☐ Indiana

☐ Iowa

☐ Kansas

☐ Kentucky

☐ Louisiana

☐ Maine

☐ Maryland

☐ Massachusetts

☐ Michigan

☐ Minnesota

2.30M

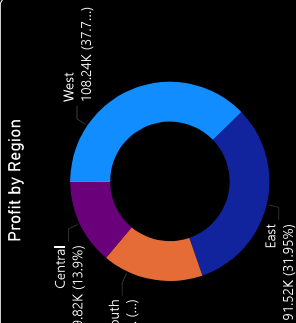
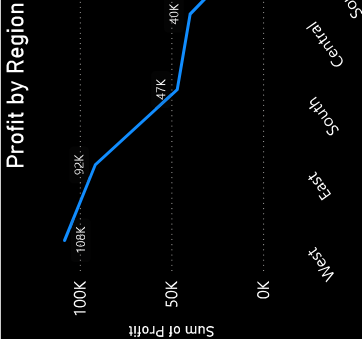
Sum of Sales

286.40K

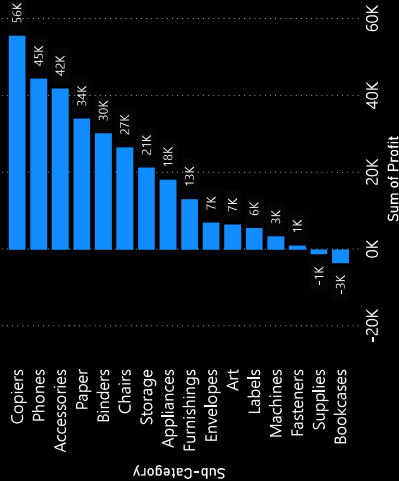
Sum of Profit

38K

Sum of Quantitv



Profit by Sub-Category



Sub-Category	Central	East	NorthEAST	South	SouthWEST	West	Total
Tables	39,154.97	39,139.81	957.58	42,958.61		84,754.56	206,965.53
Supplies	9,467.37	10,760.12		8,318.93	18,127.12		46,673.54
Storage	45,264.23	71,612.58	22.37	35,745.69	721.38	70,477.35	223,843.61
Phones	72,403.28	100,614.98		58,304.44	213.48	98,470.87	330,007.05
Paper	17,491.90	20,172.60		14,135.43	15.55	26,663.72	78,479.21
Machines	26,797.38	66,106.17		53,890.96		42,444.12	189,238.63
Labels	2,451.47	2,602.93	14.62	2,353.18		5,064.11	12,486.31
Furnishings	15,254.37	29,071.38	48.86	17,306.68		30,023.87	91,705.16
Fasteners	778.03	819.72		503.32		923.22	3,024.28
Envelopes	4,636.87	4,375.87		3,345.56		4,118.10	16,476.40
Copiers	37,259.57	53,219.46		9,299.76		49,749.24	149,528.03
Chairs	85,230.65	96,260.68	731.94	44,444.51		101,781.33	328,449.10
Bookcases	24,157.18	43,819.33	261.96	10,637.40		36,004.12	114,880.00
Binders	56,920.74	53,498.00		37,030.34	410.52	55,553.14	203,412.73
Art	5,765.34	7,485.76		4,655.62	8.56	9,203.51	27,118.79
Appliances	23,513.22	34,188.47		19,525.33		30,236.34	107,532.16
Accessories	33,956.08	45,033.37		27,276.75		61,114.12	167,380.32
Total	500,502.66	678,781.24	2,037.33	389,732.51	1,438.30	724,708.83	2,297,200.86