

Sample Superstore Profit Report

State

- ☐ Alabama
- ☐ Arizona
- ☐ Arkansas
- ☐ California
- ☐ Colorado
- ☐ Connecticut
- ☐ Delaware
- ☐ District of Columbia
- ☐ Florida
- ☐ Georgia
- ☐ Idaho
- ☐ Illinois
- ☐ Indiana
- ☐ Iowa
- ☐ Kansas
- ☐ Kentucky
- ☐ Louisiana
- ☐ Maine
- ☐ Maryland
- ☐ Massachusetts
- ☐ Michigan
- ☐ Minnesota
- ☐ Mississippi

2.30M

Sum of Sales

286.40K

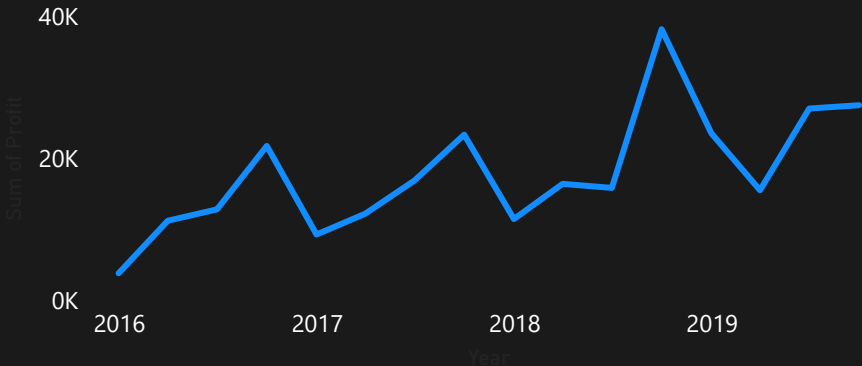
Sum of Profit

38K

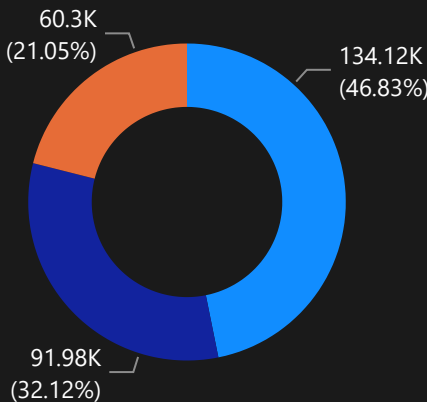
Sum of Quantity

| Sub-Category | Central | East | South | West | Total |
|--------------|-------------|-------------|-------------|-------------|--------------|
| Tables | 39,154.97 | 39,139.81 | 43,916.19 | 84,754.56 | 2,06,965.53 |
| Supplies | 9,467.37 | 10,760.12 | 8,318.93 | 18,127.12 | 46,673.54 |
| Storage | 45,930.11 | 71,612.58 | 35,768.06 | 70,532.85 | 2,23,843.61 |
| Phones | 72,403.28 | 1,00,614.98 | 58,304.44 | 98,684.35 | 3,30,007.05 |
| Paper | 17,491.90 | 20,172.60 | 14,150.98 | 26,663.72 | 78,479.21 |
| Machines | 26,797.38 | 66,106.17 | 53,890.96 | 42,444.12 | 1,89,238.63 |
| Labels | 2,451.47 | 2,602.93 | 2,353.18 | 5,078.73 | 12,486.31 |
| Furnishings | 15,254.37 | 29,071.38 | 17,306.68 | 30,072.73 | 91,705.16 |
| Fasteners | 778.03 | 819.72 | 503.32 | 923.22 | 3,024.28 |
| Envelopes | 4,636.87 | 4,375.87 | 3,345.56 | 4,118.10 | 16,476.40 |
| Copiers | 37,259.57 | 53,219.46 | 9,299.76 | 49,749.24 | 1,49,528.03 |
| Chairs | 85,230.65 | 96,260.68 | 45,176.45 | 1,01,781.33 | 3,28,449.10 |
| Total | 5,01,239.89 | 6,78,781.24 | 3,91,721.91 | 7,25,457.82 | 22,97,200.86 |

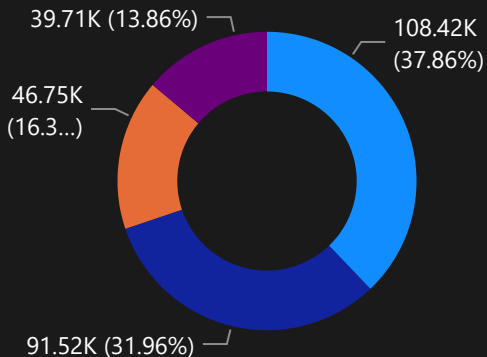
Sum of Profit by Year and Quarter



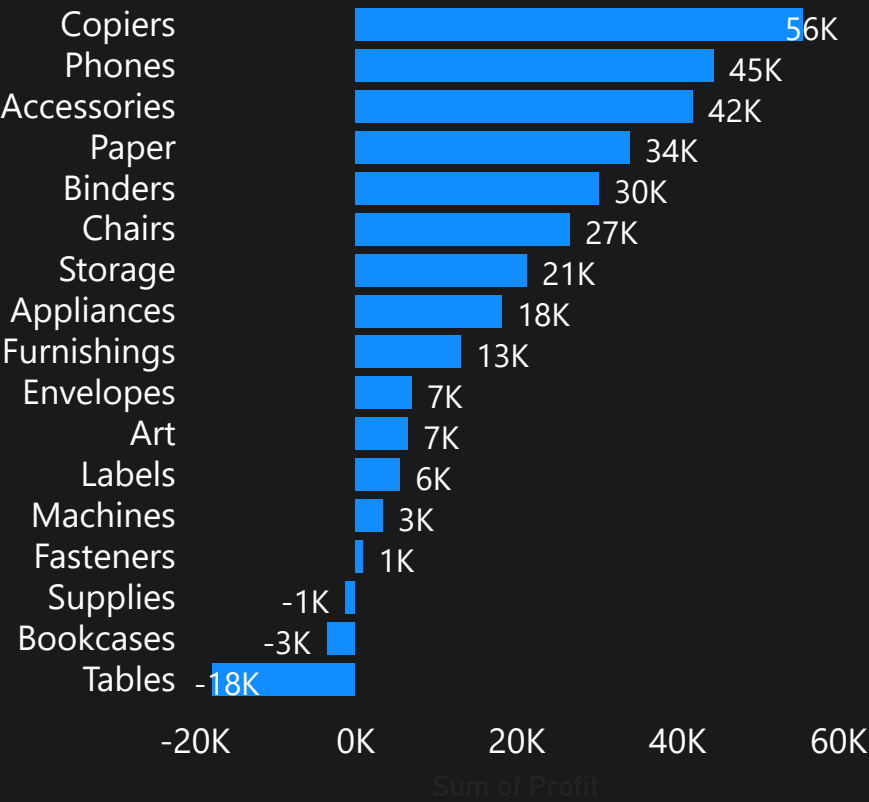
Sum of Profit by Segment



Sum of Profit by Region



Sum of Profit by Sub-Category



Sum of Profit by Category

