

Credit Card Transaction Report

Week Start Date

All

F

M

Revenue

55M

Trans Amount

45M

Total Interest

7.8M

Count

656K

Q2

Q3

Q1

Q4

Silver

Blue

Gold

Platinum

Med

unknown

Low

High

Card_Category	Sum of Revenue	Sum of Total_Trans_Amt	Sum of Interest_Earned
---------------	----------------	------------------------	------------------------

Blue	46139398	36957875	6495888
------	----------	----------	---------

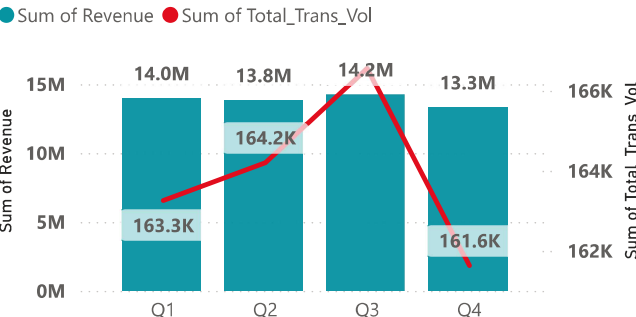
Silver	5586332	4586746	812081
--------	---------	---------	--------

Gold	2454072	2024078	373784
------	---------	---------	--------

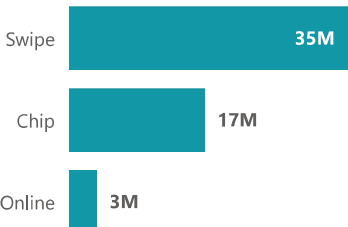
Platinum	1135608	953314	161629
----------	---------	--------	--------

Total	55315410	44522013	7843382
-------	----------	----------	---------

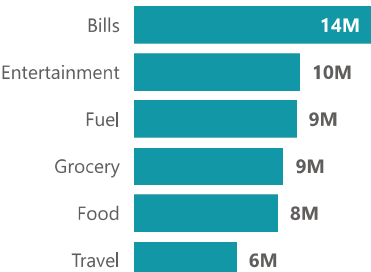
QTR Revenue and TotalTrans Count



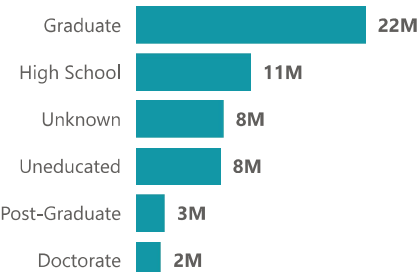
Revenue by Card Category



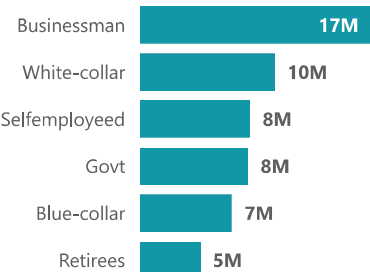
Revenue by Expenditure Type



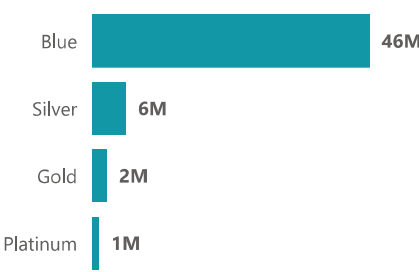
Revenue by Education Level



Revenue by Customer Job



Revenue by Card Category



Credit Card Customer Report

Week Start Date

All

F

M

Revenue

55M

Income

576M

Total Interest

7.8M

CSS

3.19

Q2

Q3

Q1

Q4

Silver

Blue

Gold

Platinum

M

F

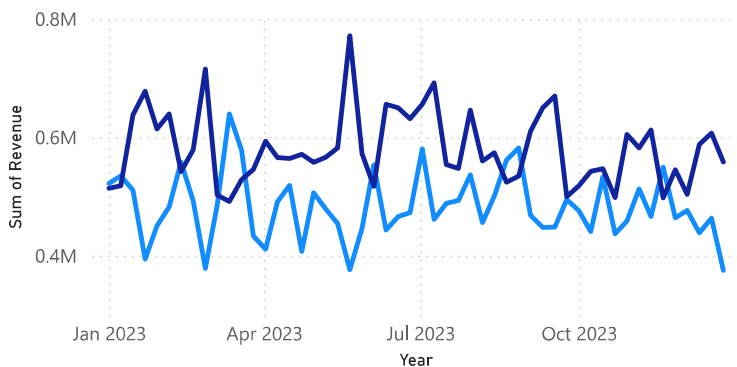
Med

unknown

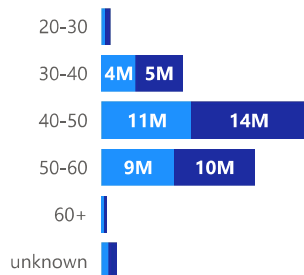
Low

High

Revenue by Week

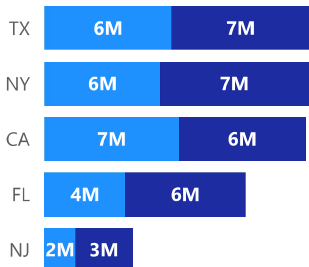


Revenue by Age Group

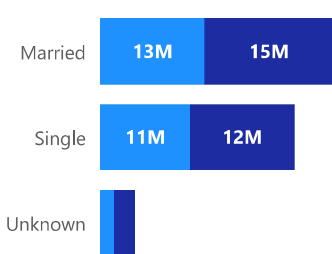


Customer_Job	Sum of Revenue	Sum of Interest_Earned	Sum of Income
Blue-collar	6904279	952801	72262158
Businessman	17387832	2539390	186959919
Govt	8111701	1160016	88773989
Retirees	4535184	630359	48675030
Selfemployed	8261758	1119742	75313288
White-collar	10114656	1441074	103930055
Total	55315410	7843382	575914439

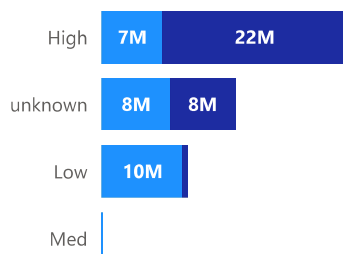
Top 5 States



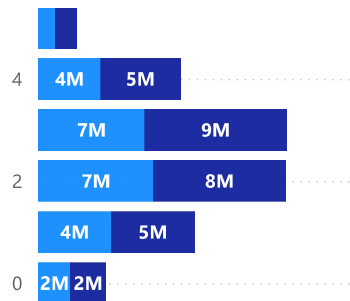
Marital Status



Revenue by Income



Revenue by Dependent



Education Level

