

# Uber Analytics Dashboard

Quick Business Overview

Data Range: Jan 2025 – Dec 2025



148,767

Booking Count



₹ 51,846,183

Revenue



37,427

Cancelled Booking



4.3

Average Rating



Home



Overview



Vehicle



Revenue

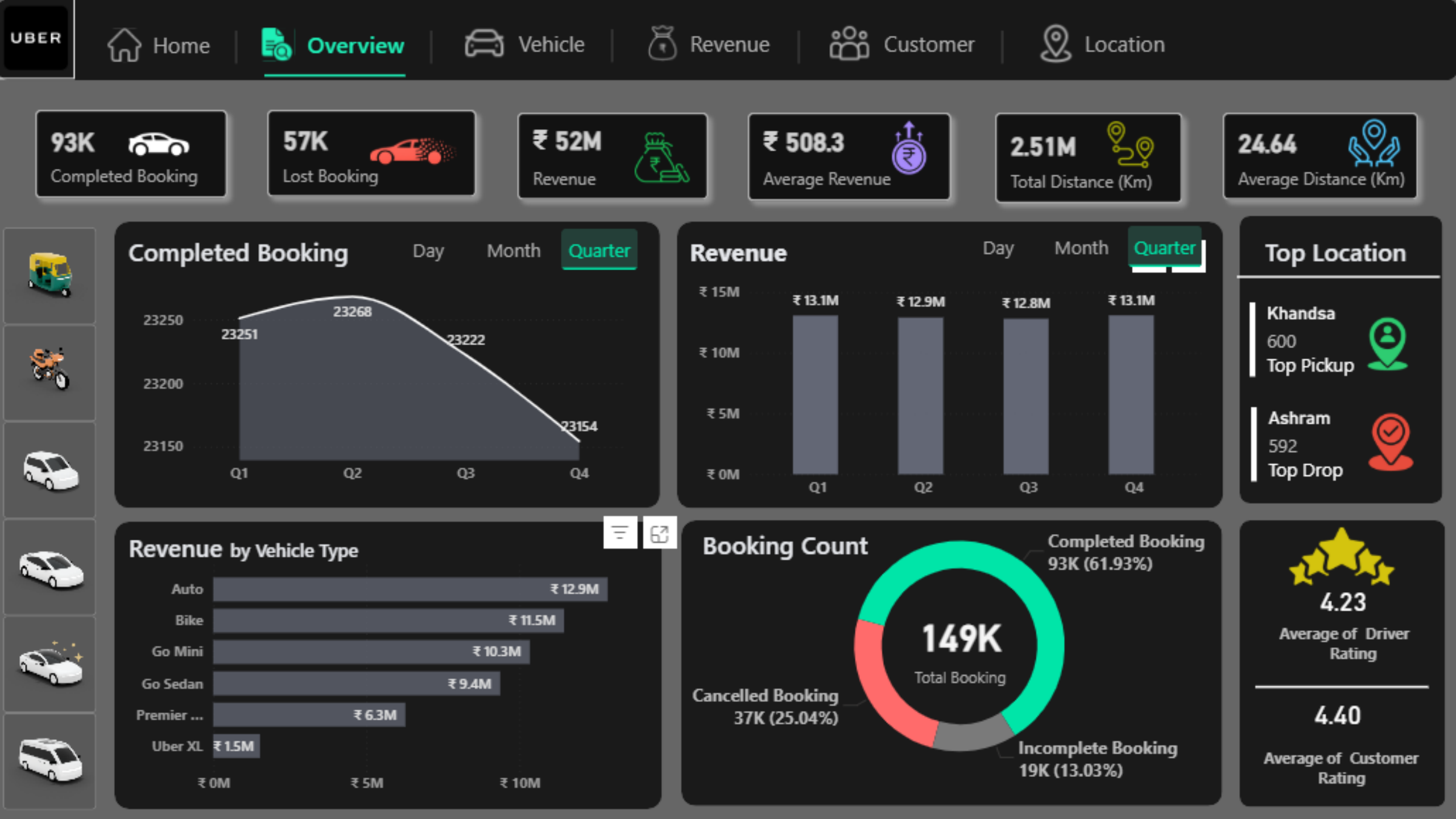


Customer



Location





Top Location

Khandsa

600

Top Pickup

Ashram

592

Top Drop

Revenue by Vehicle Type

Auto

₹ 12.9M

Bike

₹ 11.5M

Go Mini

₹ 10.3M

Go Sedan

₹ 9.4M

Premier ...

₹ 6.3M

Uber XL

₹ 1.5M

₹ 0M

₹ 5M

₹ 10M

Booking Count

Completed Booking

93K (61.93%)

Cancelled Booking

37K (25.04%)

Incomplete Booking

19K (13.03%)

149K

Total Booking

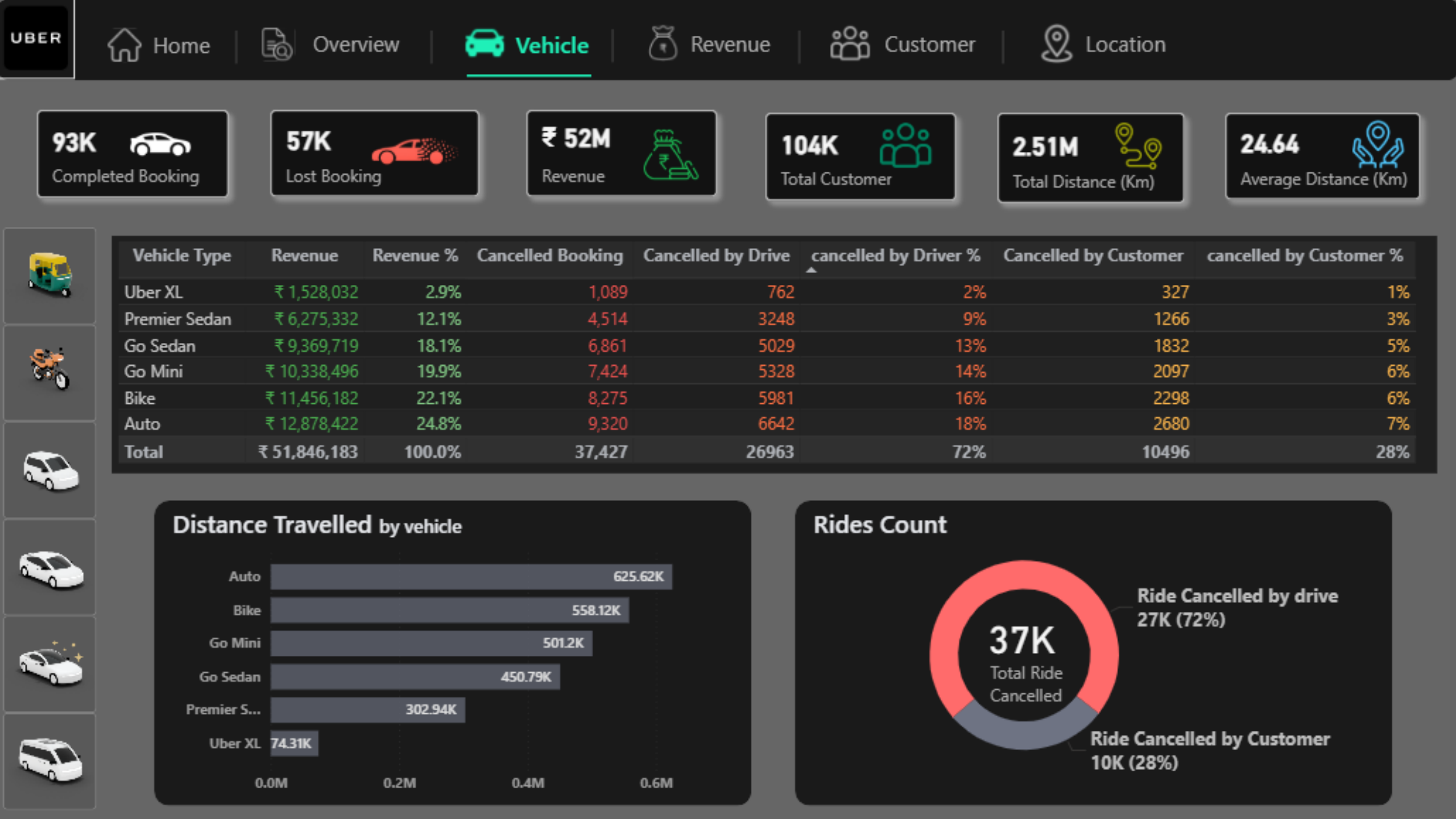
4.23

Average of Driver Rating

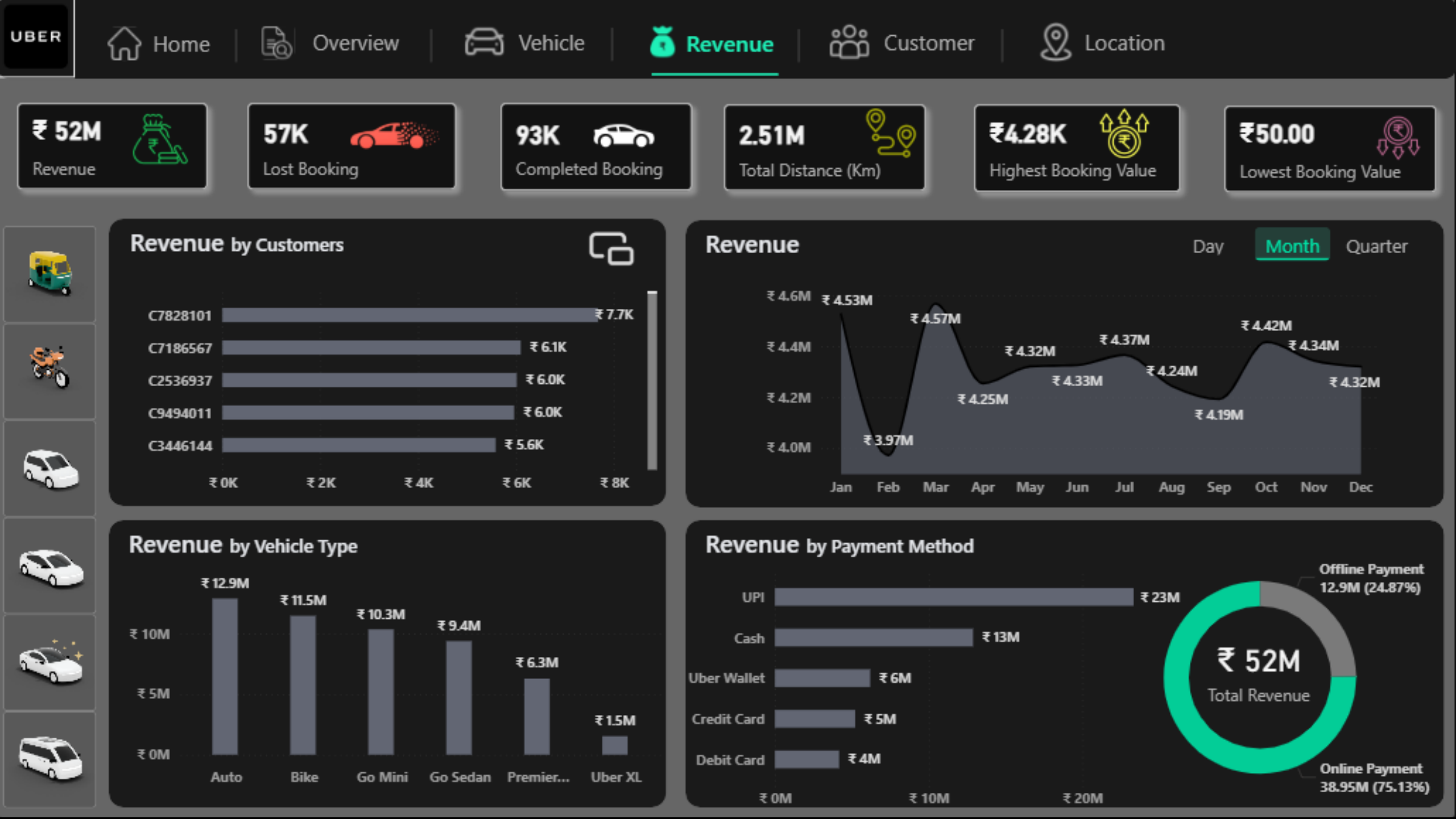
4.40

Average of Customer Rating









Revenue by Vehicle Type

₹ 12.9M

₹ 11.5M

₹ 10.3M

₹ 9.4M

₹ 6.3M

₹ 1.5M

₹ 10M

₹ 5M

₹ 0M

Auto

Bike

Go Mini

Go Sedan

Premier...

Uber XL

Revenue by Payment Method

UPI

Cash

Uber Wallet

Credit Card

Debit Card

₹ 23M

₹ 13M

₹ 6M

₹ 5M

₹ 4M

₹ 0M

₹ 10M

₹ 20M

₹ 52M

Total Revenue

Offline Payment

12.9M (24.87%)

Online Payment

38.95M (75.13%)



