

Credit Card Transaction Report

week_start_date

All

Medium

Low

High

Q4

Q3

Q2

Q1

F

M

Silver

Blue

Gold

Platinum

Total Int.

7.8M

Transaction Ct.

656K

Transaction Amt.

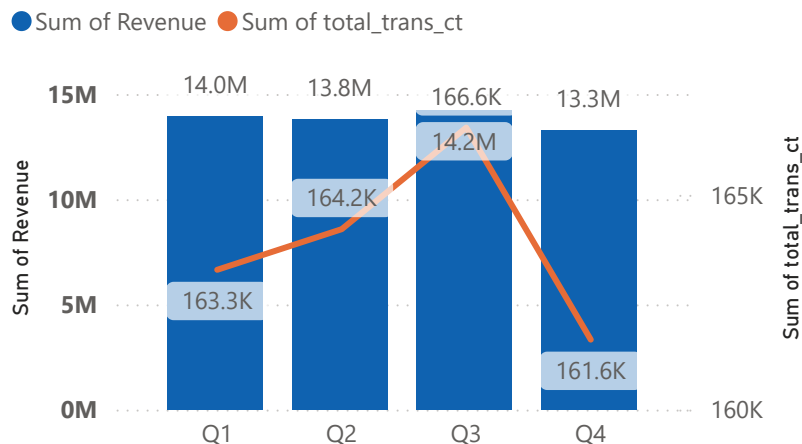
45M

Revenue

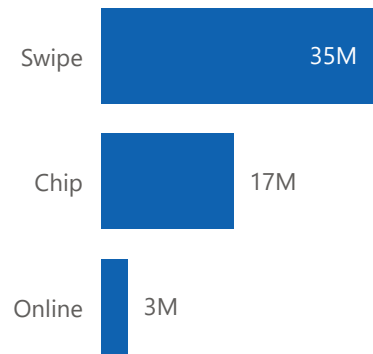
55M

card_category	Sum of Revenue	Sum of total_trans_amt	Sum of interest_earned
Blue	46139398	36957875	6495888
Silver	5586332	4586746	812081
Gold	2454072	2024078	373784
Platinum	1135608	953314	161629
Total	55315410	44522013	7843382

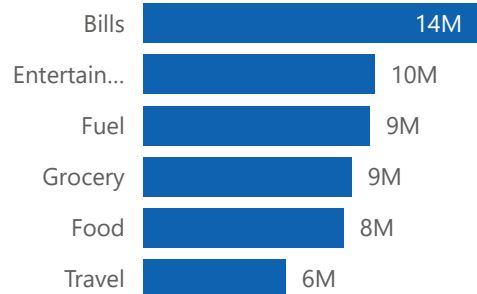
Sum of Revenue and Sum of total_trans_ct by qtr



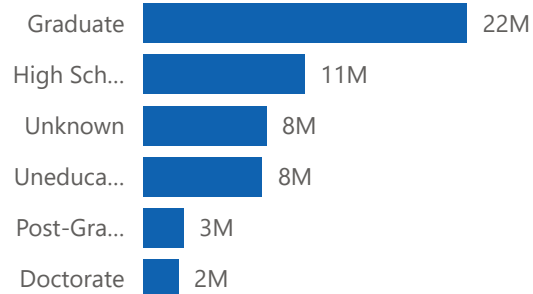
Revenue by Use Chip



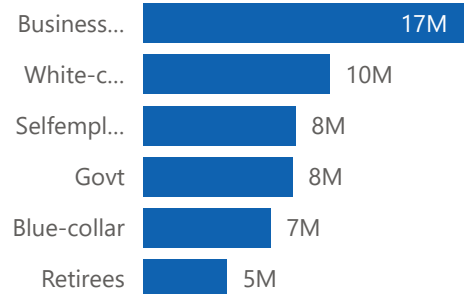
Revenue by Expenditure Type



Revenue by Education Level



Revenue by Customer Job



Revenue by Card Category

