

blinkit

India's Last Minute App

Filter Panel

Outlet Location T...

All

Outlet Size

All

Item Type

All



\$1.20M

TOTAL SALES



\$141

AVERAGE REVENUE PER SALE



8,523

#ITEMS



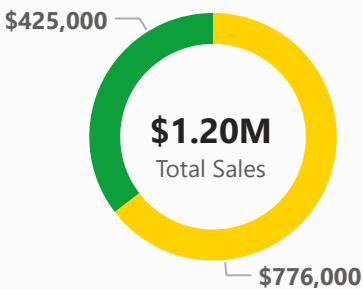
3.9

AVERAGE RATING



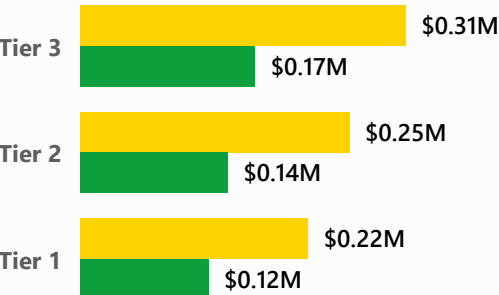
Item Fat Content Metrics

Low Fat Regular

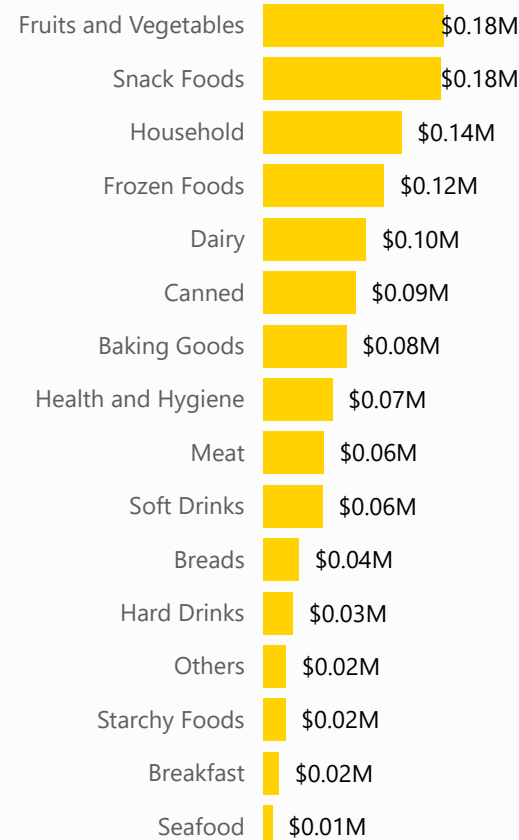


Fat By Outlet

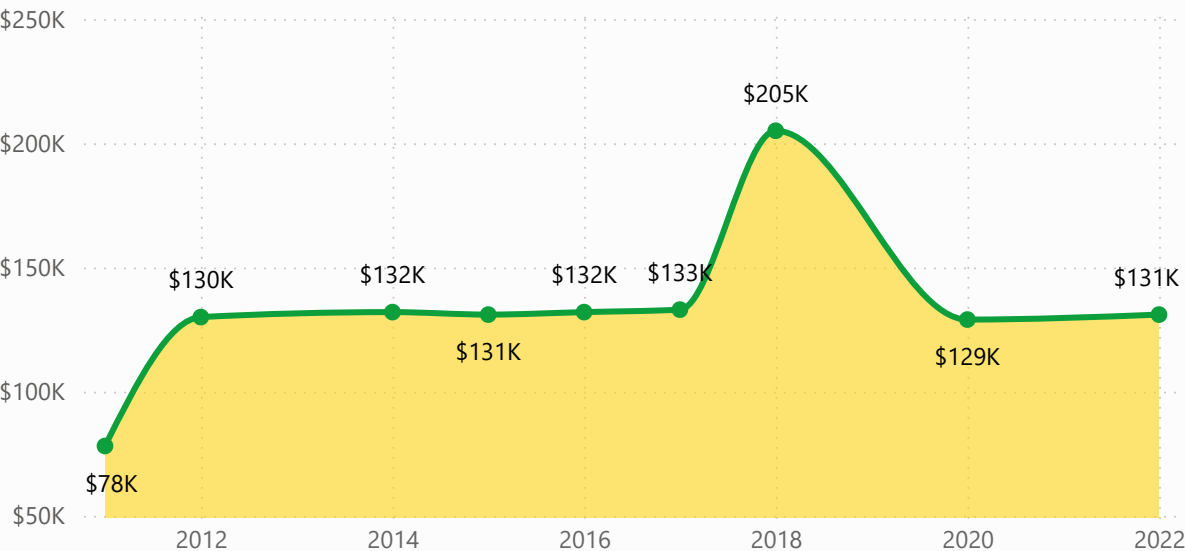
Low Fat Regular



Item Type Metrics

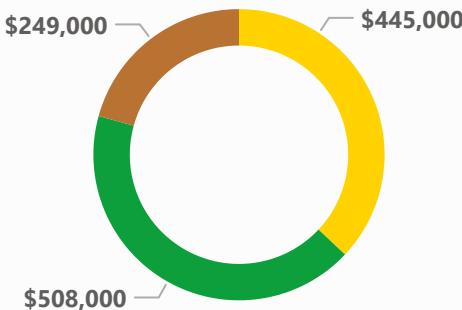


Outlet Establishment

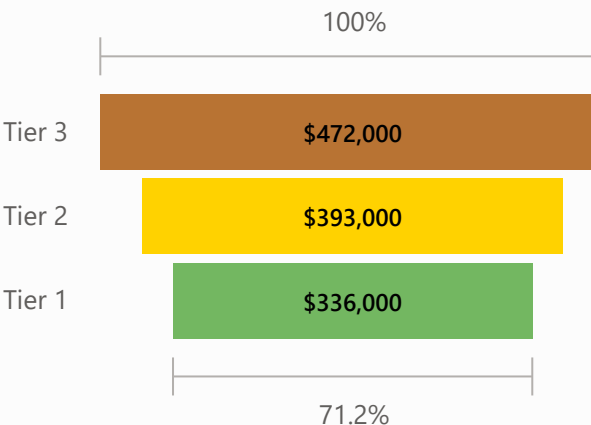


Outlet Size

Small Medium High



Outlet Location Tier



Outlet Type

Outlet Type	Total Sales	#Items	Avg Sales	Avg Rating	Item Visibility
Grocery Store	\$151.94K	1,083	\$140	3.93	0.10
Supermarket Type1	\$787.55K	5,577	\$141	3.92	0.06
Supermarket Type2	\$131.48K	928	\$142	3.93	0.06
Supermarket Type3	\$130.71K	935	\$140	3.91	0.06