



Overall



Vehicle
Type



Revenue



Cancellation



Ratings

Date

7/1/2024



7/30/2024



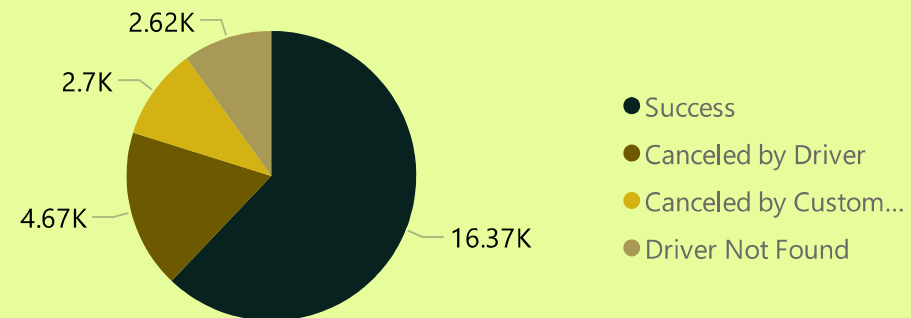
Total Bookings

26.35K

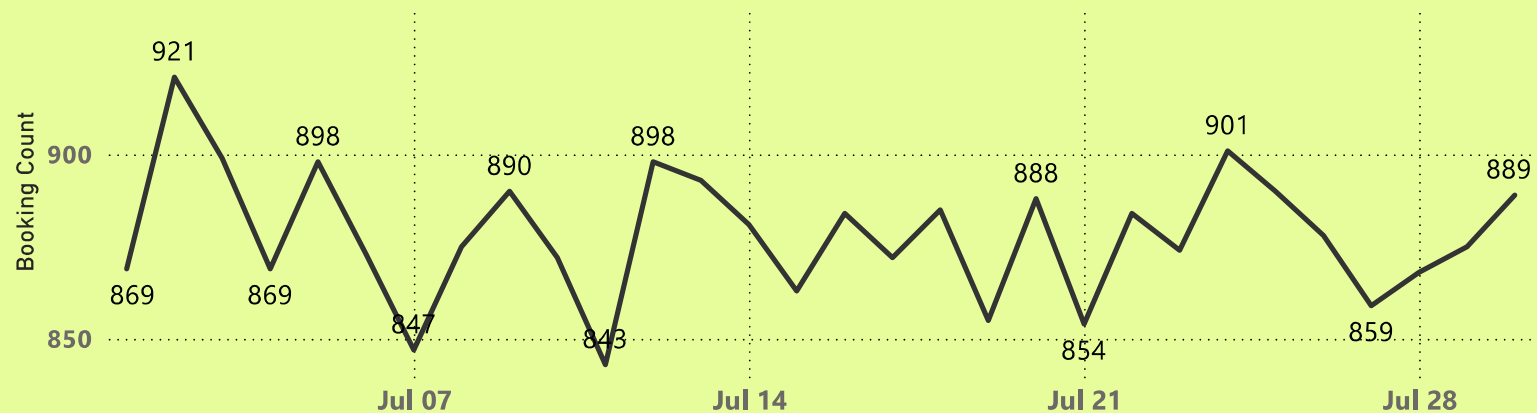
Booking Value

8.9M

Booking Status Breakdown



Ride Volume Over Time





Overall



Vehicle
Type



Revenue



Cancellation



Ratings

7/15/2024



7/30/2024



Vehicle Type	Total Booking Value	Success Booking Value	Avg. Distance Travelled	Total Distance Travelled
 Prime Sedan	1.18M	746.31K	24.65	32.31K
 Prime SUV	1.10M	661.68K	24.67	29.62K
 Prime Plus	1.04M	636.67K	24.87	29.57K
 Mini	1.06M	648.45K	24.59	28.87K
 Auto	1.10M	708.23K	10.04	12.66K
 Bike	1.04M	672.80K	25.85	32.78K
 E-Bike	1.15M	727.20K	25.46	34.58K



Overall



Vehicle
Type



Revenue

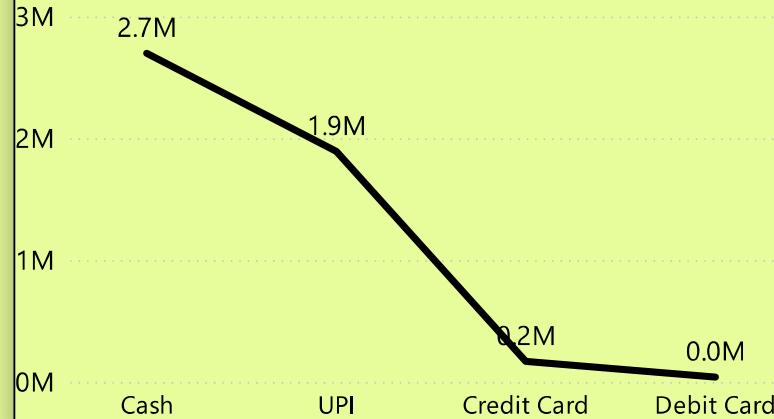


Cancellation




Ratings

Revenue By Payment Method



Top 3 Customers



Date

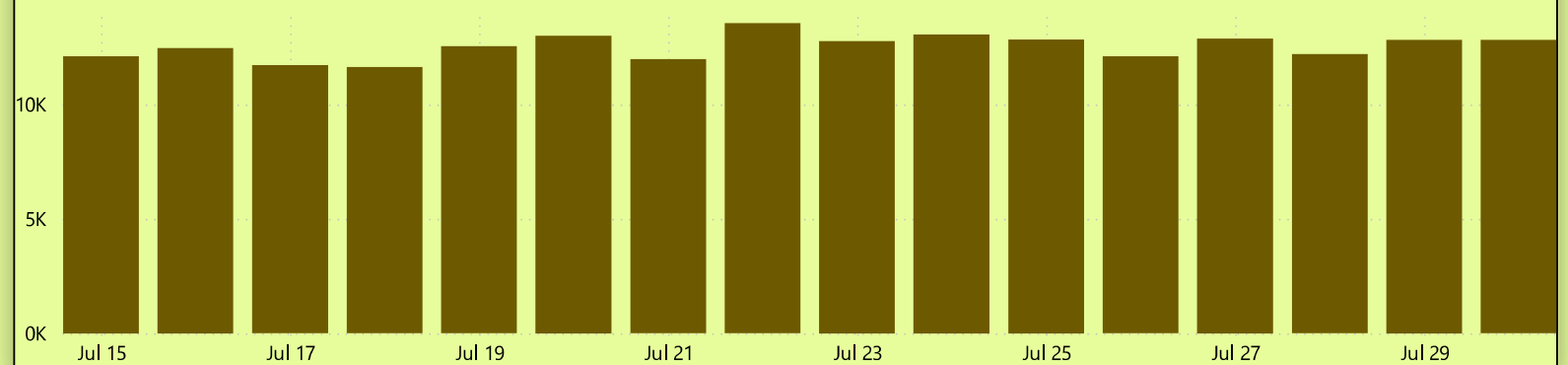
7/15/2024



7/30/2024



Total Ride Distance By Day





Overall



Vehicle
Type



Revenue



Cancellation



Ratings

Date

7/15/2024



7/30/2024



Total Bookings

14.02K

Total Bookings

8761

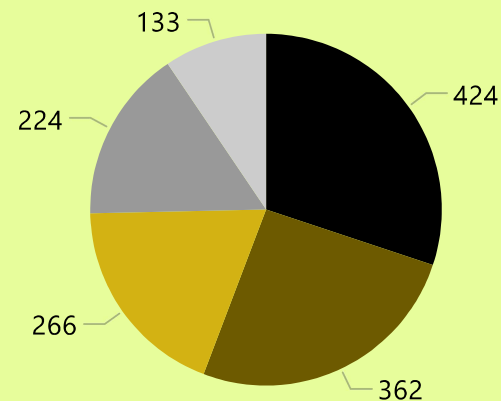
Canceled Bookings

3868

Booking Value

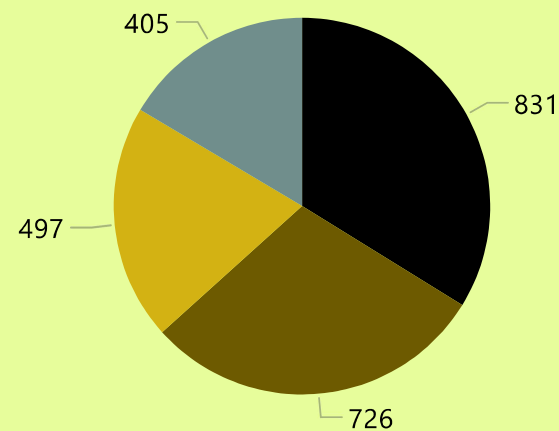
4.80M

Cancellation By Customer



- Driver is not moving
- Driver asked to cancel
- Change of plans
- AC is Not working
- Wrong Address

Cancellation By Driver



- Personal & Car related
- Customer related issues
- Customer was courteous
- More than permitted



Overall



Vehicle
Type



Revenue



Cancellation



Ratings

Date

7/15/2024



7/30/2024



Driver Ratings

Prime Sedan	Prime SUV	Prime Plus	Mini	Auto	Bike	E-Bike
4.01	4.04	4.03	3.99	3.99	3.98	4.01

Customer Ratings

Prime Sedan	Prime SUV	Prime Plus	Mini	Auto	Bike	E-Bike
4.00	3.98	4.01	4.00	4.01	3.99	3.98