



SALES DASHBOARD

SUPERMARKET SHOP

SALE TYPE

All

PAYMENT MODE

All



LeaneXcel
Solutions

YEAR

☐ 2021

☐ 2022

TOTAL SALES

401K



TOTAL PROFIT

69K



PROFIT %

21%



TOP
PRODUCT

132 Ft

23K



TOP
CATEGORY

95K



MONTH

☐ January

☐ February

☐ March

☐ April

☐ May

☐ June

☐ July

☐ August

☐ September

☐ October

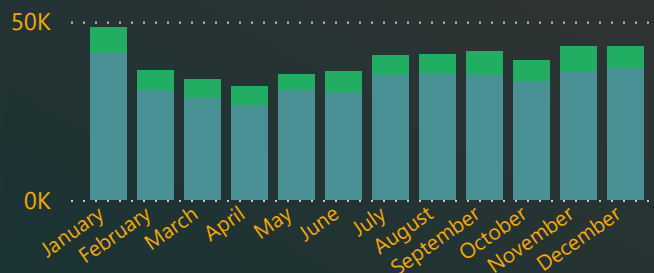
☐ November

☐ December

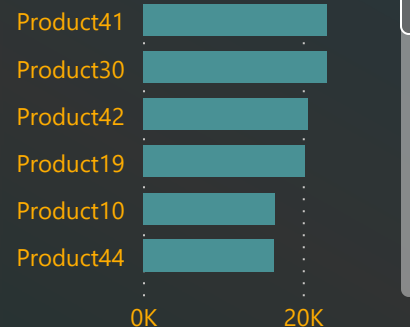


MONTHLY

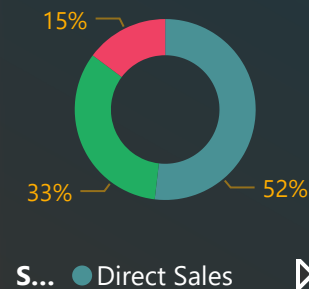
Sum of Total Selling Value Profit



PRODUCT



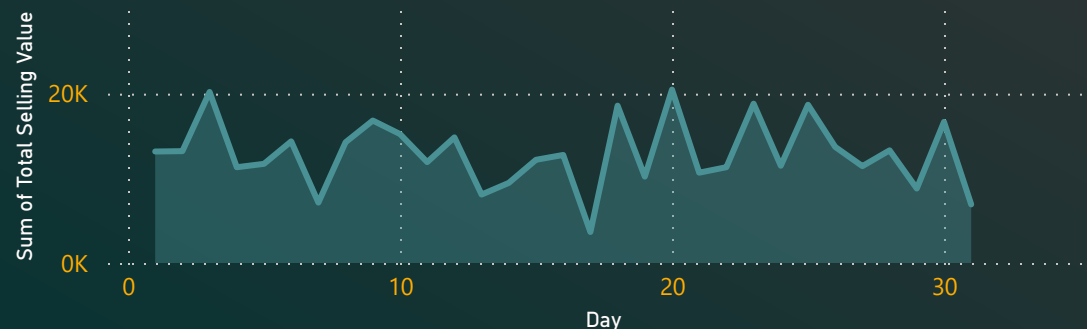
SALES TYPE



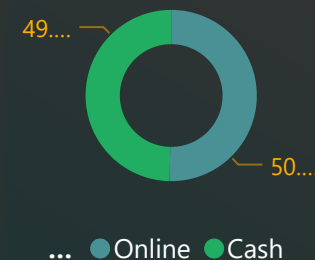
S... Direct Sales



DAILY



PAYMENT MODE



... Online Cash



CATEGORY

