

Credit Card Transaction Report

Q4 Q3 Q2 Q1

Week_Start_Date

All

Total revenue

55.3M

Total Interest

8M

Trans Amount

44.5M

Trans count

655.7K

Silver

Blue

Gold

Platinum

F

M

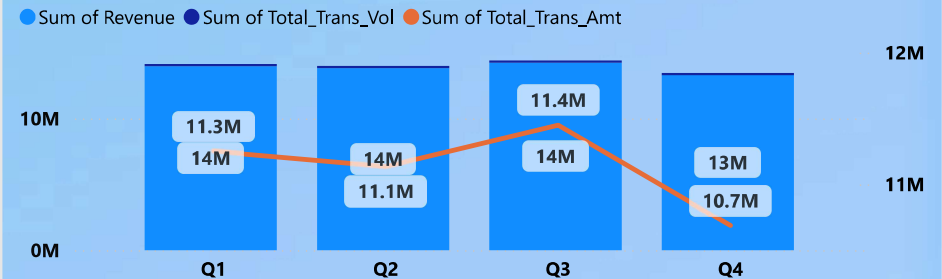
Medium

Low

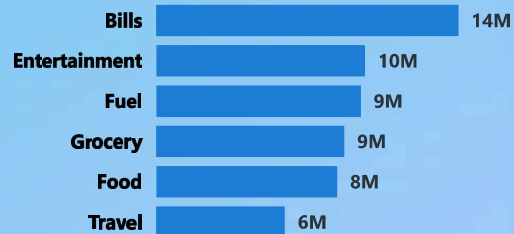
High

Card_Category	Sum of Revenue	Sum of Interest_Earned	Sum of Annual_Fees
Blue	46139397.7	6495888	2685635
Gold	2454072.2	373784	56210
Platinum	1135608.1	161629	20665
Silver	5586332.3	812081	187505
Total	55315410.2	7843382	2950015

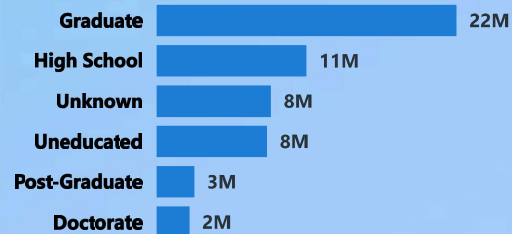
Qtr Revenue & Transaction Count



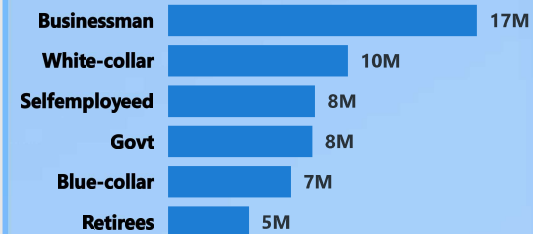
Revenue by Exp Type



Revenue by Education



Revenue by Customer Job



Customer Acq Cost

