

amazon.com

Year wise Sale | Amazon Global Dashboard

2012

2013

2014

2015

Sales Projection

12.64M

Product Unit

3788

KPI

178K

Return

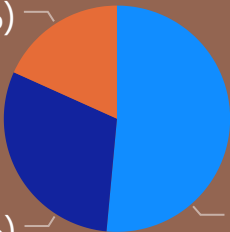
1464

Sales By Segment

2.31M (18.27%)

3.82M (30.25%)

6.51M (51.4...)



Segment ● Consumer ● Corporate ● Home Of...

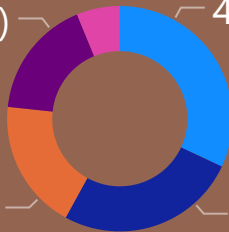
Sales By Market

2.16M (17....)

2.36M (18.7%)

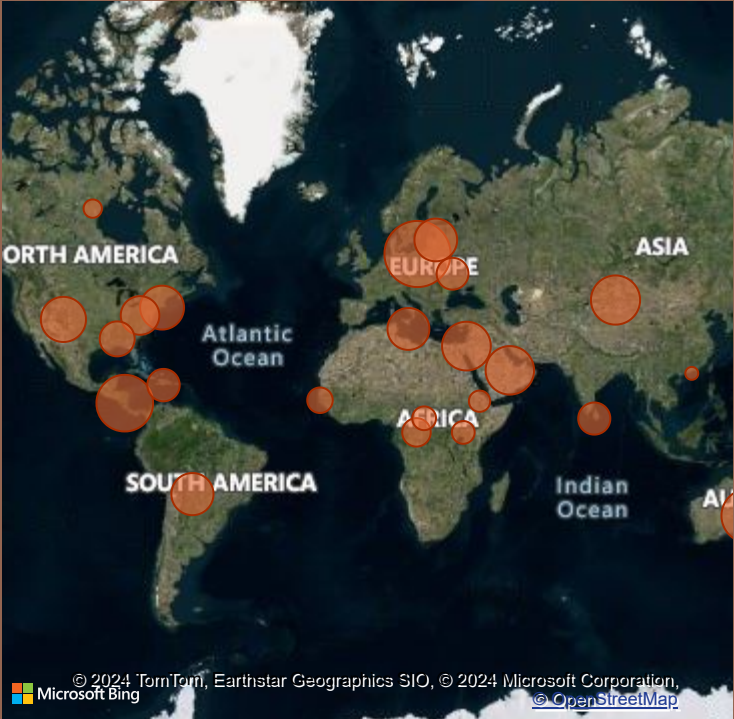
4.04M (31.9...)

3.29M (26%)

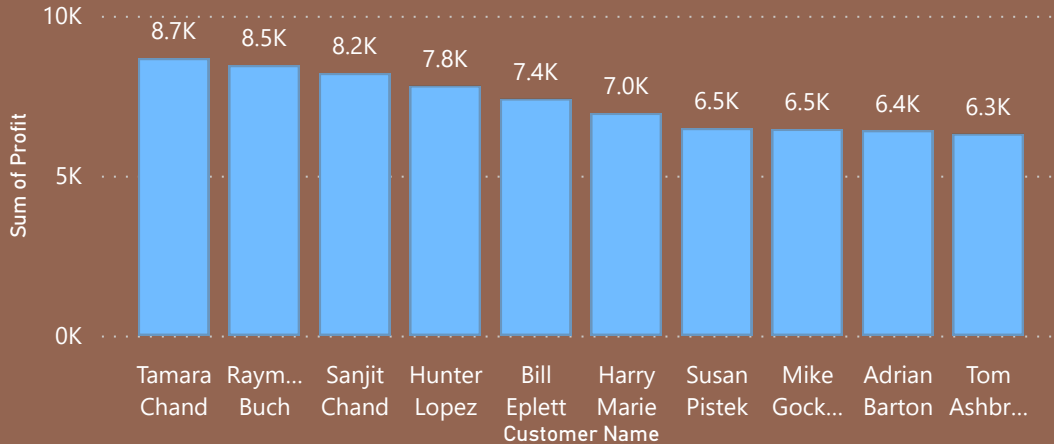


Market ● Asia Pacific ● Europe ● USCA ▶

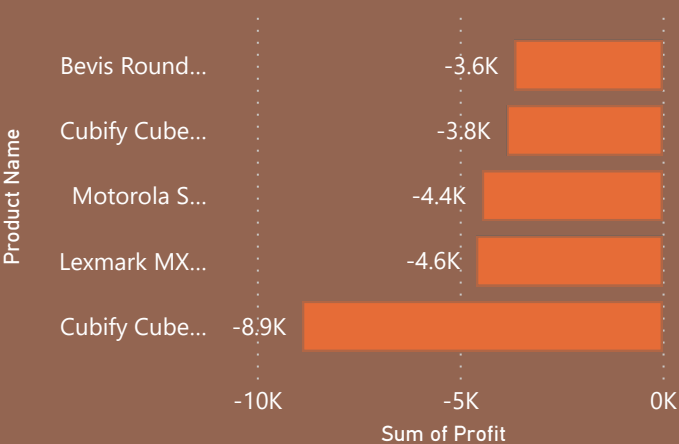
Sum of Sales by Region



Profit By Customer Name



Bottom 5 Profit By Product



Top 5 Profit By Product

