

Controls

Data source

coingecko

Coins to fetch

50

200

250

Export current data to Excel

Show SQLite snapshots

Alpha Terminal

Clean, investor-ready analytics • 6 modules • live market data • Alpha-grade insights

Live feed

KPI + Charts

Focused on 6 investor requirements

Exported: exports/crypto_export_20251223_141509.xlsx (engine=xlsxwriter)

Budget KPIs

0-5 Top 10

Top Increase (1h)

Prefix + Working Hours

Compare 2 Coins

Liquidity Pie

1) Budget KPIs (price range slicer)

Investor wants maximum profit with low budget -> show the coin with the least average downfall in the selected price range.

Price ranges (\$)

\$0.5 - \$5

\$5 - \$50

Coin Name

BlackRock USD Institutional Digital Liquidity Fund

Best in selected range

Symbol

BUIDL

Ticker

Current Price

\$1.00

USD

Avg Downfall %

0.00%

Avg([1h],[24h],[7d])

Coins Considered

84

Records in selection

	coin_name	coin_symbol	price	pct_1h	pct_24h	pct_7d	avg_downfall_pct	volume_24h	market_cap
59	BlackRock USD Institutional Digital Liquid	BUIDL	1	0	0	0	0	0	1744654882

Controls

Data source

coingecko

Coins to fetch

50

200

250

Export current data to Excel

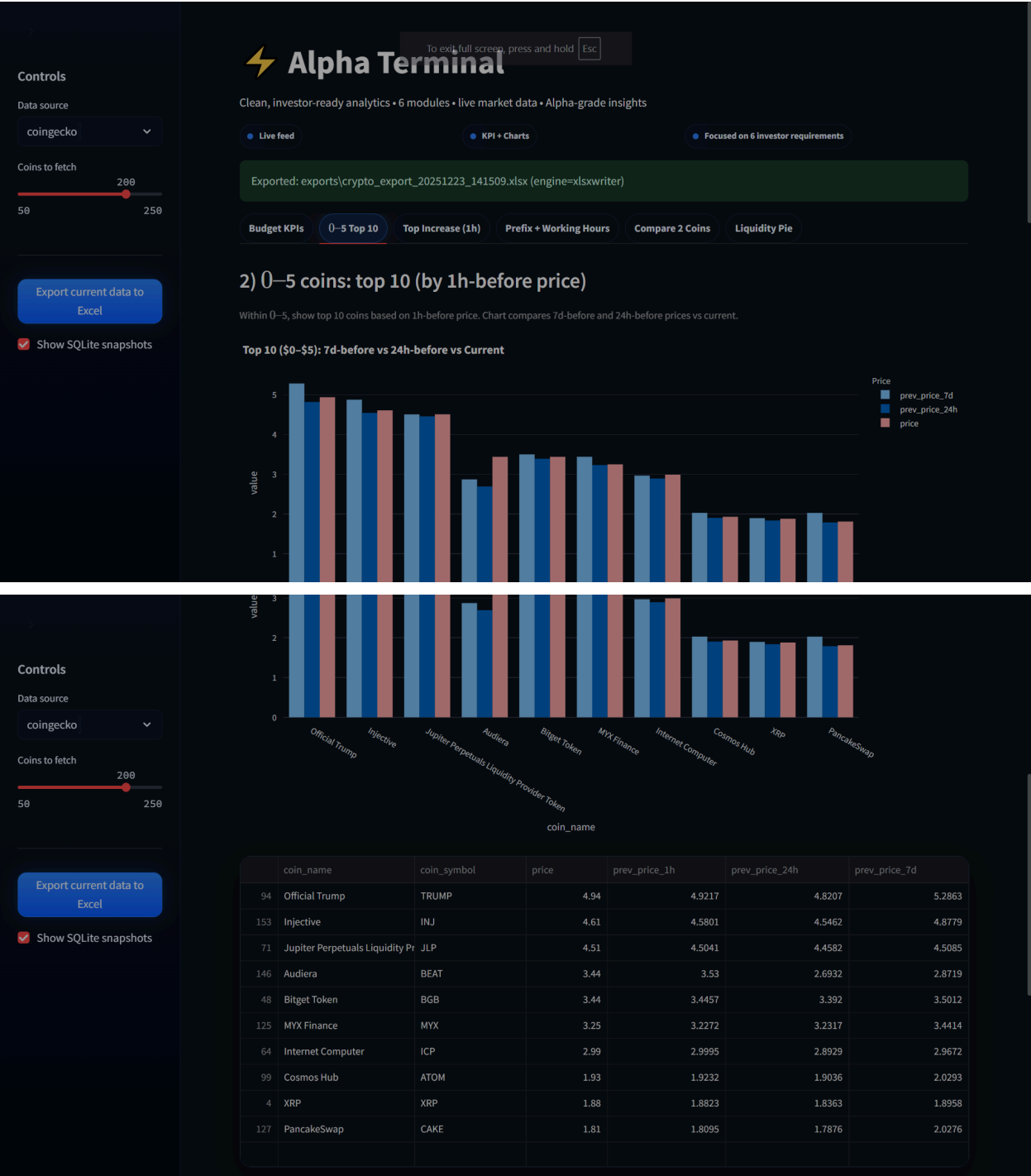
Show SQLite snapshots

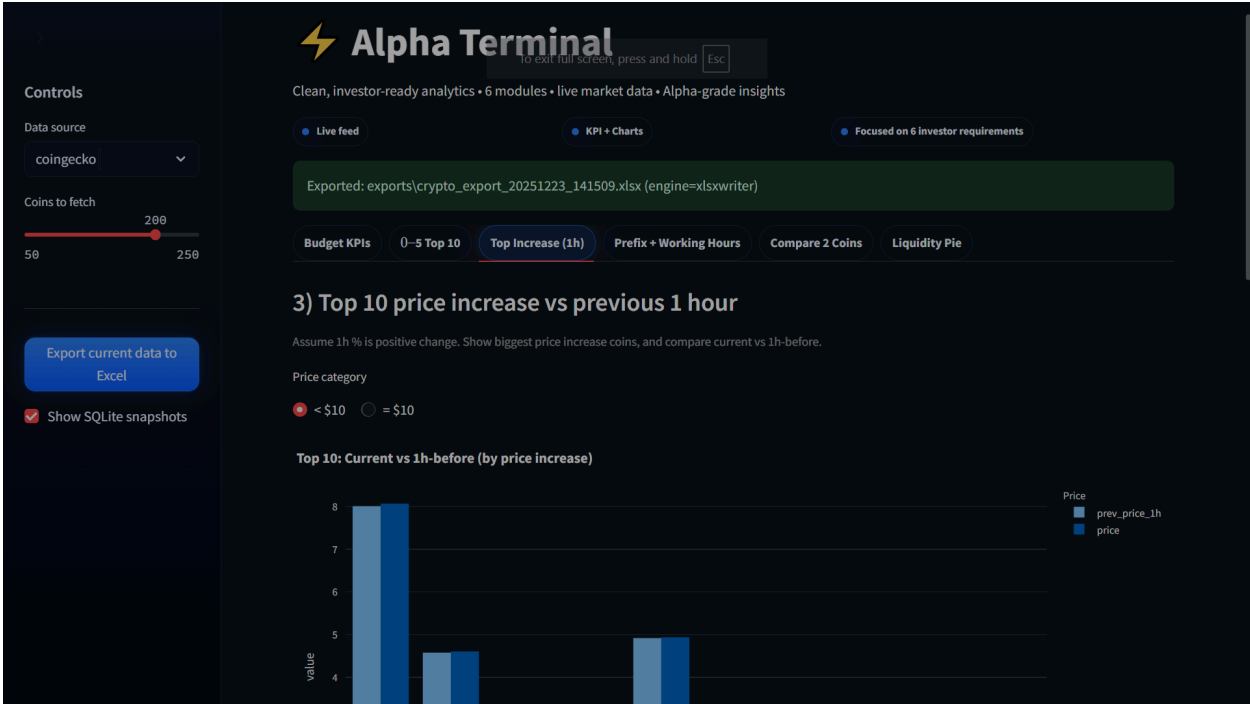
70	Global Dollar	USDG	0.9996	-0.0003	-0.0267	-0.0202	0.0157	34819038	1514936616
46	USD1	USD1	0.9988	0.0127	-0.0062	-0.0298	0.0162	361133450	2751639517
19	Binance Bridged USDT (BNB Smart Chain)	BSC-USDT	0.9992	0.0011	-0.0129	-0.0385	0.0175	1046345012	8979533689
65	syrupeUSDC	SYRUPUSDC	1.14	-0.0159	-0.0083	0.0371	0.0204	18290374	1613717582

SQLite Recent Snapshots

This shows any logged snapshots stored by your logger.py pipeline.

	ts	coin_id	coin_name	coin_symbol	price	pct_1h	pct_24h	pct_7d	volume_24h	market_cap	circul
0	2025-12-23T08:44:28Z	bitcoin	Bitcoin	BTC	87546	0.0949	-2.3178	1.7546	49647291889	1747999417118	
1	2025-12-23T08:44:28Z	ethereum	Ethereum	ETH	2967.24	0.1309	-2.3276	1.4594	21296219715	358153576833	11
2	2025-12-23T08:44:28Z	tether	Tether	USDT	0.9994	0.0066	-0.0144	-0.0521	67116578896	186795643207	18690
3	2025-12-23T08:44:28Z	binancecoin	BNB	BNB	849.37	0.0138	-1.8887	-1.1804	1168022952	116982216181	
4	2025-12-23T08:44:28Z	ripple	XRP	XRP	1.88	-0.118	-2.3748	-0.827	2560473012	113843761093	
5	2025-12-23T08:44:28Z	usd-coin	USDC	USDC	0.9998	0.0109	0.0018	-0.0084	19968232228	77067956947	7706
6	2025-12-23T08:44:28Z	solana	Solana	SOL	124.46	0.2163	-1.9401	-1.0187	3716755376	70010775235	56
7	2025-12-23T08:44:28Z	tron	TRON	TRX	0.2841	0.1623	-1.0911	1.7825	538068919	26902009553	946
8	2025-12-23T08:44:28Z	staked-ether	Lido Staked Ether	STETH	2967.87	0.1466	-2.3441	0.7335	101545786	26079030885	
9	2025-12-23T08:44:28Z	dogecoin	Dogecoin	DOGE	0.1305	0.0743	-1.7172	0.4036	1048500466	21920105866	16790
10	2025-12-23T08:44:28Z	figure-heloc	Figure Heloc	FIGR_HELOC	1.036	None	-0.3676	0.401	40833245	14818159590	143





Exported: exports\crypto_export_20251223_141509.xlsx (engine=xlsxwriter)

Budget KPIs

0-5 Top 10

Top Increase (1h)

Prefix + Working Hours

Compare 2 Coins

Liquidity Pie

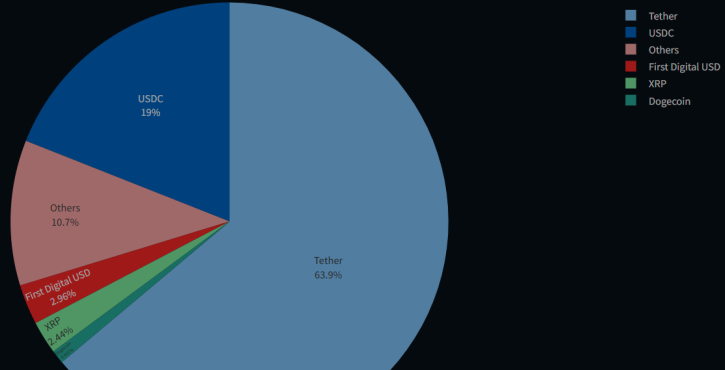
6) Liquidity pie: Top 5 coins share + Others

Slicer: 0-50 or >\$50 (based on price). Pie chart uses Volume(24h) as liquidity.

Price category

☒ 0-50 ☐ >\$50

Liquidity Share (Volume 24h)



Controls

Data source

coingecko

Coins to fetch

50 200 250

Export current data to
Excel

☒ Show SQLite snapshots