

# CORONAVIRUS (COVID-19) IMPACT PLANNING REPORT

Citrus County, FL

Geography: County



160,180

Population

2.16

Avg Size Household

72,680

Households

59.5

Median Age

\$49,383

Median Household Income

\$229,490

Median Home Value

90

Housing Affordability

96%

Internet at Home

## POPULATION AND BUSINESSES



153,473

Daytime Population



5,027

Total Businesses



40,645

Total Employees

## POVERTY



9,390

Households Below the Poverty Level



7,857

Households Receiving Food Stamps/SNAP

## AT RISK POPULATION



23,317

Households With Disability



63,376

Population 65+

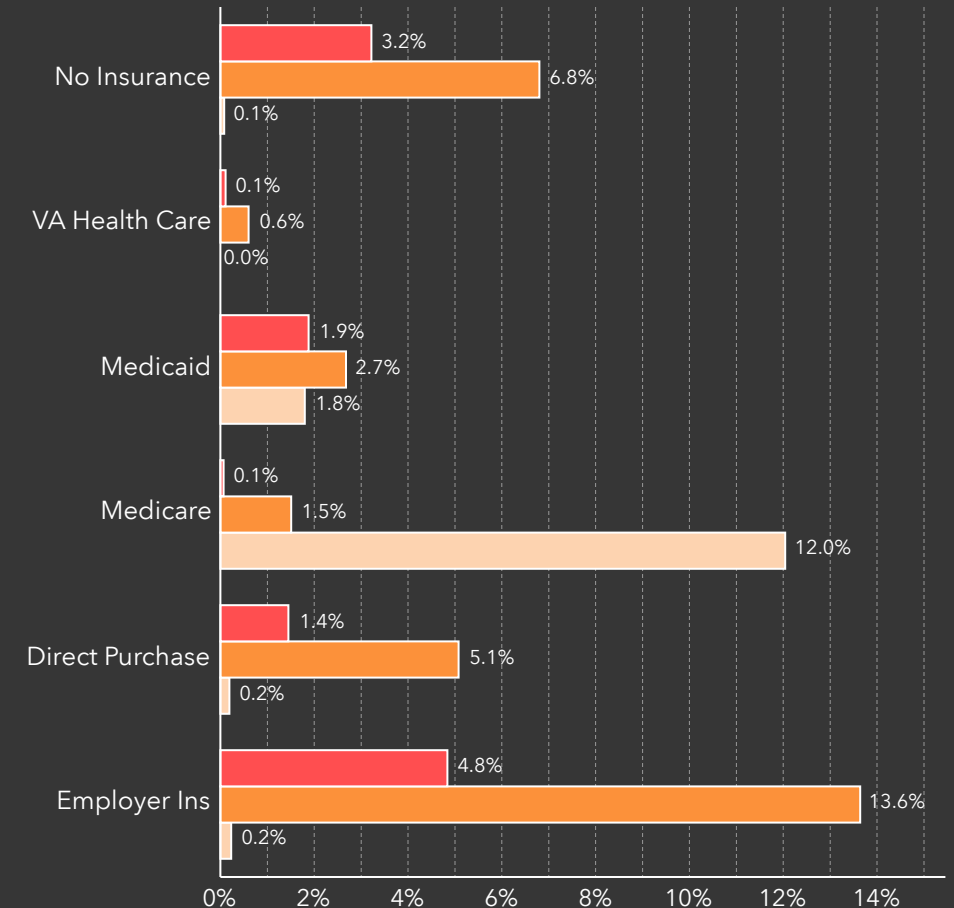


2,764

Households Without Vehicle

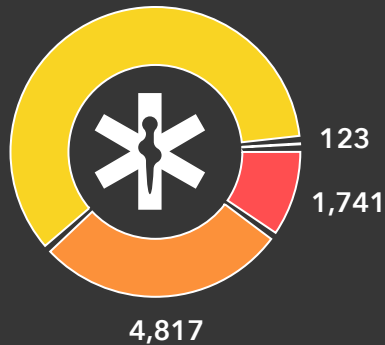
## HEALTH INSURANCE COVERAGE (ACS)

■ Pop 19-34 ■ Pop 35-64 ■ Pop 65+



## POPULATION NO HEALTH INSURANCE (ACS)

10,176



■ 0-18 ■ 19-34 ■ 35-64 ■ Age 65+

LANGUAGE (ACS)	Age 5-17	18-64	Age 65+	Total
English Only	16,749	69,377	51,101	137,227

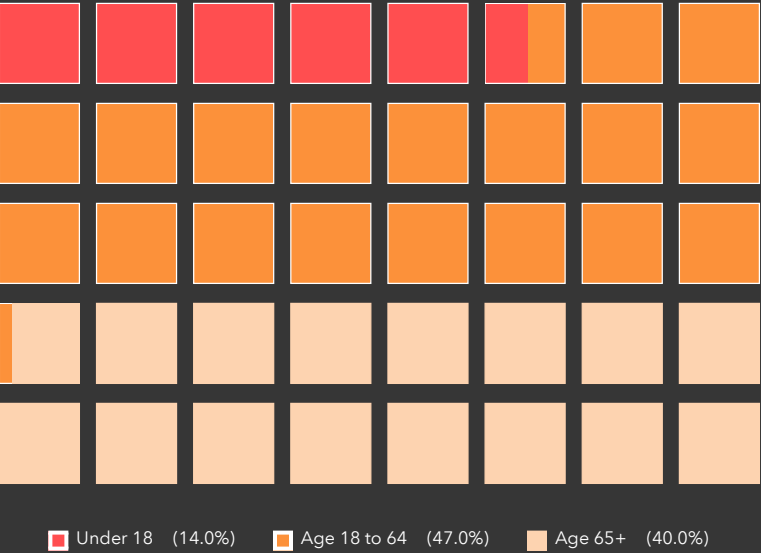
Spanish	657	3,006	1,484	5,147
Spanish & English Well	657	2,436	1,238	4,331
Spanish & English Not Well	0	308	155	463

Indo-European	72	1,084	1,309	2,465
Indo-European & English Well	72	1,026	1,210	2,308
Indo-Euro & English Not Well	0	58	99	157

Asian-Pacific Island	88	822	728	1,638
Asian-Pacific Isl & English Well	88	822	630	1,540
Asn-Pacific Isl & English Not Well	0	0	98	98

Other Language	16	97	69	182
Other Language & English Well	16	97	45	158
Other Lang. & English Not Well	0	0	24	24

POPULATION BY AGE



# KEY INDICATORS: IMPACT PLANNING

Citrus County, FL

160,180

Population

2.16

Avg Size Household

72,680

Households

59.5

Median Age

\$49,383

Median Household Income

\$229,490

Median Home Value

90

Housing Affordability

96%

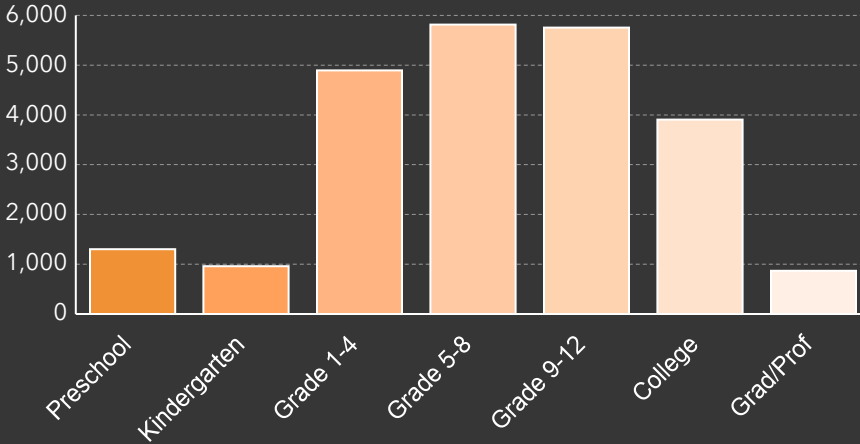
Internet at Home

POPULATION AND POVERTY STATUS (ACS)	Total
Population for whom Poverty Status is Determined	149,153
Income to Poverty Ratio <0.50	10,014
Income to Poverty Ratio 0.50-0.99	12,190
Income to Poverty Ratio 1.00-1.24	7,370
Income to Poverty Ratio 1.25-1.49	6,127
Income to Poverty Ratio 1.50-1.84	11,247
Income to Poverty Ratio 1.85-1.99	6,499
Income to Poverty Ratio 2.00+	95,706

POVERTY LEVELS (ACS)	Below	Above	Total
Total	9,390	56,453	65,843
Married Couple Families	2,097	31,004	33,101
Other Families w/Male Householder	706	1,712	2,418
Other Families w/Female Householder	1,492	4,575	6,067
Nonfamilies w/Male Householder	2,011	8,607	10,618
Nonfamilies w/Female Householder	3,084	10,555	13,639

NO HEALTH INSURANCE COVERAGE	(ACS) %	Total
Population <19	1.2%	1,741
Population Age 19-34	3.2%	4,817
Population Age 35-64	6.8%	10,176
Population Age 65+	0.1%	123

SCHOOL ENROLLMENT (ACS)



SENIOR POPULATION

