

## Standard eCommerce

- ▶ Ajax based **cart system**
- ▶ Product **Compare**
- ▶ Product **Wishlist**
- ▶ Dynamic Product **Coupon**
- ▶ Product **Featured**
- ▶ **Today's** deal
- ▶ Product **Discount**
- ▶ Product **Destroy**
- ▶ **Shipping** cost
- ▶ Product **tax**
- ▶ Product **Stock**
- ▶ **Social media** sharing
- ▶ Customer **choice option**
- ▶ Smart **checkout**

## Exclusive Multi vendor options

- ▶ Separate **vendor panel**
- ▶ **Subscription** package maintain
- ▶ **Physical** product upload
- ▶ **Digital** product upload
- ▶ Create **Coupons**
- ▶ Take **payment** from admin
- ▶ **Payment method** setup
- ▶ Vendor **profile** manage

## Social Media Options

- ▶ Facebook **Login**
- ▶ Facebook **Sharing**
- ▶ Facebook **Commenting**
- ▶ Facebook **Like**
- ▶ Disqus **Comment**
- ▶ Google plus **Login**

## 6 Types Payment options

- ▶ **Paypal** payment gateway
- ▶ **Stripe** payment gateway
- ▶ **2checkout** payment gateway
- ▶ **Voguepay** payment gateway
- ▶ **Wallet** system
- ▶ Cash on **Delivery**

# MOST POWERFUL ADMIN PANEL EVER!

## Standard eCommerce

- ▶ **Physical Product Management**
- ▶ Create product **Category**
- ▶ Create product **Subcategory**
- ▶ Create product **Brand**
- ▶ Create **Products**
- ▶ Create product **Bundle**
- ▶ **Digital Product Management**
- ▶ Create product **Category**
- ▶ Create product **Subcategory**
- ▶ Create **Products**

## Options for Product

- ▶ Create product **Coupons**
- ▶ Create product **Stock**
- ▶ Manage product **Sale**
- ▶ Manage **Support** Ticket
- ▶ Product **Compare** Report
- ▶ Create product **Discount**
- ▶ Product **Destroy**
- ▶ Manage product **Sale**
- ▶ Product **Stock Report**
- ▶ Product **Wishlist Report**

## Vendor Management

- ▶ Vendor **approve / postponed**
- ▶ **Subscription** package create
- ▶ Subscription **package** control
- ▶ Pay to **vendor**

## Customer Management

- ▶ **Edit** Customer
- ▶ **Delete** Customer

## Messaging

- ▶ **Newsletter** to Subscriber
- ▶ **Contact** Message

## Multi Purposes Email Templates

- ▶ **Password** reset mail
- ▶ **Account** approval mail
- ▶ **Membership** upgrade mail
- ▶ **Vendor** Account Opening mail
- ▶ **User** Account Opening mail
- ▶ **Admin** Account Opening mail

## Manage Blogging

- ▶ **Blog Category** Create
- ▶ **Blog** Create



## Slider Settings for Homepage

### ▶ Top Slider Management

- ▶ Simple **carousel** slider
- ▶ **Background** image change
- ▶ Set **Extra Button** on slider
- ▶ Set link on **slider**
- ▶ **Enable / Disable** option

### ▶ Layer Slider Management

- ▶ 12 Ready made slider
- ▶ Choose **slider** from demo
- ▶ Set slider **background**
- ▶ Set images, text & link
- ▶ **Enable / Disable** option

## Display Settings

- ▶ Choose Theme color

- ▶ **Logo & Favicon** upload

- ▶ **Contact** Page setup

- ▶ Choose **Fonts**

- ▶ Choose **preloaders**

- ▶ **Footer** manage

## Home page Decoration

- ▶ 2 ready made home page
- ▶ Section wise home page design
- ▶ Top slider selection
- ▶ Sidebar category selection
- ▶ Home banner upload
- ▶ Search section setup
- ▶ Parallax background upload
- ▶ Home Featured product setup
- ▶ Home Bundle product setup
- ▶ Vendor parallax upload &
- ▶ Vendor section setup on home
- ▶ Category wise product show
- ▶ Blog section setup
- ▶ Special Product show / hide
- ▶ Brand setup & Show / Hide
- ▶ Build extra Responsive page

## Set Default Images

- ▶ Default image for Product Image
- ▶ Default image for Digital Logo
- ▶ Default image for Category
- ▶ Default image for Sub category
- ▶ Default image for Brand
- ▶ Default image for Blog
- ▶ Default image for Banner
- ▶ For User profile Img
- ▶ Default image for Vendor logo
- ▶ For Vendor banner
- ▶ For Membership package
- ▶ Default image for Vendor Slider

## Activation for total system

- ▶ Enable/Disable **Physical** product
- ▶ Enable/Disable **Digital** product
- ▶ Enable/Disable **Vendor** system
- ▶ Enable/Disable **Paypal**
- ▶ Enable/Disable **Stripe**
- ▶ Enable/Disable **2checkout**
- ▶ Enable/Disable **Voguepay**
- ▶ Enable/Disable Cash on Delivery

## SEO Management

- ▶ **Keywords** and **meta tag** setup
- ▶ **Sitemap** set
- ▶ **Social Network** Reach Reporting
- ▶ **Alexa Traffic** Meter
- ▶ **Alexa** Traffic Graphs
- ▶ **Search** index

## Staff Management

- ▶ **Staff** role create
- ▶ **Staff create** according to role
- ▶ Role wise staff **permission**

## Language Setup

- ▶ Create **language**
- ▶ **Flag** upload according to **Language**
- ▶ Set **translation**

## Manage admin profile

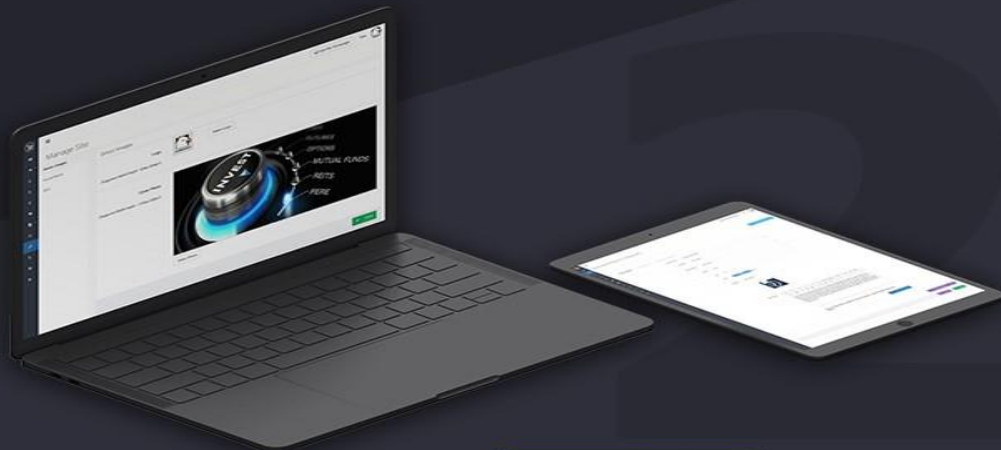
- ▶ **E-mail** change option
- ▶ **Name** change option
- ▶ **Password** change option
- ▶ **Phone number** change option



# Amazing Vendor panel

## Product Upload options

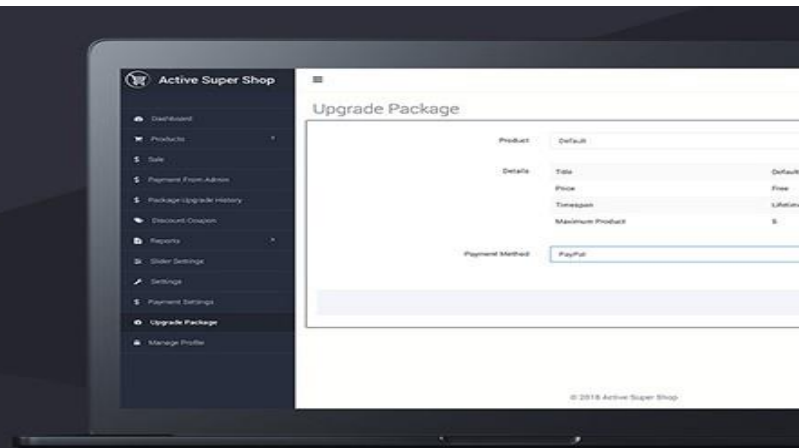
- **Physical** product upload.
- **Digital** product upload.
- Product **stock**.
- Create **coupon**.
- **Discount** set for product.



## Vendor profile settings

- **Logo & cover photo** upload.
- **Social Media** link setup.
- **Keywords** setup for SEO.






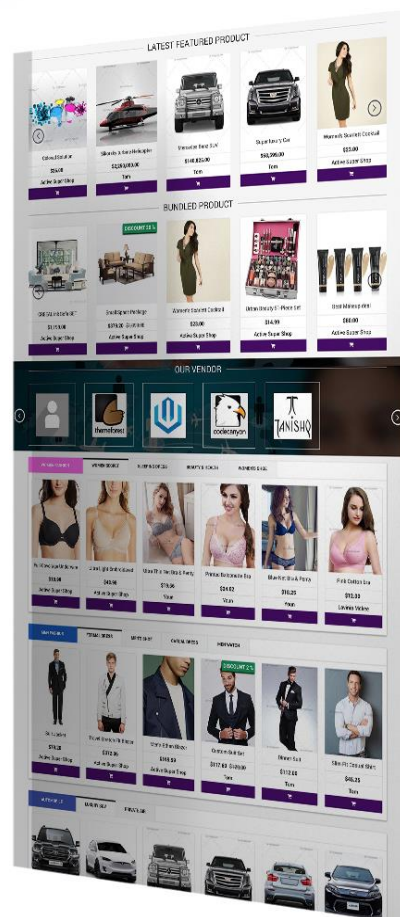
## Update subscription packages

- Set up **payment** methods at first.
- Update **subscription** package.
- Start **uploading product** according to package.

With 4 **International Payment gateways** the vendor can take the Payment from admin



2



HOME : 01

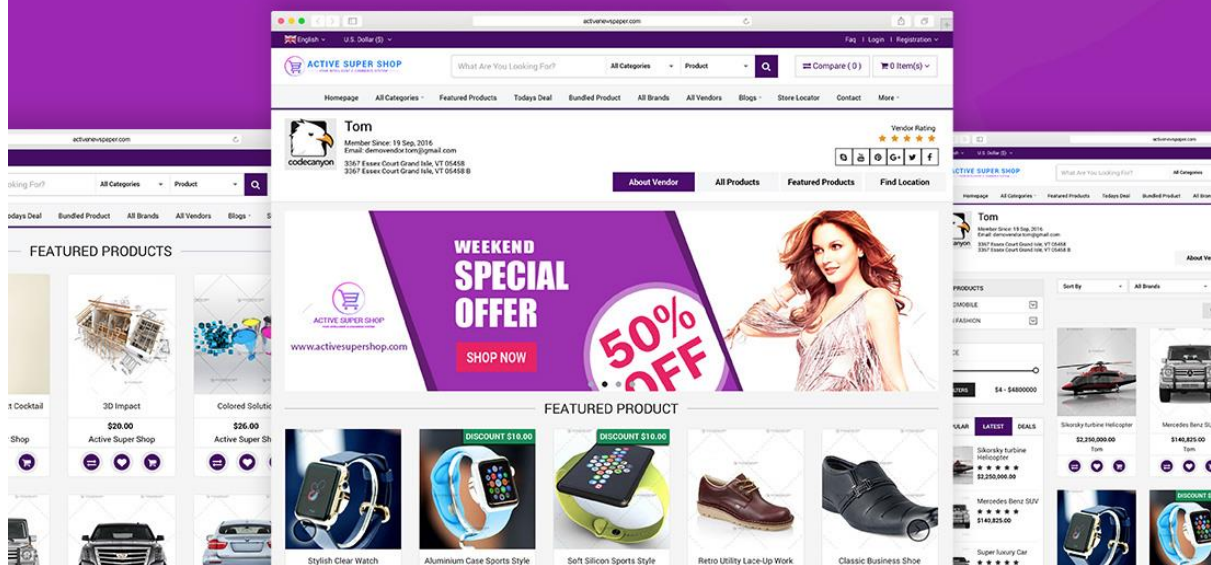
Product based  
showcase

HOME : 02

Category based  
showcase

# COMPLETE VENDOR PROFILE

- ✓ Well-looked Public Profile
- ✓ Organized Featured Product Listing
- ✓ Category wise Product Listing
- ✓ Vendor Rating Option
- ✓ Vendor Store Locator



## INTERNATIONAL STANDARD PAYMENT GATEWAYS ARE AVAILABLE!

- ✓ Payment Gateway : [PayPal](#)
- ✓ Payment Gateway : [Stripe](#)
- ✓ Payment Gateway : [2checkout](#)
- ✓ Payment Gateway : [VoguePay](#)
- ✓ Payment Gateway : [Wallet Deposit](#)
- ✓ Payment Gateway : [Cash on Delivery](#)



stripe



VoguePay  
SECURE PAYMENT PROCESSOR



## THIRD PARTY API SETTINGS

- ✓ Social Media : [Facebook](#)
- ✓ Social Media : [Google Plus](#)
- ✓ Social Media : [Disqus](#)
- ✓ Security : [Google Captcha](#)

facebook.

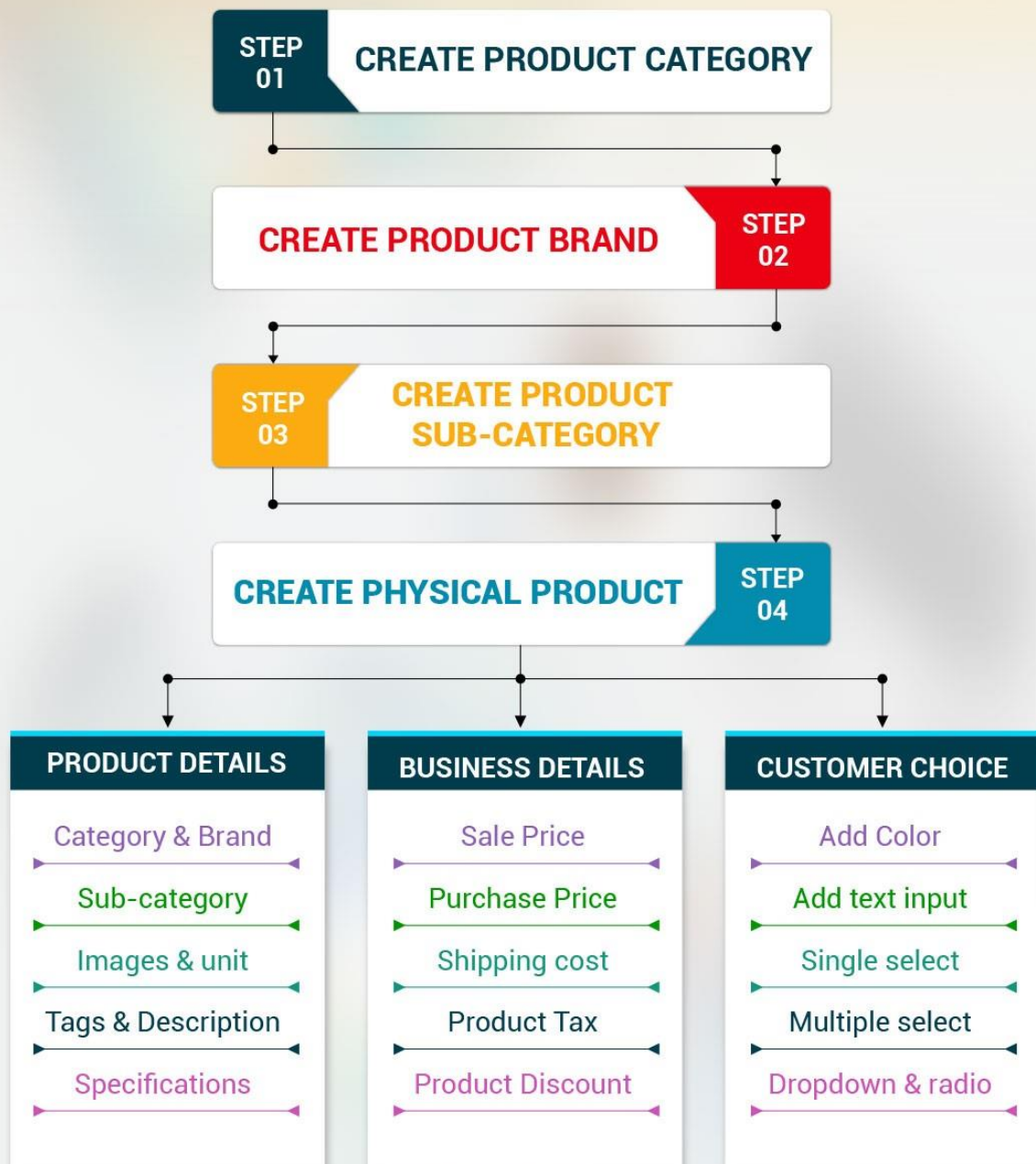
Google+

DISQUS

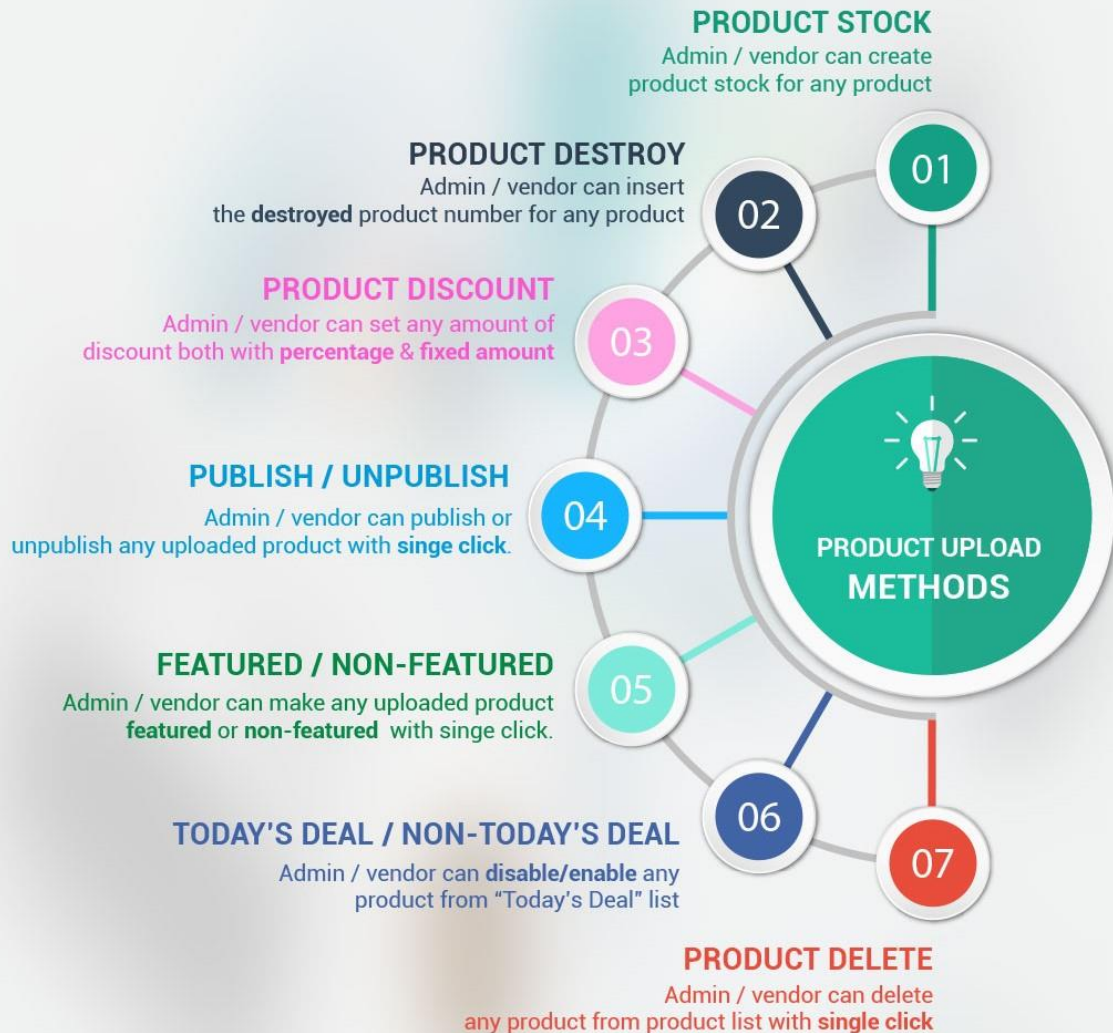




# Most easiest product upload procedure with impressive product showcase

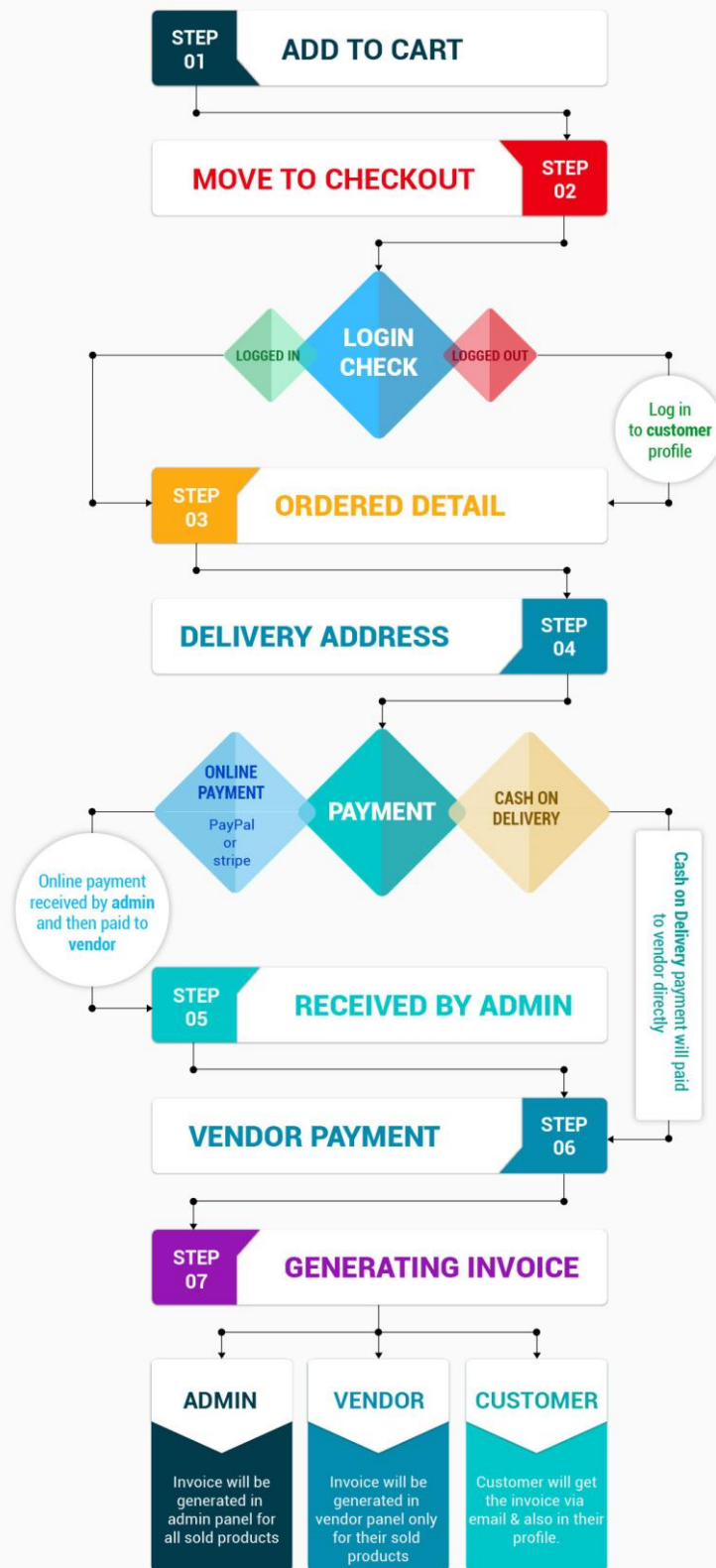


# UPLOADED PRODUCT OPTIONS



Caution : For **Digital Products** admin do not need to configure the brands & can upload .zip file as needed which can be downloaded after purchase

**MOST EASIEST & HIGHLY SECURED  
PRODUCT PURCHASE SYSTEM**

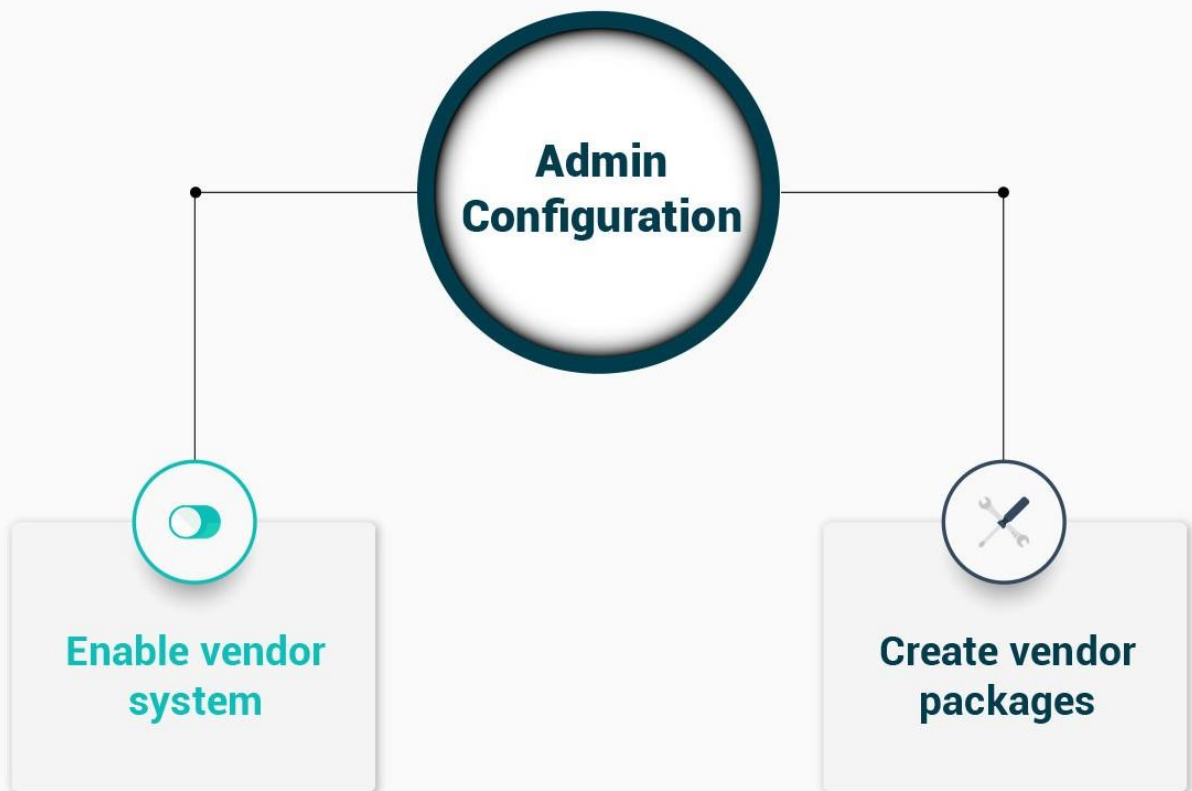


smarter . smoother . faster

# Most easiest & smooth vendor system

**Stage : 01**

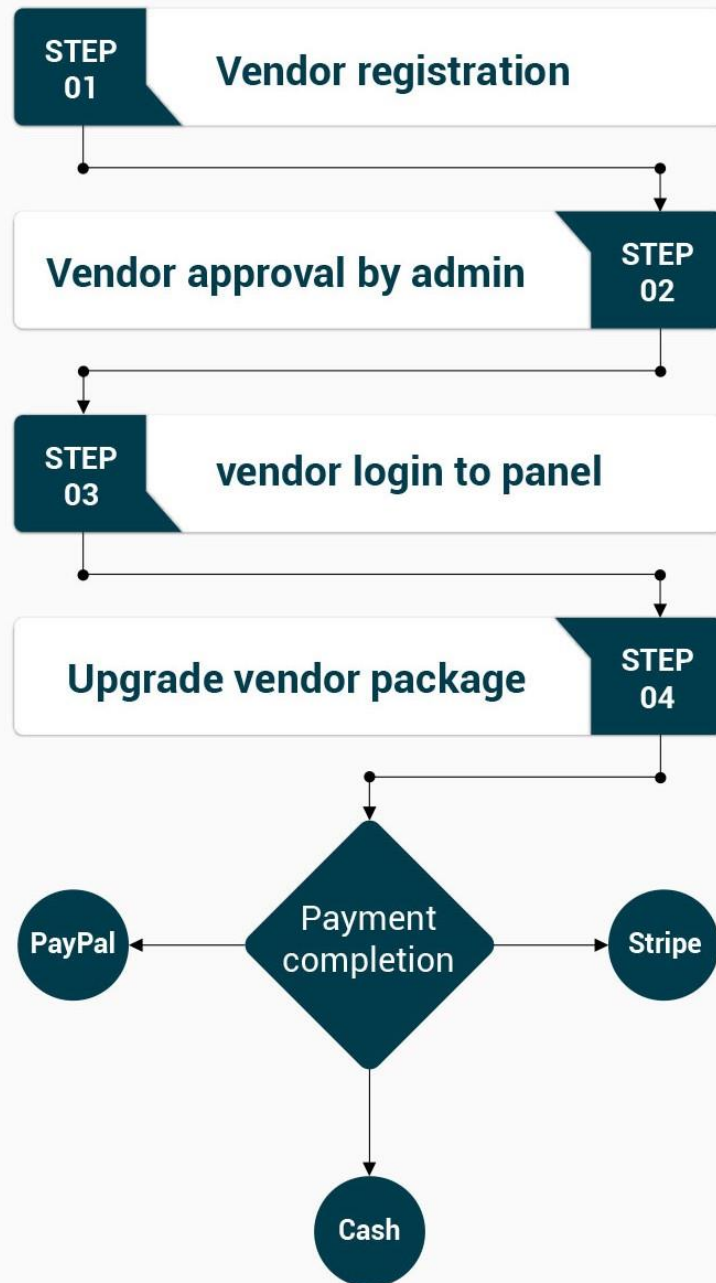
**Manage vendor by admin**





## Stage : 02

## Vendor registration & packages



## Stage : 03

## Vendor panel configuration

Step :01

### BUSINESS SETTINGS

PayPal

Configure the **PayPal** payment gateway to **receive payment** from customers.

Configure the **Stripe** payment gateway to **receive payment** from customers.

stripe

Step :02

### PUBLIC PROFILE SETTINGS

Upload  
Logo & Banner

Social Media  
Setup

SEO  
Settings

Slider  
Settings

## Stage : 04

## Product Upload & Deals

STEP  
01

### Product Upload

#### Physical product's options

Product Stock

Product Discount

Product Destroy

Product Edit

Product Delete

#### Digital product's options

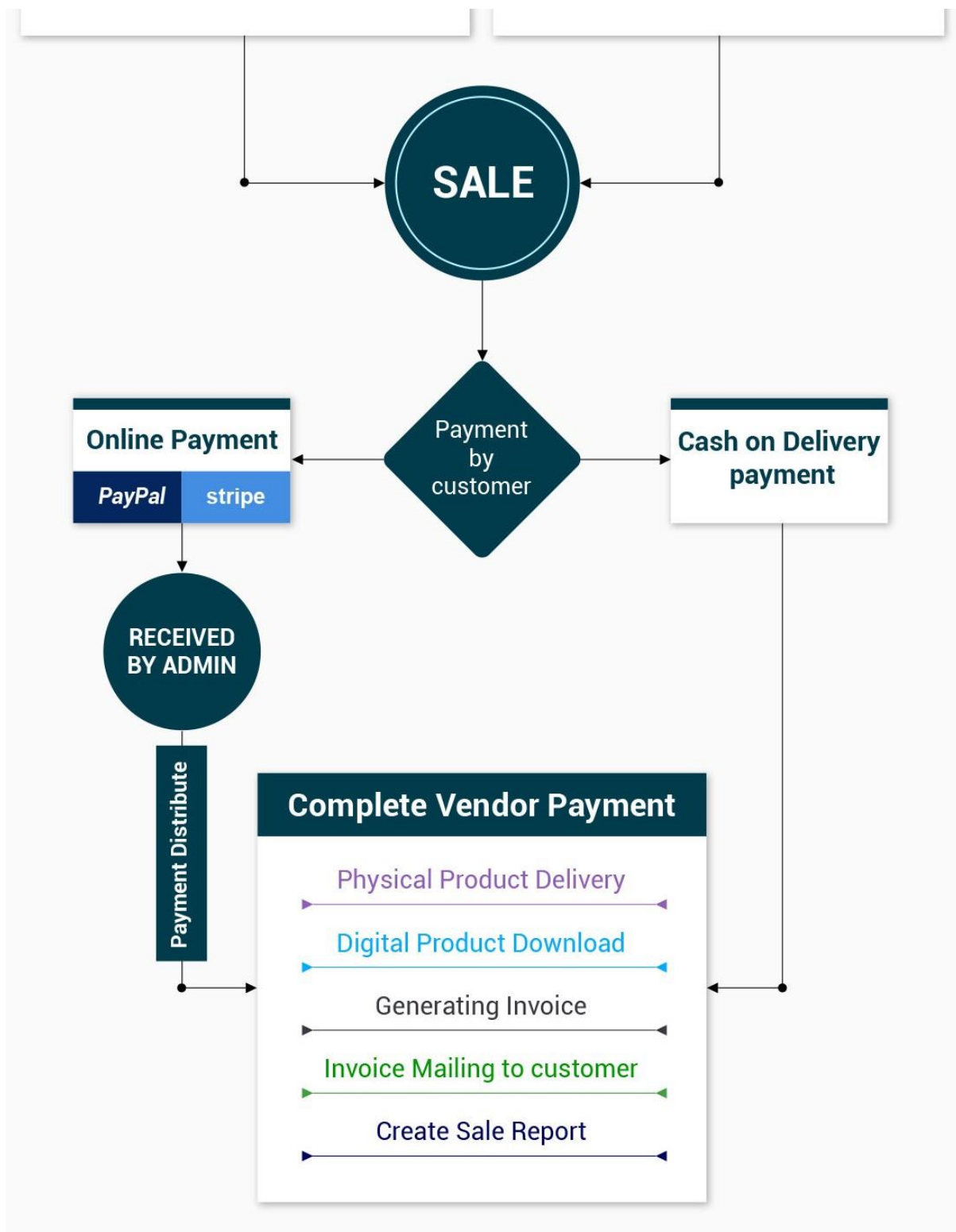
Product Download

Product Discount

Product View

Product Edit

Product Delete



# Thank You