

Story 1

Discount Percentage, Mrp, Number Of Rati..	Sum of Original Price broken down by Mod..	Average of Original Price for each Battery..	Brand, distinct count of Memory and media..	Models and Sales Share. Color shows d..	he trends of sum of Sales Share and sum ..	SUM(0) and SUM(0). For..
--	--	--	---	---	--	--------------------------

Brand	Discoun..	Mrp	Number..	Sale Pri..	sales dif..
Apple	0	77,000	11,202	77,000	0

Measure Names	
<input type="checkbox"/>	Count of apple..
<input checked="" type="checkbox"/>	Discount Perce..
<input checked="" type="checkbox"/>	Mrp
<input checked="" type="checkbox"/>	Number Of Rati..
<input type="checkbox"/>	Number Of Rev..
<input checked="" type="checkbox"/>	Sale Price
<input type="checkbox"/>	Star Rating
<input checked="" type="checkbox"/>	sales difference

Upc
MOBEXRGVMZWU..

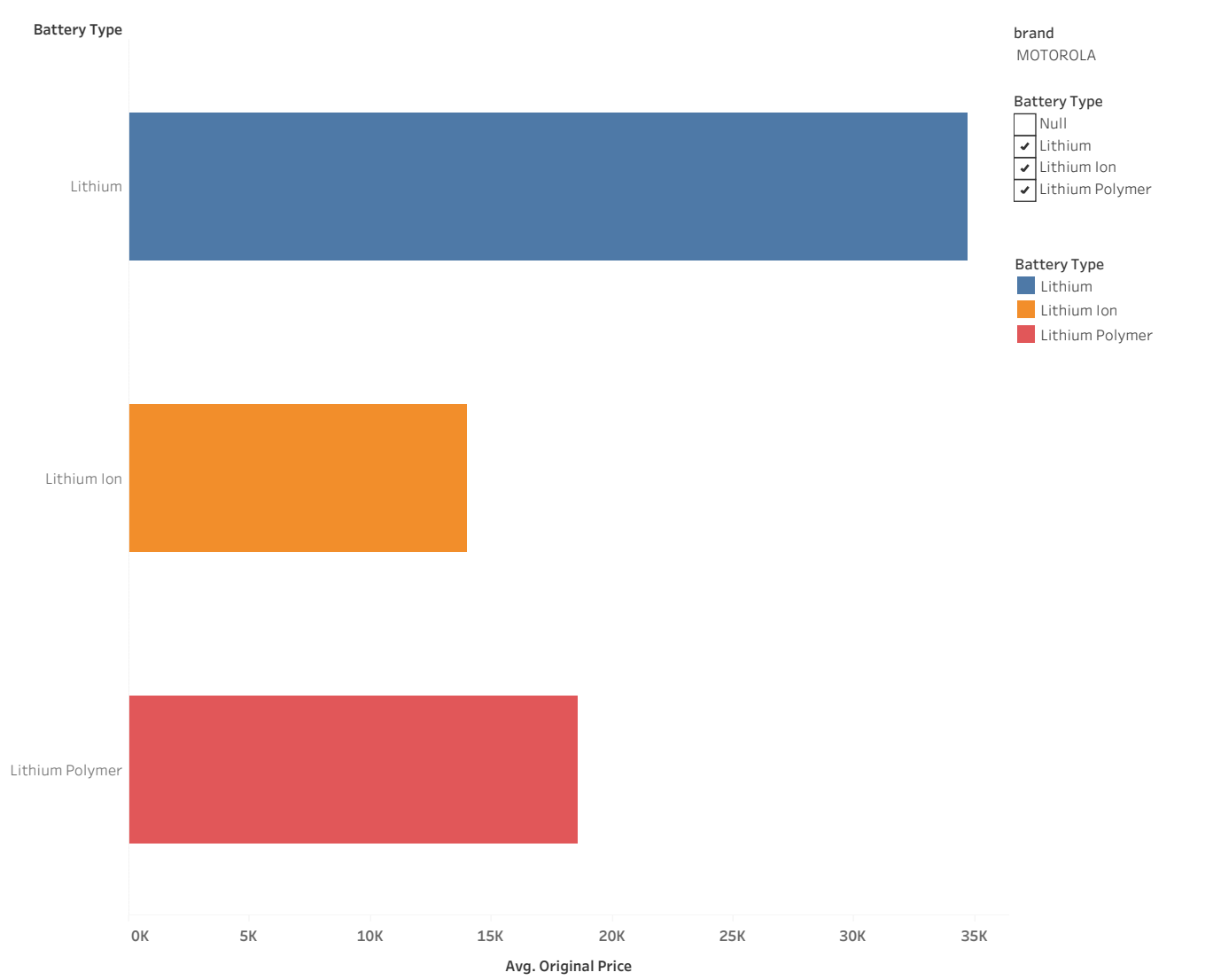
Story 1

Discount Percentage, Mrp, Number Of Rati..	Sum of Original Price broken down by Mod..	Average of Original Price for each Battery..	Brand, distinct count of Memory and media..	Models and Sales Share. Color shows d..	he trends of sum of Sales Share and sum ..	SUM(0) and SUM(0). For..
--	--	--	---	---	--	--------------------------

Model	Processor	Rear Camera	Front Cam..	Colour	Colour	Colour	Colour
APPLE IPHONE 11	A Bionic Chip	12MP + 12MP	12MP	Black	Black	92,800	Multiple values
APPLE IPHONE 12	A Bionic Chip with Next Generation Neural Engine	12MP + 12MP	12MP	Black	Black	199,700	brand APPLE
				Blue	Blue	59,900	
APPLE IPHONE 12 MINI	A Bionic Chip with Next Generation Neural Engine	12MP + 12MP	12MP	Black	Black	74,900	Black Blue
				Blue	Blue	74,900	
APPLE IPHONE 13	A Bionic Chip	12MP + 12MP	12MP	Blue	Blue	149,800	
APPLE IPHONE 14	A Bionic Chip, Core	12MP + 12MP	12MP	Blue	Blue	189,800	
APPLE IPHONE 14 PLUS	A Bionic Chip, Core	12MP + 12MP	12MP	Blue	Blue	99,900	

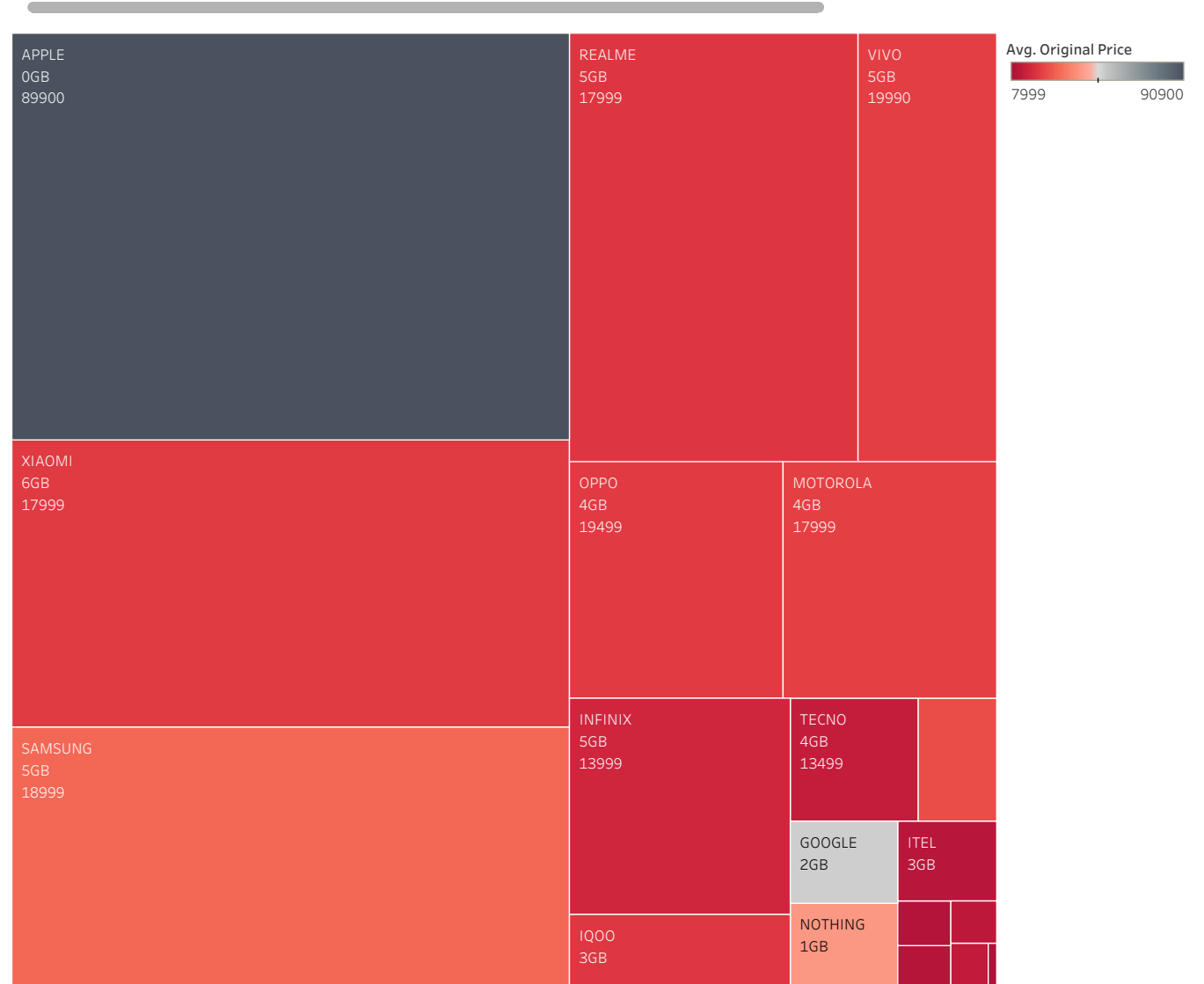
Story 1

Discount Percentage, Mrp, Number Of Rati..	Sum of Original Price broken down by Mod..	Average of Original Price for each Battery..	Brand, distinct count of Memory and media..	Models and Sales Share. Color shows d..	he trends of sum of Sales Share and sum ..	SUM(0) and SUM(0). For..
--	--	--	---	---	--	--------------------------



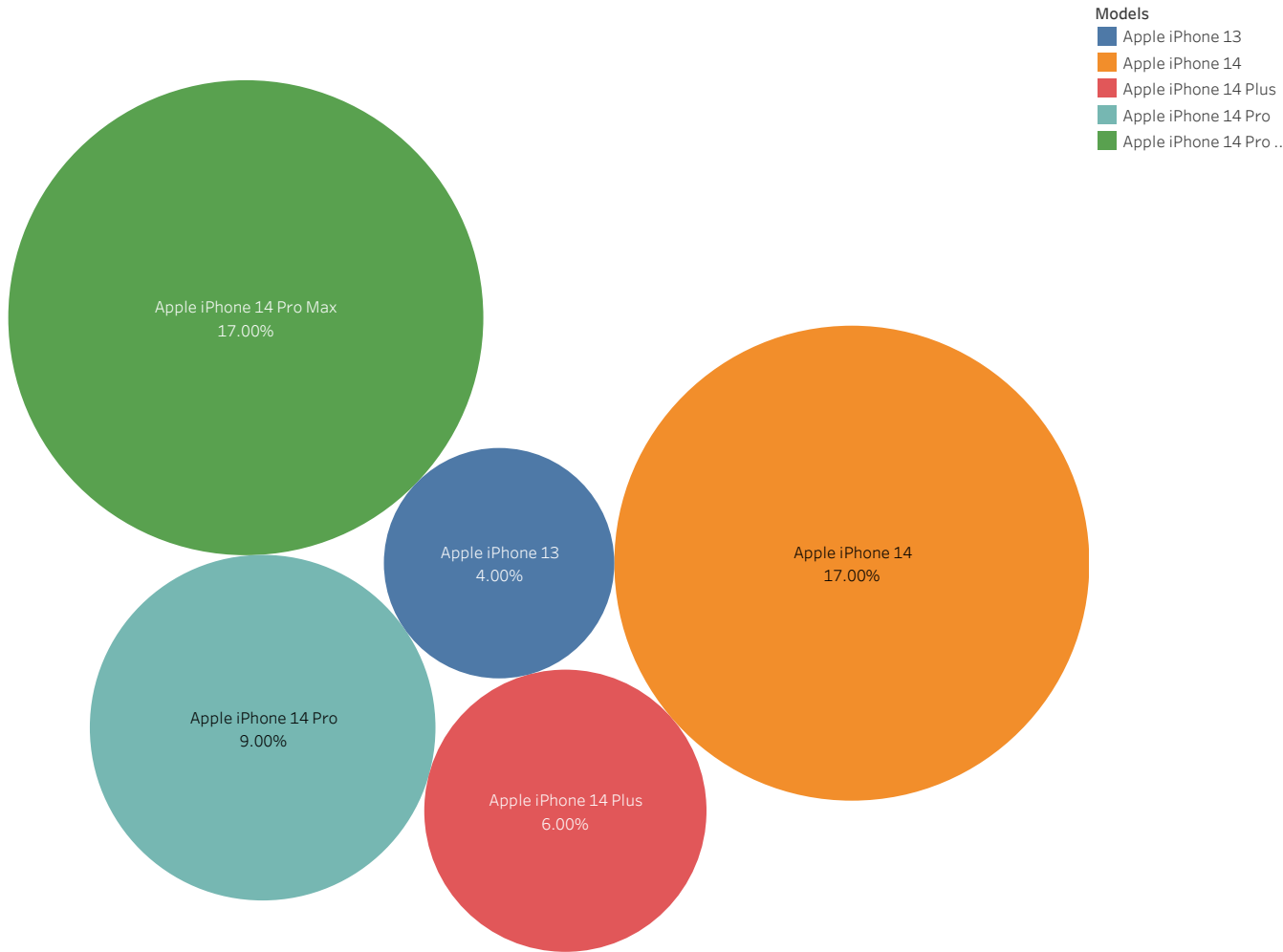
Story 1

Discount Percentage, Mrp..	Sum of Original Price broken down by Mod..	Average of Original Price for each Battery..	Brand, distinct count of Memory and media..	Models and Sales Share. Color shows d..	he trends of sum of Sales Share and sum ..	SUM(0) and SUM(0). For pane SUM(0): C..
-------------------------------	---	---	--	--	---	--



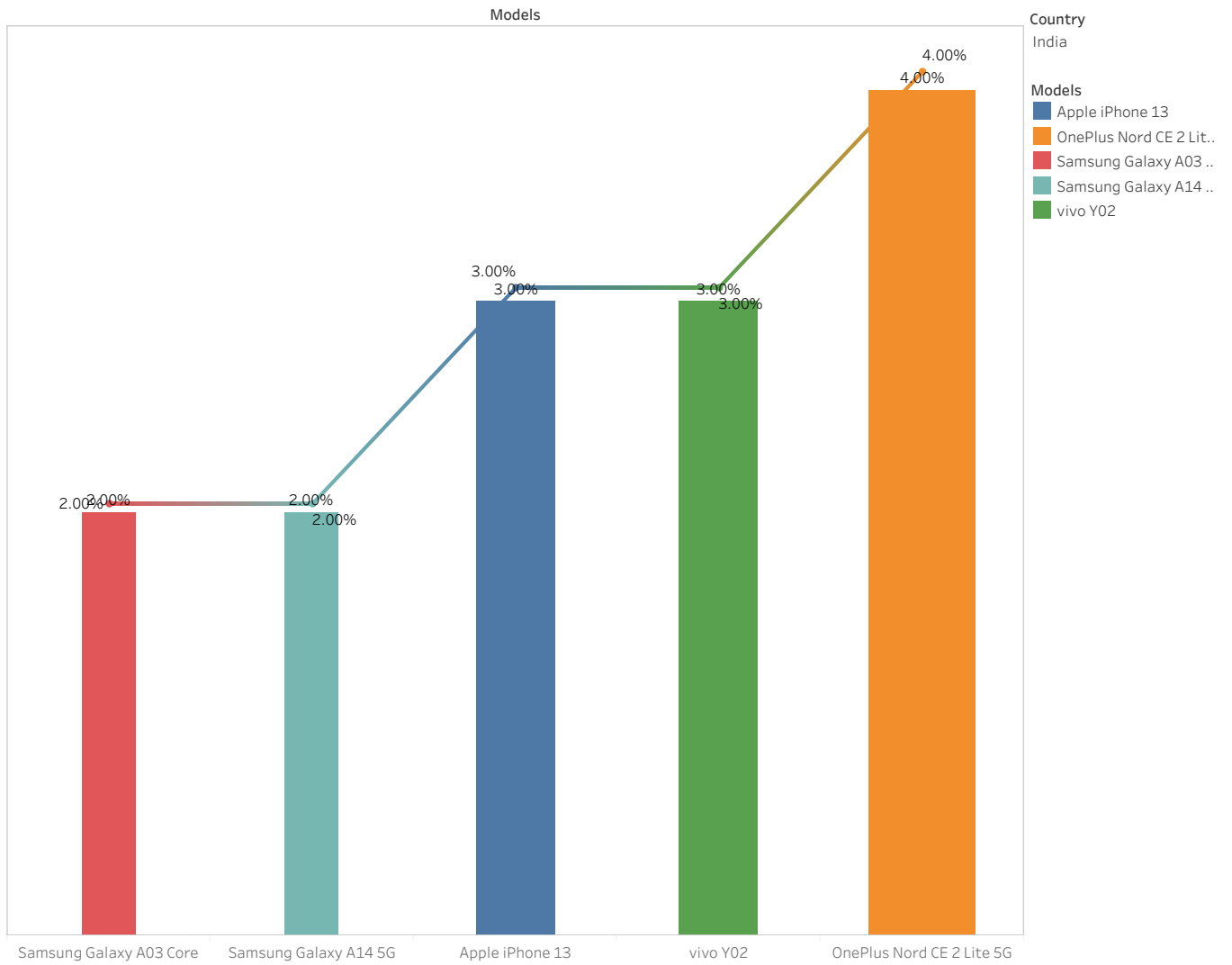
Story 1

Sum of Original Price broken do..	Average of Original Price for each Battery..	Brand, distinct count of Memory and media..	Models and Sales Share. Color shows d..	he trends of sum of Sales Share and sum ..	SUM(0) and SUM(0). For pane SUM(0): Col..	The trends of average of Revenu..
--------------------------------------	---	--	--	---	--	--------------------------------------



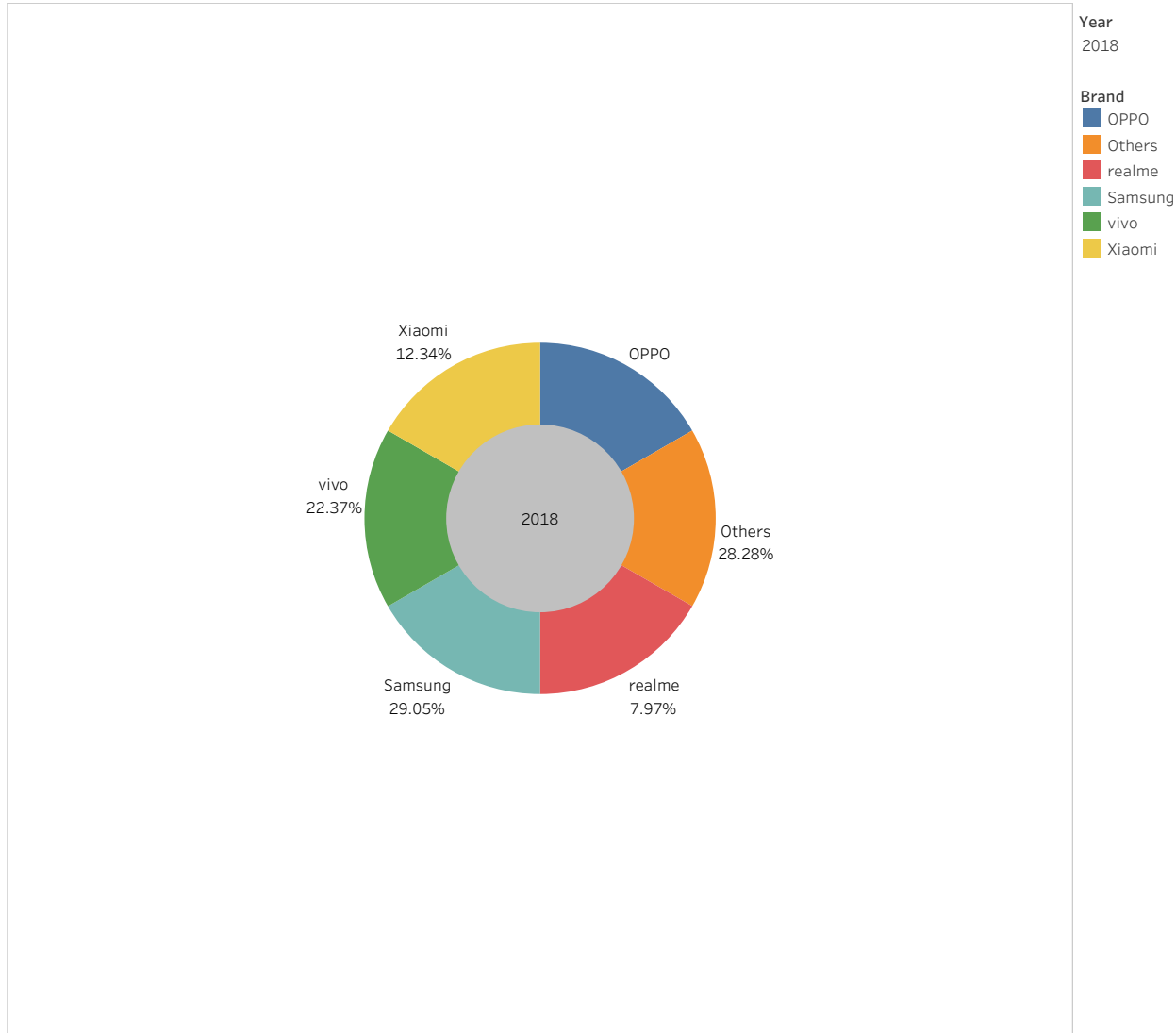
Story 1

Average of Original Price fo..	Brand, distinct count of Memory and media..	Models and Sales Share. Color shows d..	he trends of sum of Sales Share and sum ..	SUM(0) and SUM(0). For pane SUM(0): Col..	The trends of average of Revenue (\$bn) for ..	Map based on Longitude (generat..
--------------------------------	---	---	--	---	--	-----------------------------------



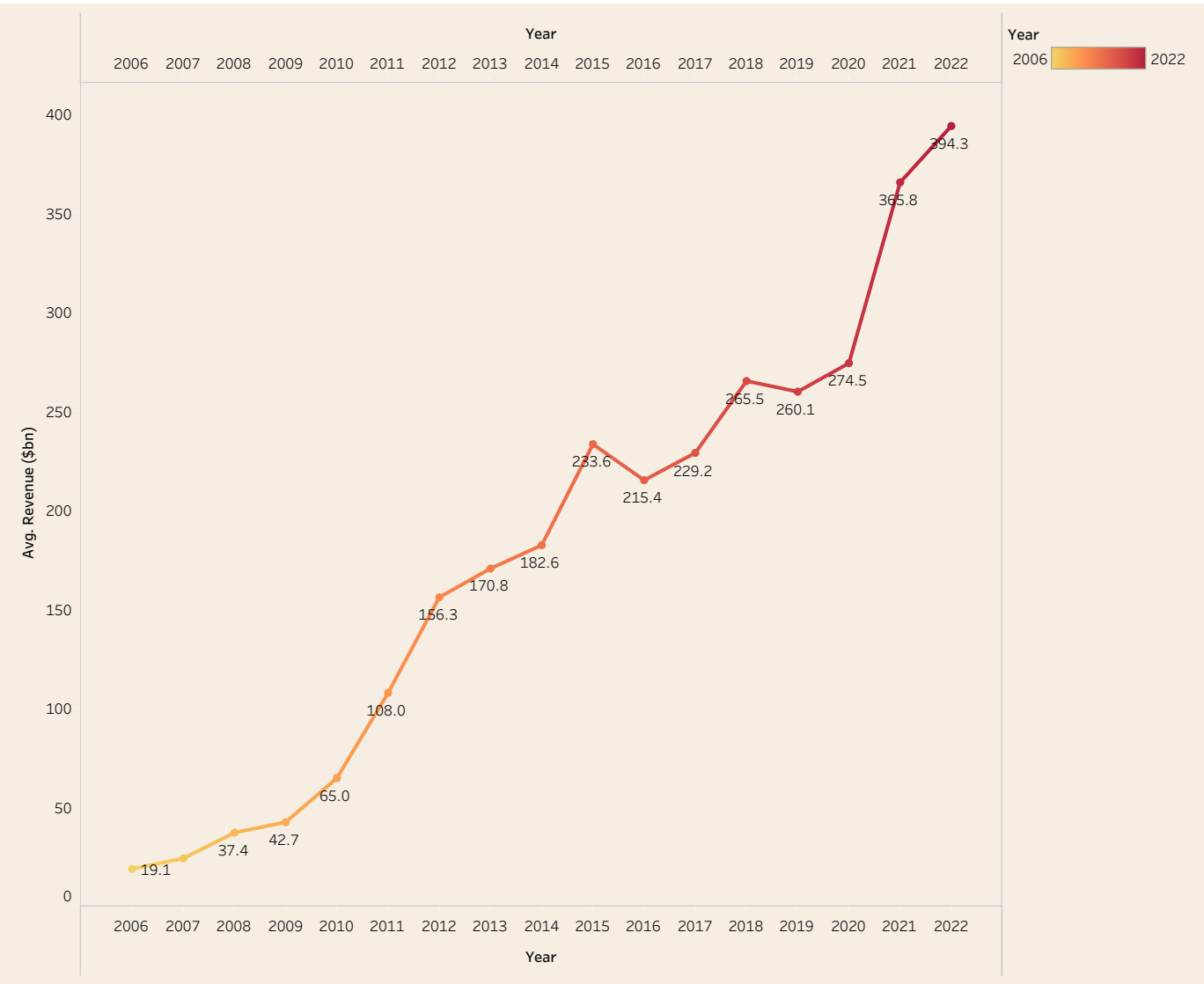
Story 1

Brand, distinct count of Memor..	Models and Sales Share. Color shows d..	he trends of sum of Sales Share and sum ..	SUM(0) and SUM(0). For pane SUM(0): Col..	The trends of average of Revenue (\$bn) for ..	Map based on Longitude (generated..	Map based on Longitude (generat..
-------------------------------------	--	---	--	---	--	--------------------------------------



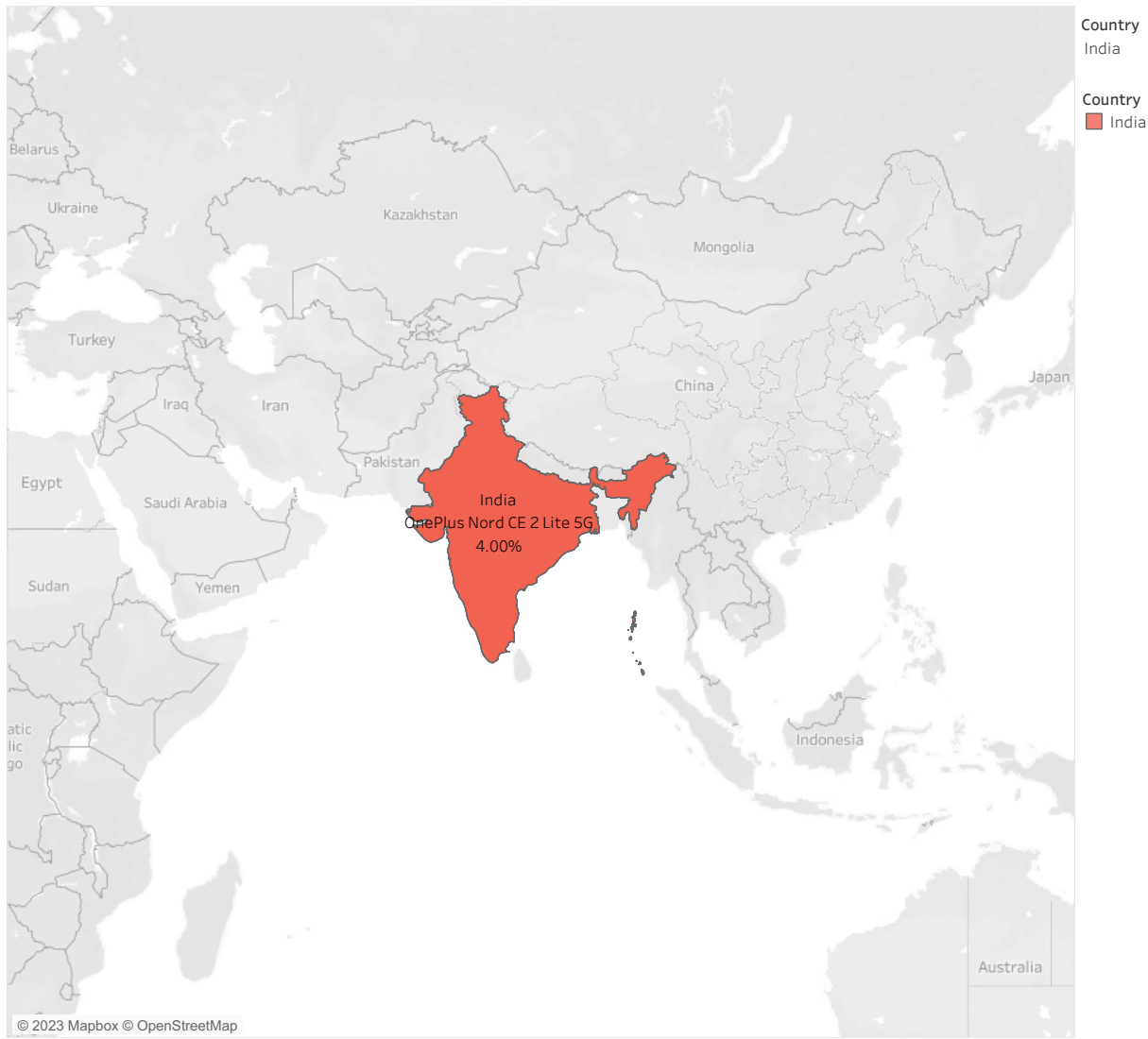
Story 1

Brand, distinct cou..	Models and Sales Share. Color shows d..	he trends of sum of Sales Share and sum ..	SUM(0) and SUM(0). For pane SUM(0): Col..	The trends of average of Revenue (\$bn) for ..	Map based on Longitude (generated..	Map based on Longitude (generated..
-----------------------	---	--	---	--	-------------------------------------	-------------------------------------



Story 1

Brand, distinct cou..	Models and Sales Share. Color shows d..	he trends of sum of Sales Share and sum ..	SUM(0) and SUM(0). For pane SUM(0): Col..	The trends of average of Revenue (\$bn) for ..	Map based on Longitude (generated..	Map based on Longitude (generated..
-----------------------	---	--	---	--	-------------------------------------	-------------------------------------



Story 1

Brand, distinct cou..	Models and Sales Share. Color shows d..	he trends of sum of Sales Share and sum ..	SUM(0) and SUM(0). For pane SUM(0): Col..	The trends of average of Revenue (\$bn) for ..	Map based on Longitude (generated..	Map based on Longitude (generated..
-----------------------	---	--	---	--	-------------------------------------	-------------------------------------

