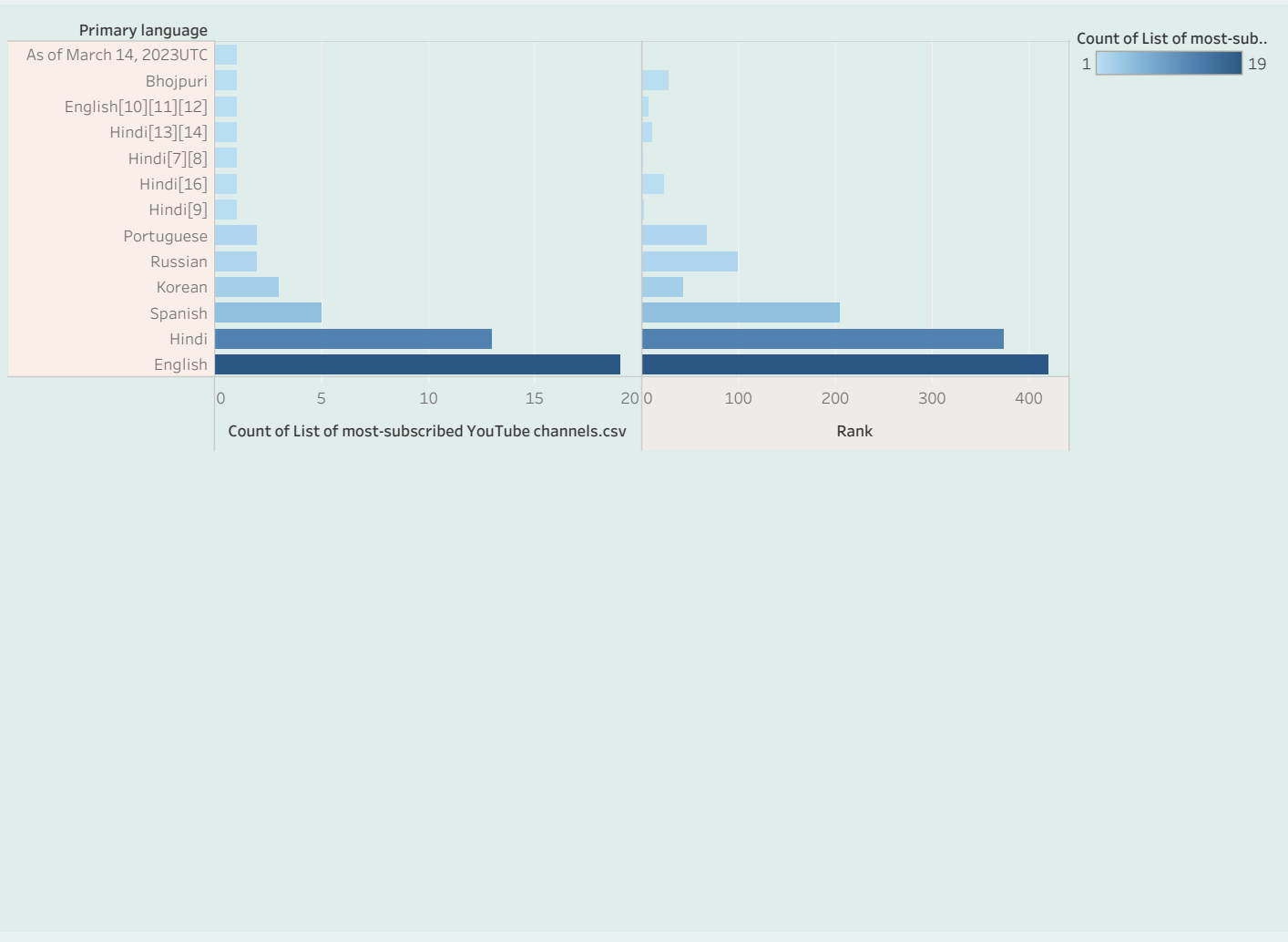


# Story 1

From This Visualisation conclude that The Subscriber In Primary language that someone uses most frequently to communicate with.Analyzed the language of the top youtube channels and found that 66% of the content is in ENGLISH,while about 43% in HINDI ,23% SAPNISH these languages are only most widely used in youtube content.	From This Visualisation analyse that the top 50 youtube channel and their countries.Indian youtuber are the largest shares in top fifty youtube channels.Because their content are finest and fist-rate.	From this Visualisation we conclude that The Category Based on Subscribers.There is 3,607 (millions) subscribers in youtube. The subscribers count are maximum in MUSIC and ENTERTAINMENT .	From this Visualisation we analyse that the category based on rank in country.Mu..
--	--	---	--



## Story 1

From This Visualisation conclude that The Subscriber In Primary language that someone uses most frequently to communicate with. Analyzed the language of the top youtube channels and found that 66% of the content is in ENGLISH, while about 43% in HINDI , 23% SARNISH these languages are only most widely used in youtube content.

From This Visualisation analyse that the top 50 youtube channel and their countries. Indian youtuber are the largest shares in top fifty youtube channels. Because their content are finest and fist-rate.

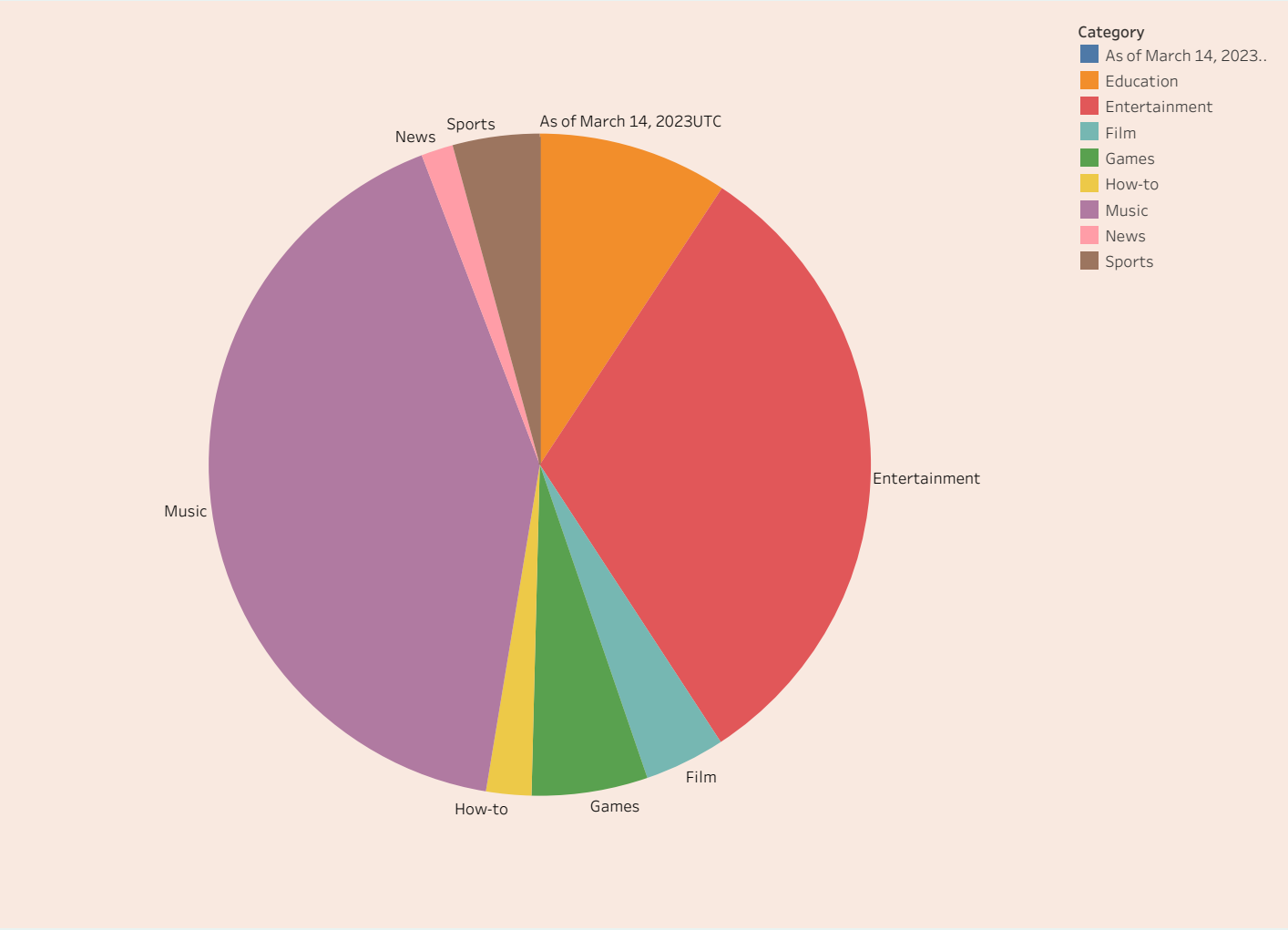
From this Visualisation we conclude that The Category Based on Subscribers. There is 3,607 (millions) subscribers in youtube. The subscribers count are maximum in MUSIC and ENTERTAINMENT.

From this Visualisation we analyse that the category based on rank in country.Mu..



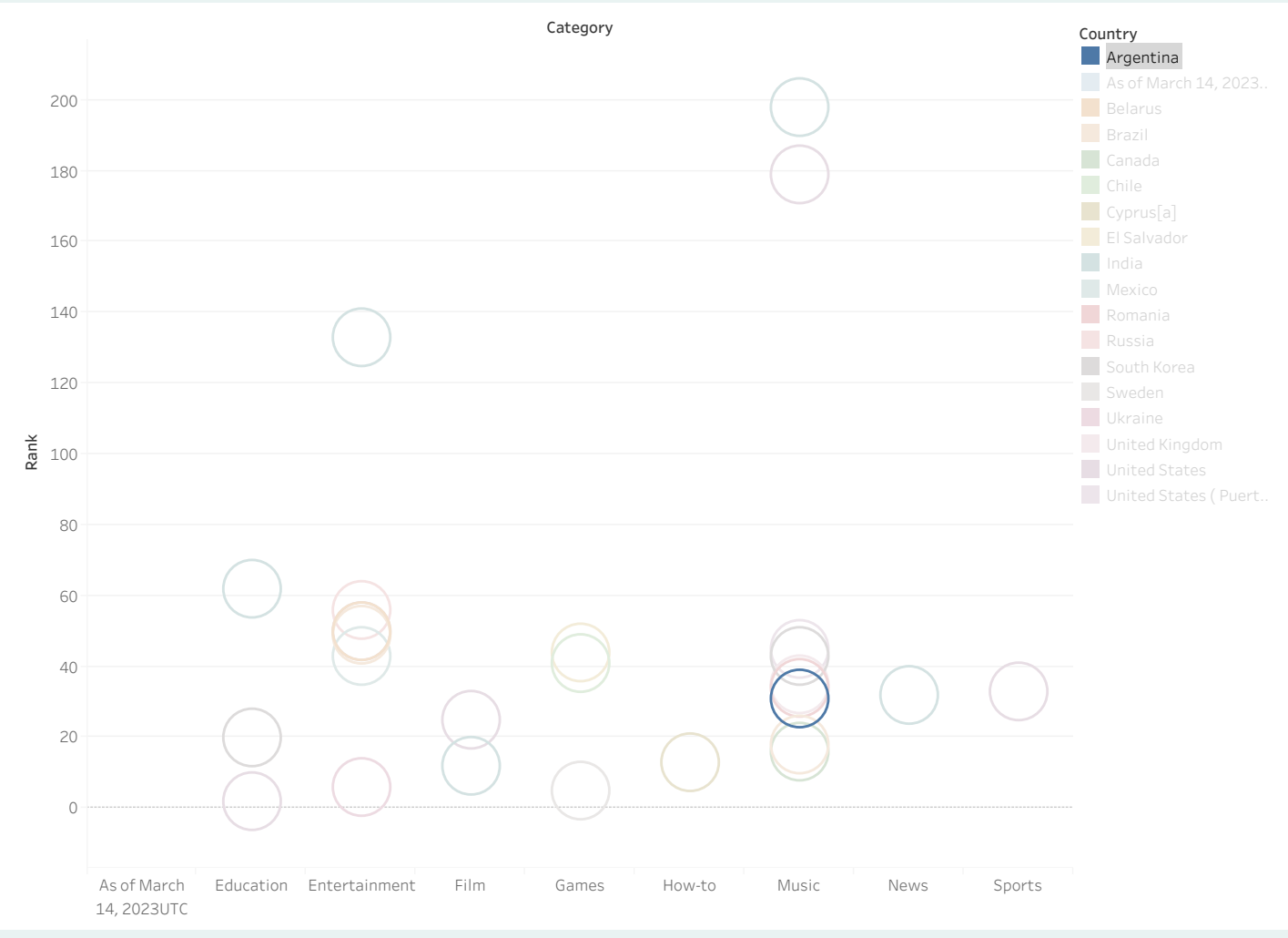
# Story 1

From T his Vis uali sati on c on..	From This Visualisation analyse that the top 50 youtube channel and their countries.Indian youtuber are the largest shares in top fifty youtube channels.Because their content are finest and fist-rate.	From this Visualisation we conclude that The Category Based on Subscribers.There is 3,607 (millions) subscribers in youtube. The subscribers count are maximum in MUSIC and ENTERTAINMENT .	From this Visualisation we analyse that the category based on rank in country.Music and Awareness about relavant issues this category are familier in countries.	From T his Vis ualisat ion we c..
------------------------------------	--	---	--	-----------------------------------



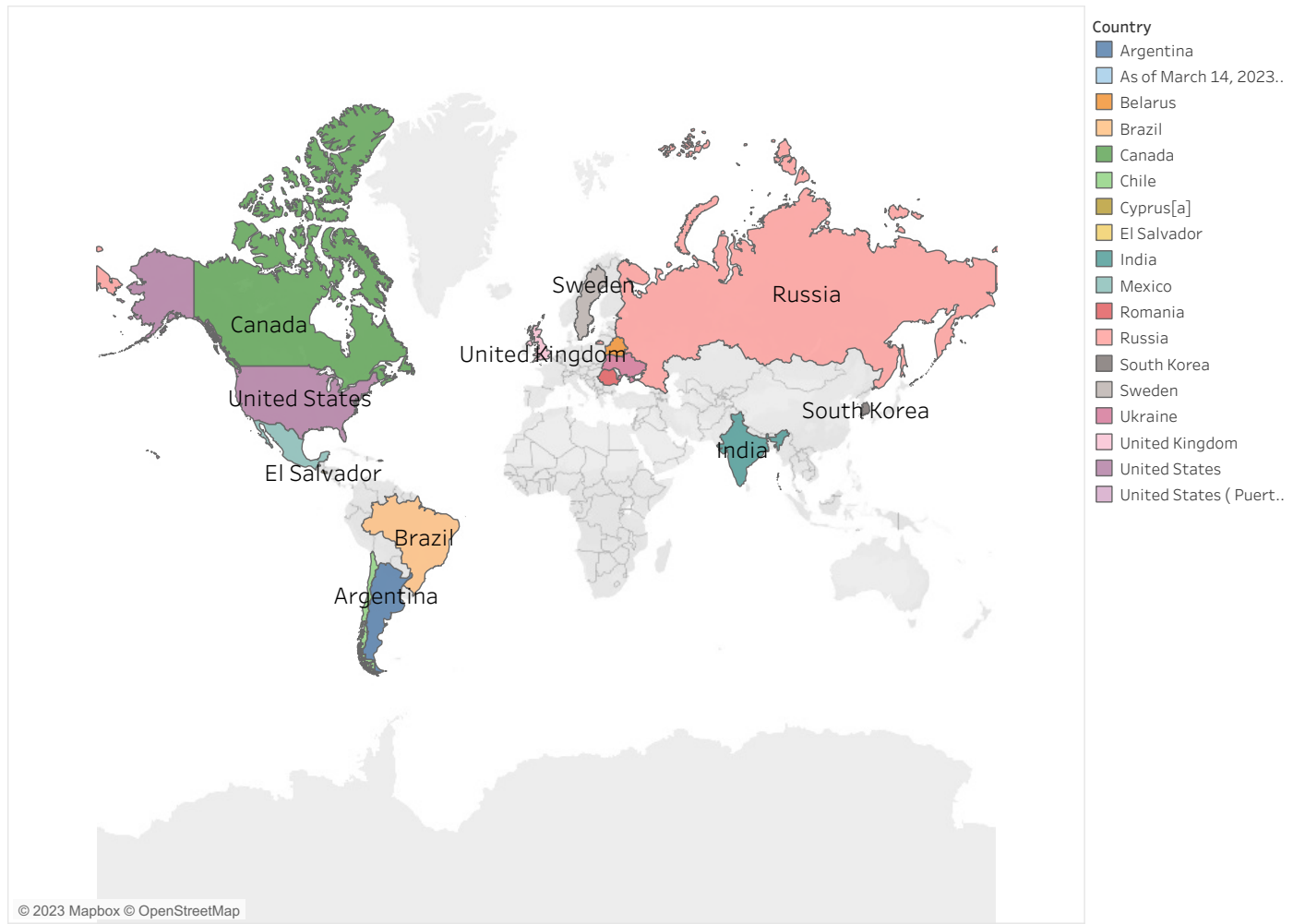
# Story 1

From T his Vis uali sati on a na..	From this Visualisation we conclude that The Category Based on Subscribers. There is 3,607 (millions) subscribers in youtube. The subscribers count are maximum in MUSIC and ENTERTAINMENT .	From this Visualisation we analyse that the category based on rank in country. Music and Awareness about relavant issues this category are familer in countries.	From This Visualisation we conclude that The number of subscriber in countries. There is 1,378 (millions) subscriber in INDIA and it has a maximum subscribers in youtube. then, the least MEXICO is least amount of subscribers.	From T his Vis ualisat ion we a..
------------------------------------	--	--	---	-----------------------------------



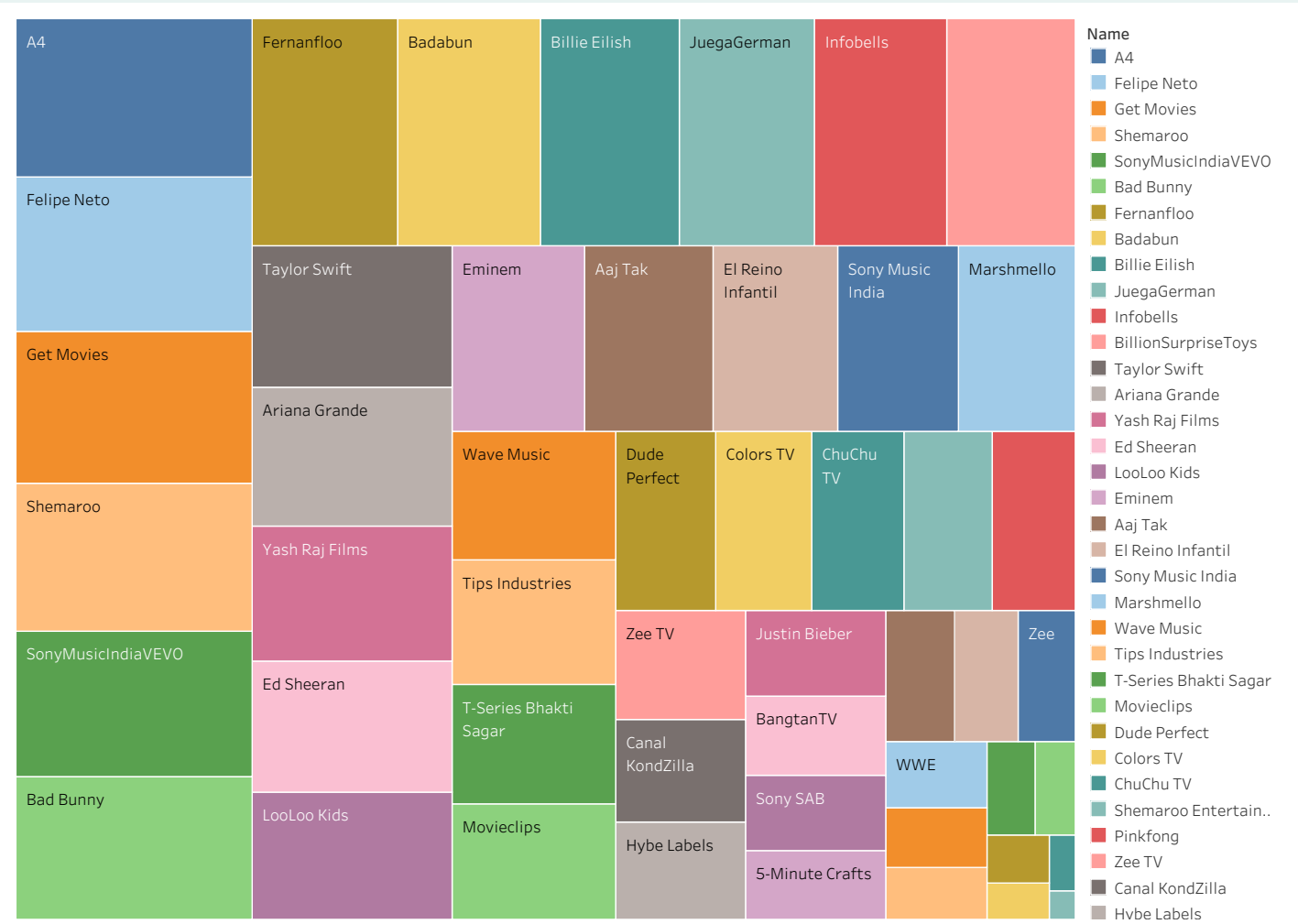
Story 1

From this Visualisation we analyse that the category based on rank in country. Music and Awareness about relevant issues this category are familiar in countries.	From This Visualisation we conclude that The number of subscriber in countries. There is 1,378 (millions) subscriber in INDIA and it has a maximum subscribers in youtube. then, the least MEXICO is least amount of subscribers.	From This Visualisation we analyse that the Top 50 you tube Channel In Rank. By their count of subscribers and prime and superior content of videos.	From T his vis ualisat ion we c..
---	---	--	-----------------------------------



# Story 1

From this Visualisation we analyse that the category based on rank in country.Mu..	From This Visualisation we conclude that The number of subscriber in countries.There is 1,378 (millions) subscriber in INDIA and it has a maximum subscribers in youtube.then, the least MEXICO is least amount of subscribers.	From This Visualisation we analyse that the Top 50 you tube Channel In Rank. By their count of subscribers and prime and superior content of videos.	From This visualisation we conclude that The Subscriber In Top fifty youtube Channel.T-series is 1st place and uploads 19,806 videos , content of MUSIC.
--	---	--	--



Story 1

From this Visualisation we analyse that the category based on rank in country.Mu..

From This Visualisation we conclude that The number of subscriber in countries.There is 1,378 (millions) subscriber in INDiA and it has a maximum subscribers in youtube.then, the least MEXICO is least amount of subscribers.

From This Visualisation we analyse that the Top 50 you tube Channel In Rank. By their count of subscribers and prime and superior content of videos.

From This visualisation we conclude that The Subscriber In Top fifty youtube Channel.T-series is 1st place and uploads 19,806 videos , content of MUSIC.

