

Total winners

539

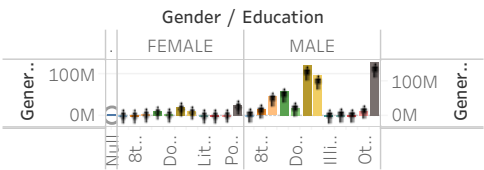
Total criminal cases

2,018

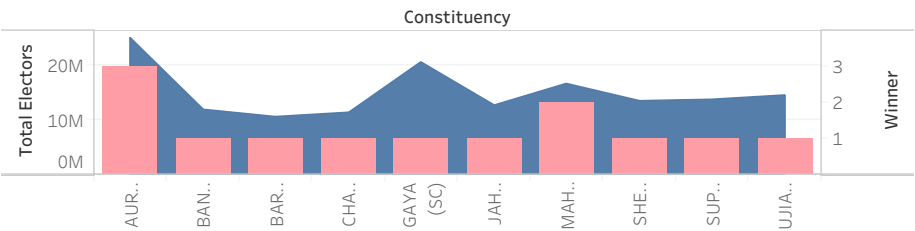
Total number of votes

594,240,703


Education and Gender Wise  
General Votes



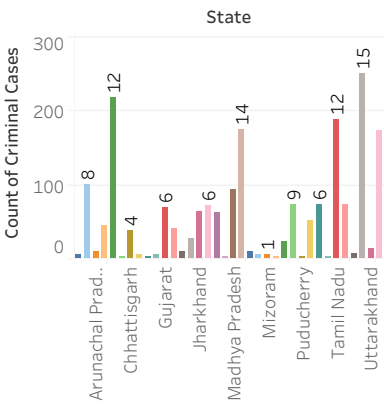
Constituency Wise Winners and Total Electors



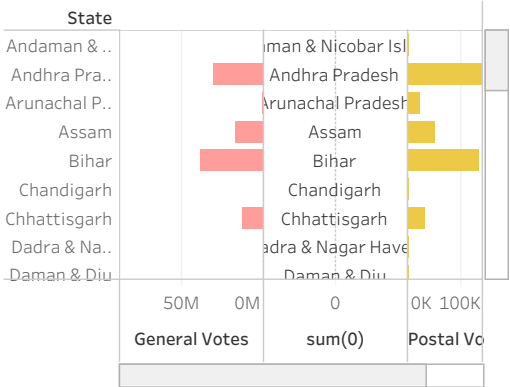
State Wise Winner



State Wise Criminal Case



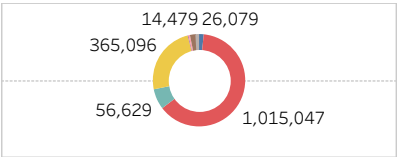
State Wise General votes and  
postal votes



Party Wise Winner



Party wise Postal Votes



Education				
Category	Null	5th Pass	8th Pass	10th Pa.. 12th
Null	0			
GENERAL		2	8	35
SC		1	3	8
ST		1	1	2