

CS106L Lecture 5:

Streams

Fabio Ibanez, Jacob Roberts-Baca

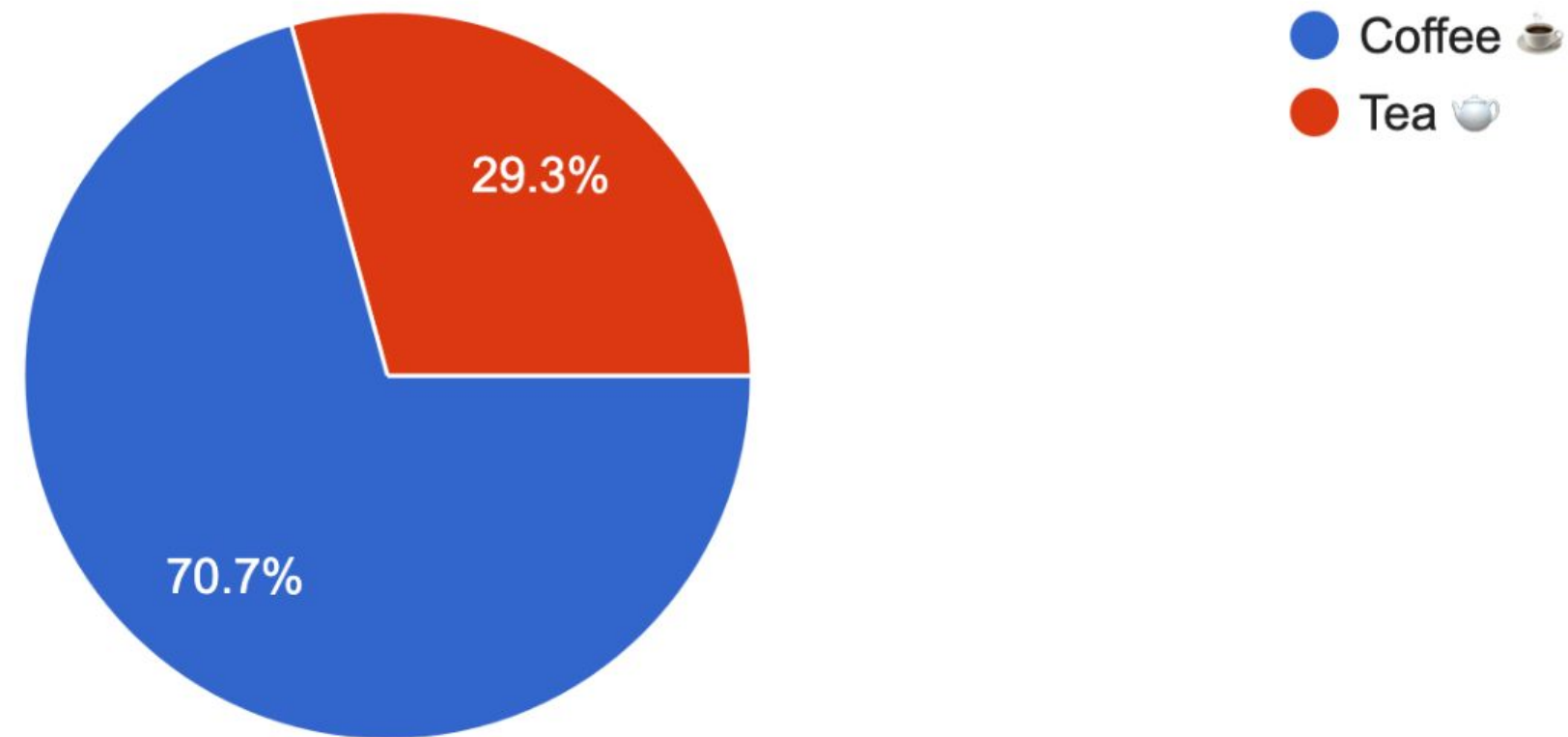
Attendance ✨



Interesting Stats 🪄

Coffee or Tea? (There is one right answer)

41 responses



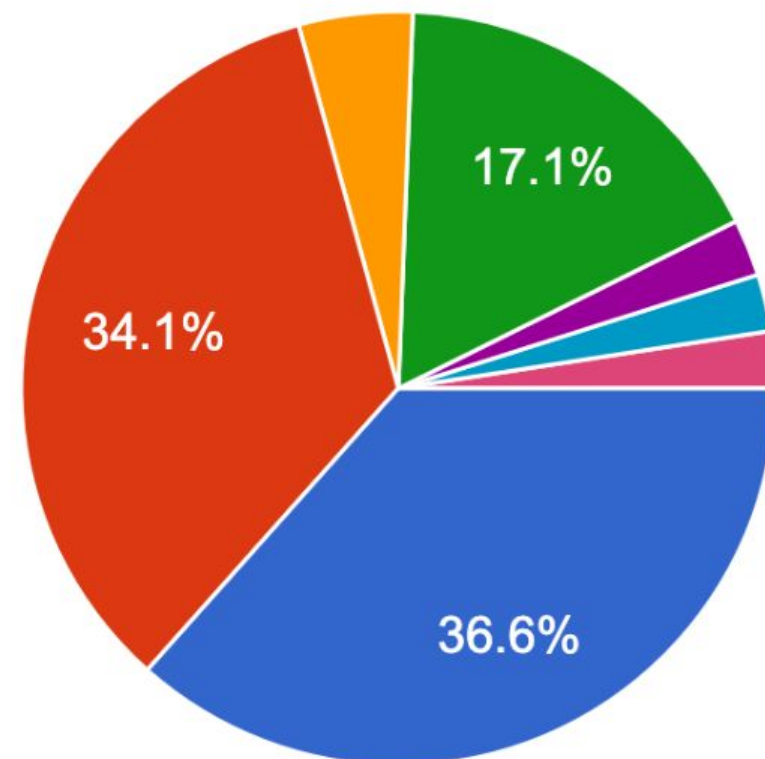
Personally



Interesting Stats ✨

Which describes your current status?

41 responses



- Present and caffeinated!! ☕
- Here, but I would like caffeine 😓
- My cat is attending on my behalf 🐱
- Physically here, mentally in Hogwarts ✨
- Here, but would like tea
-
- Physically here, not a fan of coffee OR tea, actually ate lunch beforehand

For the people in Hogwarts (or anyone)

This is a friendly reminder to let us know how to make this class better for you by submitting feedback using our anonymous feedback form [here](#). *We're interested in why your cat is attending on your behalf, or why you're in Hogwarts!*

I've even make a QR code for your convenience 🧙 (the slides are up on the website):



Plan

1. Quick recap
2. What are streams??!!
3. `stringstreams`
4. `cout` and `cin`
5. Output streams
6. Input streams

A quick recap

1. Uniform Initialization 🦄

a. *A ubiquitous and safe* way of initializing things using {}

A quick recap

1. Uniform Initialization 🦄

- a. A *ubiquitous and safe* way of initializing things using {}

2. References 🦄

- a. A way of giving variables ***aliases*** and having multiple variables all refer to the **same memory**.

Plan

1. Quick recap
- 2. What are streams??!**
3. `stringstreams`
4. `cout` and `cin`
5. Output streams
6. Input streams

Why streams?

"Designing and implementing a general input/output facility for a programming language is notoriously difficult"

- *Bjarne Stroustrup*

So I did it



Streams

~~"Designing and implementing a general input/output facility for a programming language is notoriously difficult C++"~~

- *a stream* :)



Streams

a general input/output facility for C++



Streams

~~a general input/output facility for C++~~

a general input/output(IO) abstraction for C++



Abstractions

Abstractions provide a consistent **interface**, and in the case of **streams** the interface is for reading and writing data!

A familiar stream!

```
std::cout << "Hello, World" << std::endl;
```

A familiar stream!

```
std::cout << "Hello, World" << std::endl;
```



This is a stream

A familiar stream!

```
std::cout << "Hello, World" << std::endl;
```



This is a stream

The **std::cout** stream is an **instance** of **std::ostream** which represents the standard output stream!

`std::cout`

```
std::cout << "Hello, World" << std::endl;
```

`std::cout`

"Hello, World"

`std::cout`

```
std::cout << "Hello, World" << std::endl;
```

`std::cout`

`"Hello, World"`



**But how do we go from external
source to program?**

An Input Stream

How do you read a `double` from your console?

`std::cin` is the console input stream!

The `std::cin` stream is an instance of `std::istream` which represents the standard input stream!

```
void verifyPi()  
{  
    double pi;  
    std::cin >> pi;  
    /// verify the value of pi!  
    std::cout << pi / 2 << '\n';  
}
```


std::cin

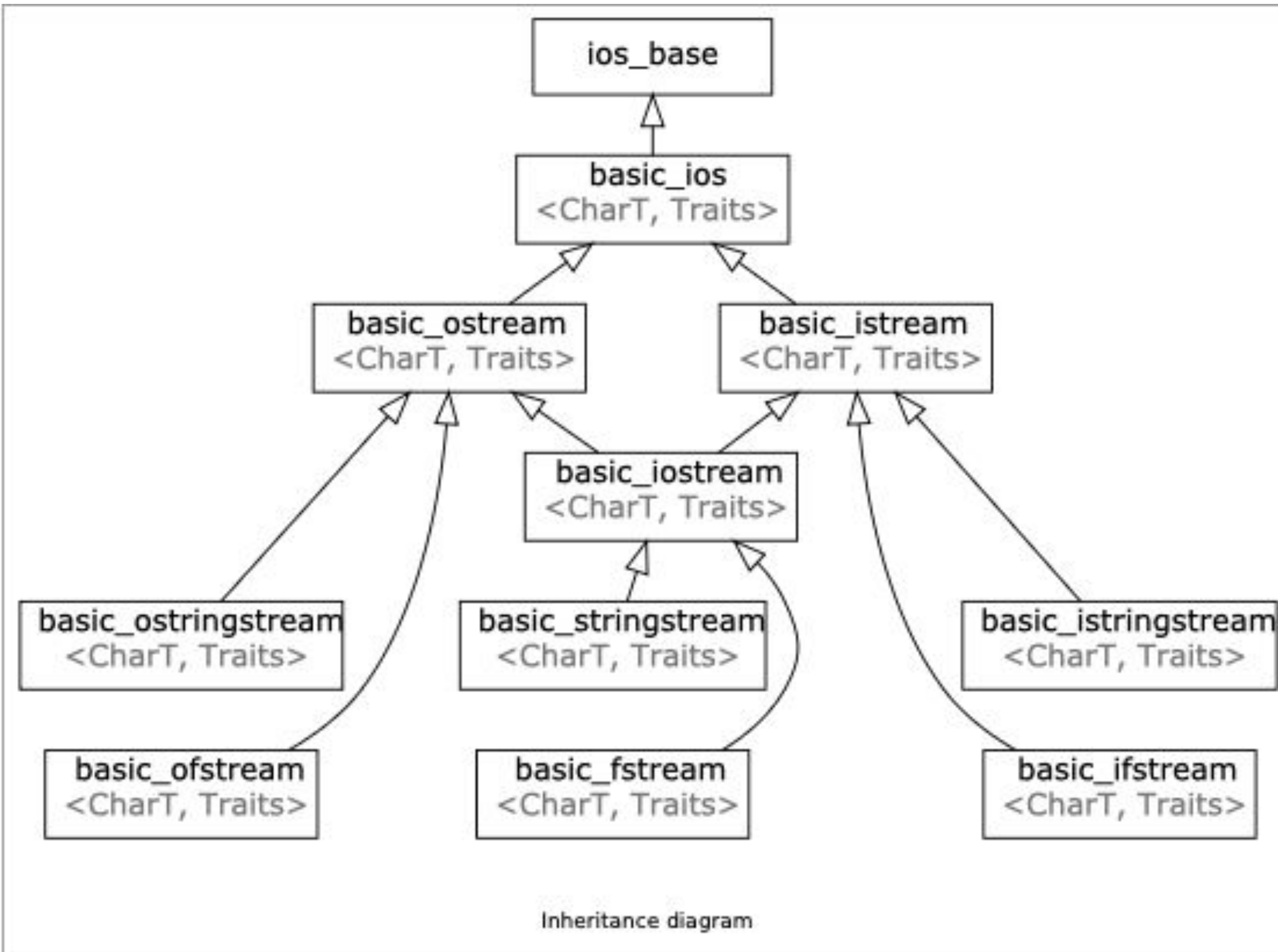
```
int main()
{
    double pi;
    std::cin >> pi;
    /// verify the value of pi!
    std::cout << pi / 2 << '\n';

    return 0;
}
```

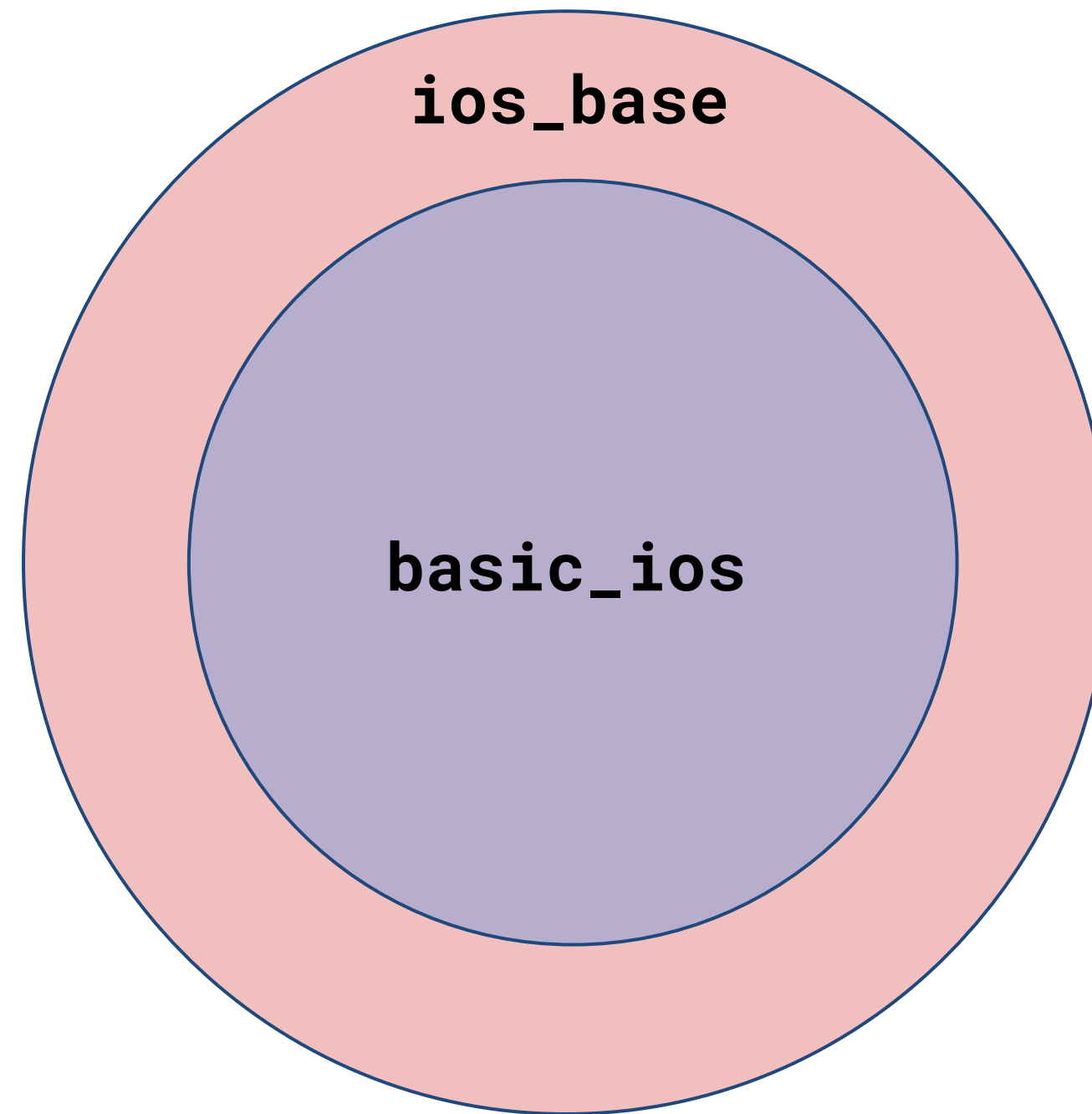
"1.57"

Console

What streams actually are

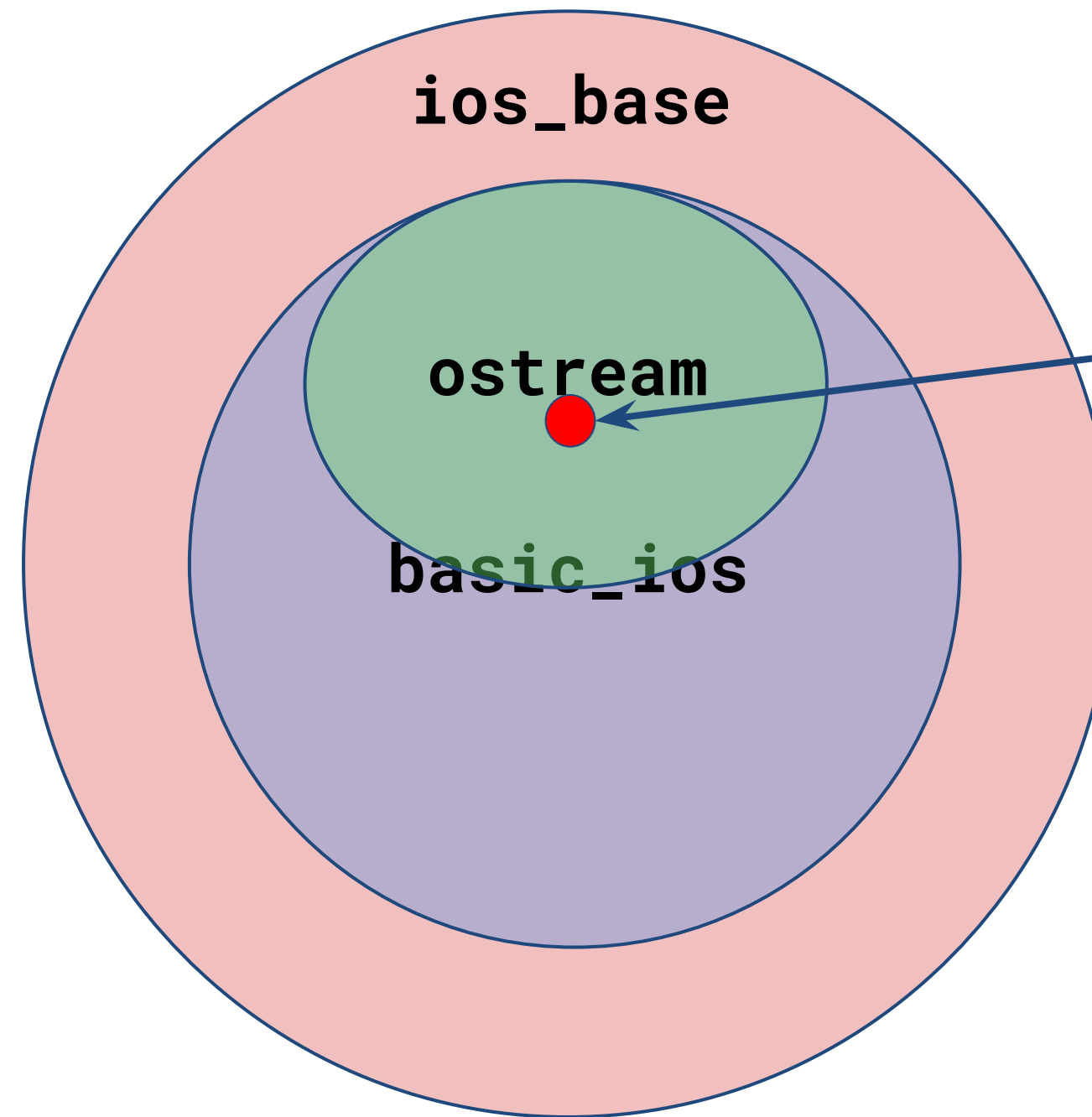


streams and types



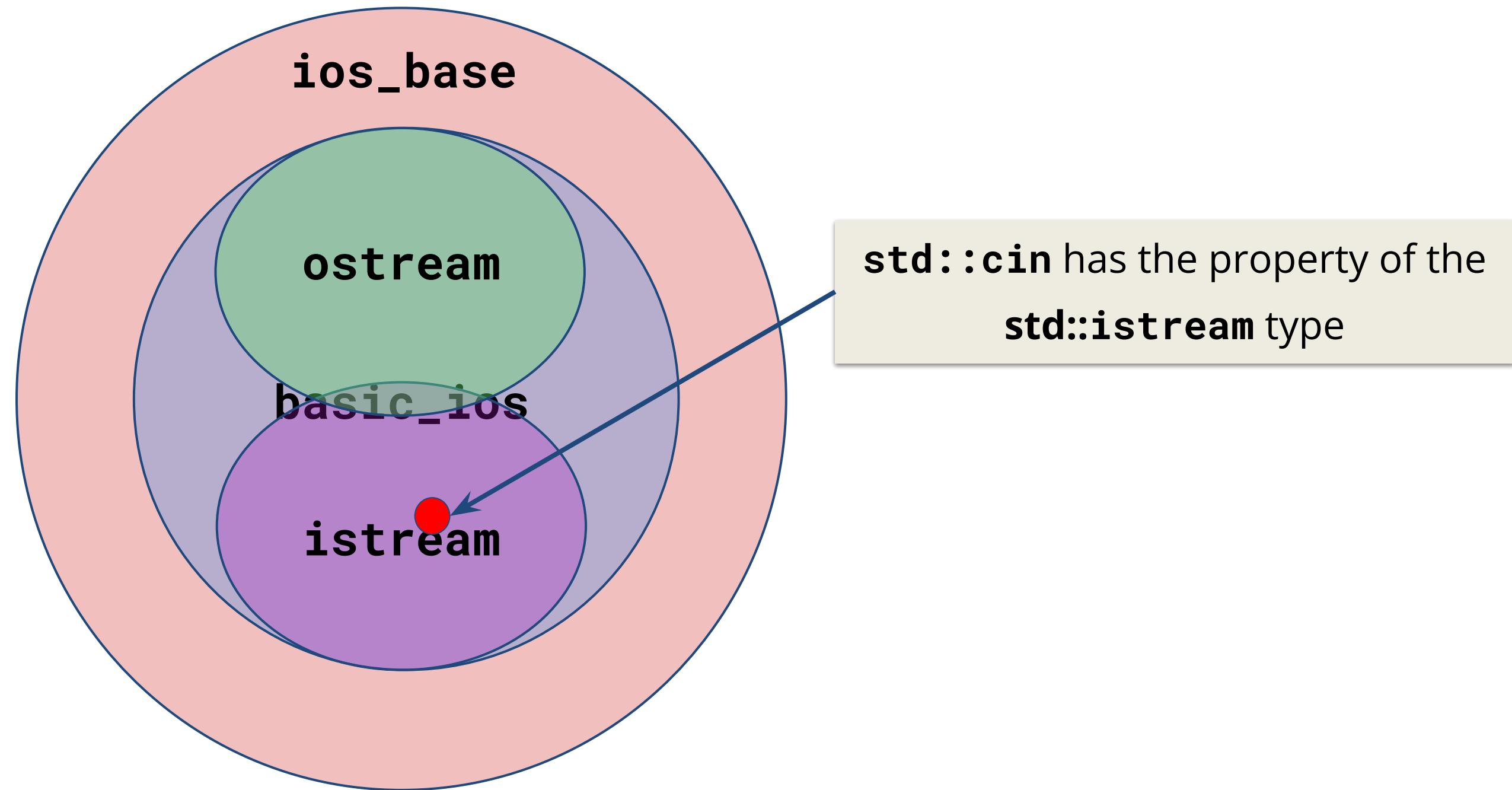
Each of these types are associated with some functionality – more on this later

streams and types

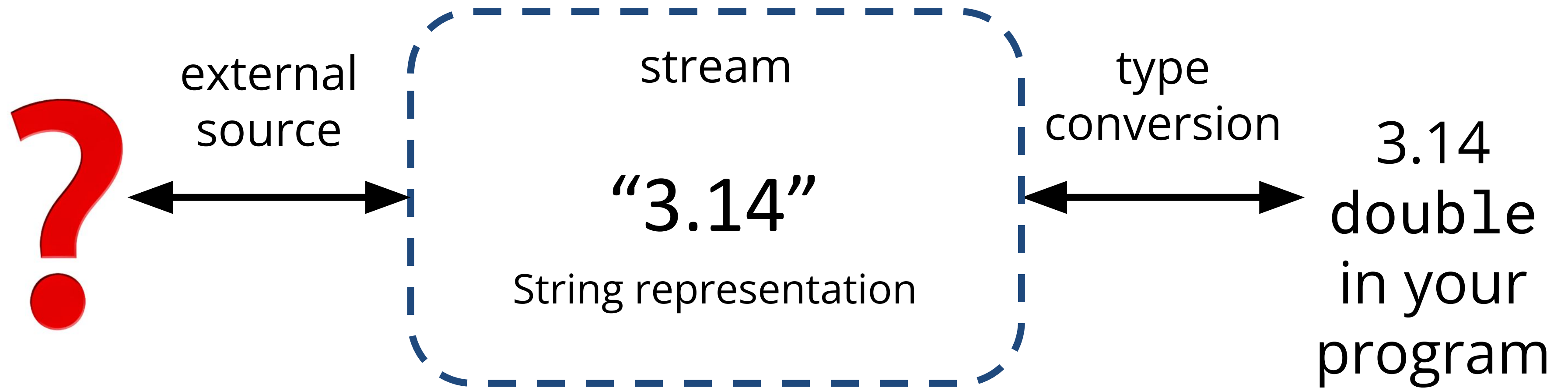


std::cout has the property of the
std::basic_ostream type

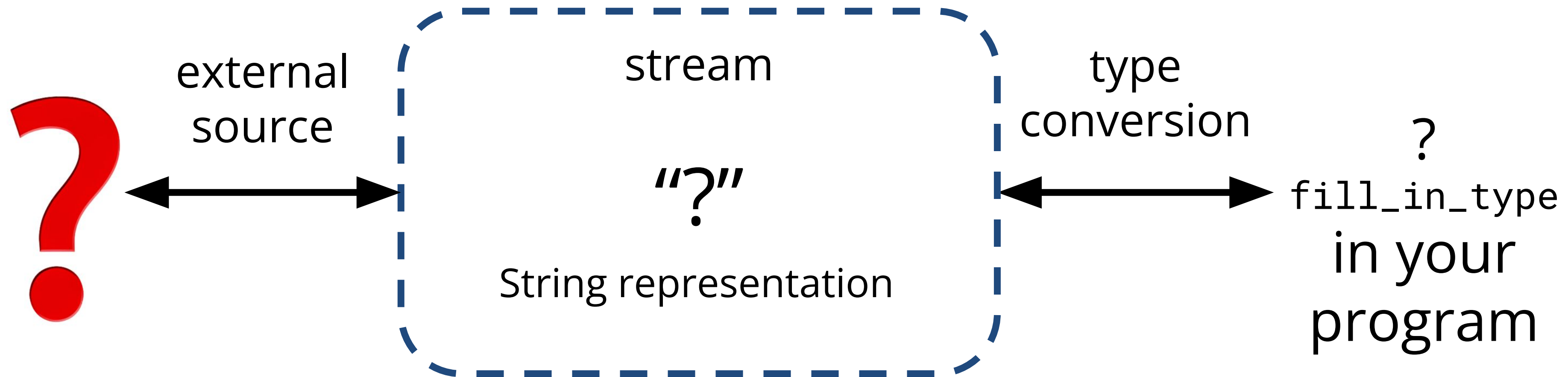
streams and types



Generalizing the Stream



Implementation vs Abstraction



Why is this even useful?

Streams allow for a **universal** way of **dealing with external data**

What streams actually are

Classifying different types of streams

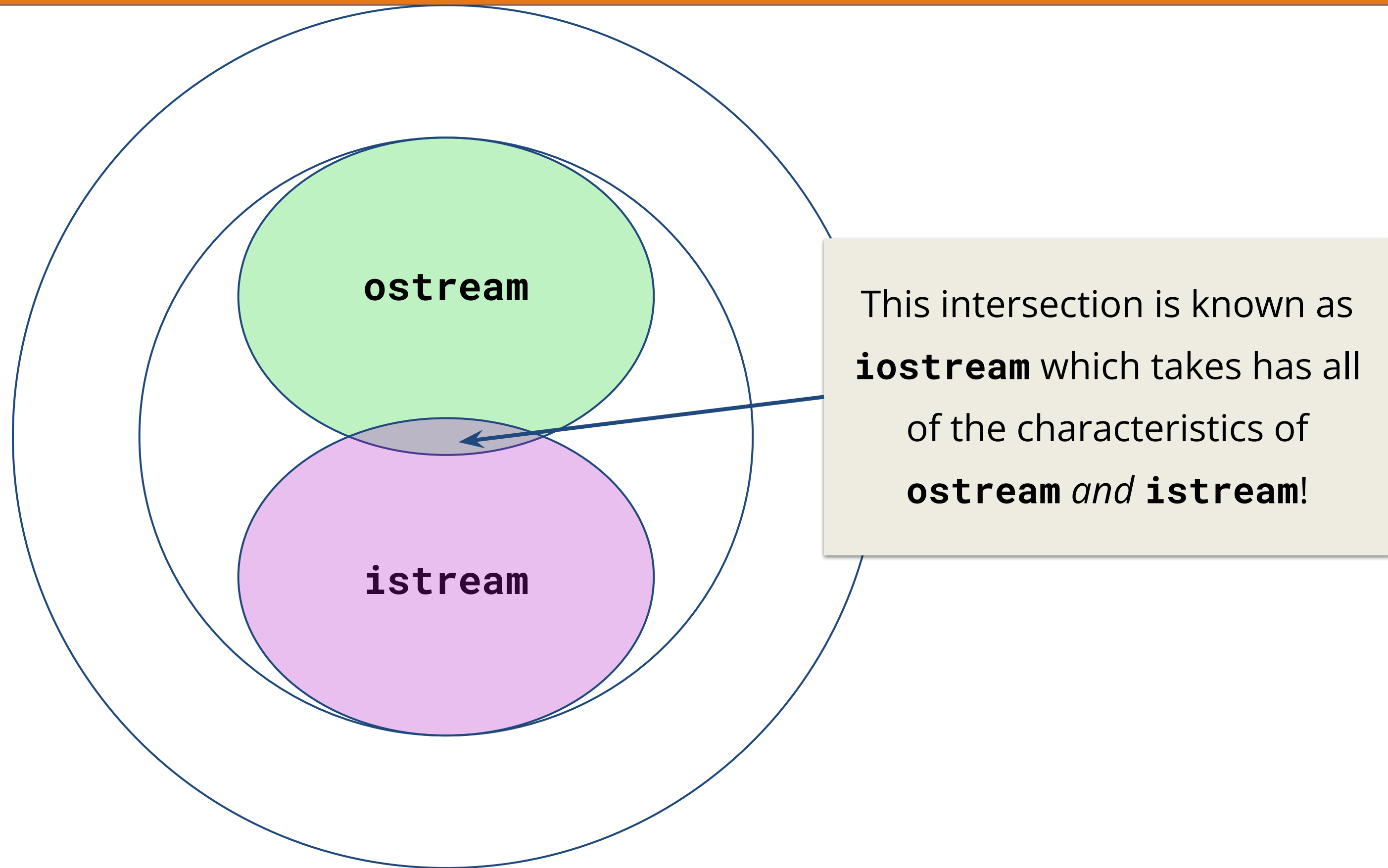
Input streams (I)

- a way to read data from a source
 - Are inherited from **std::istream**
 - ex. reading in something from the console (**std::cin**)
 - primary operator: **>>** (called the extraction operator)

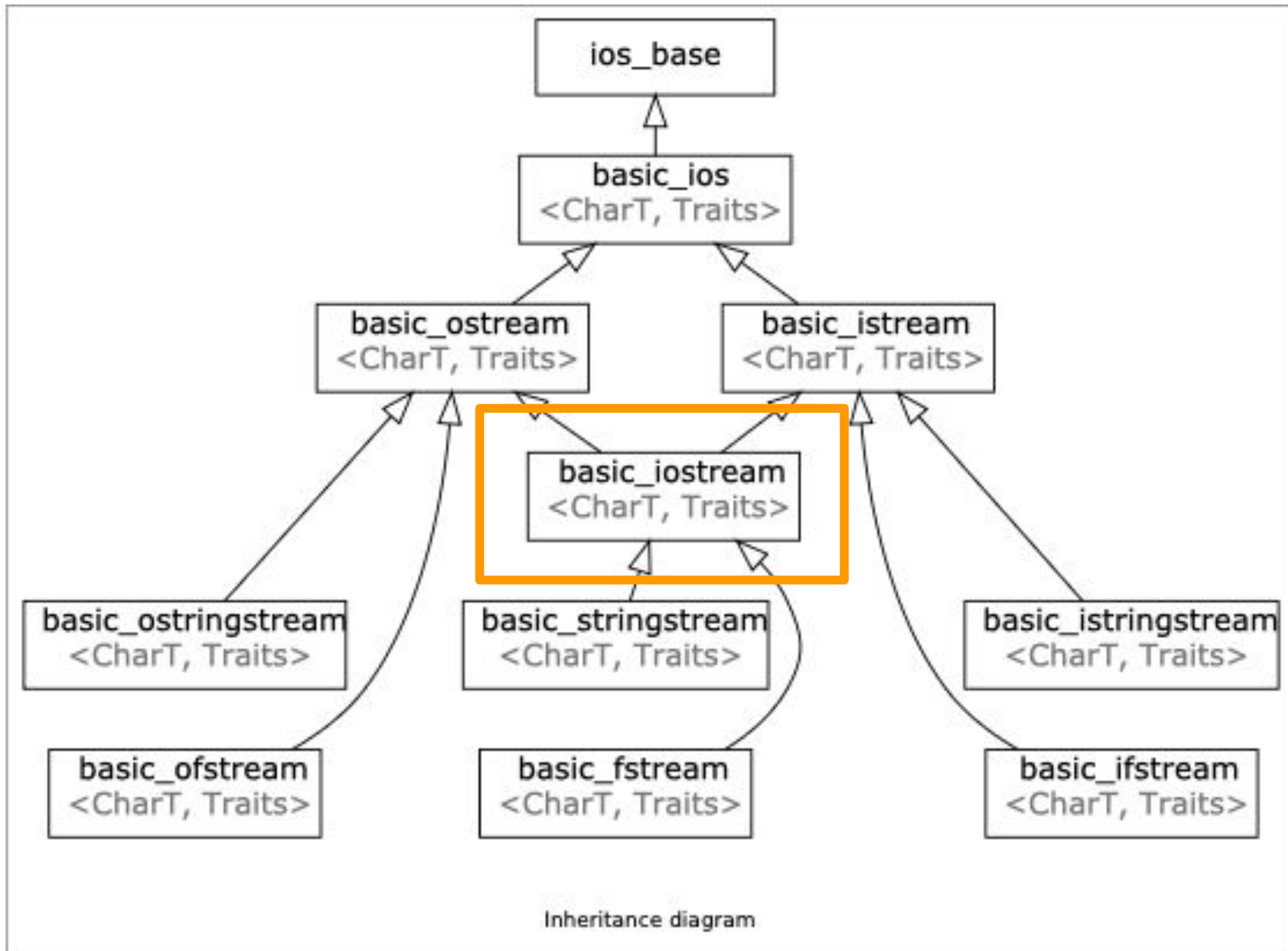
Output streams (O)

- a way to write data to a destination
 - Are inherited from **std::ostream**
 - ex. writing out something to the console (**std::cout**)
 - primary operator: **<<** (called the insertion operator)

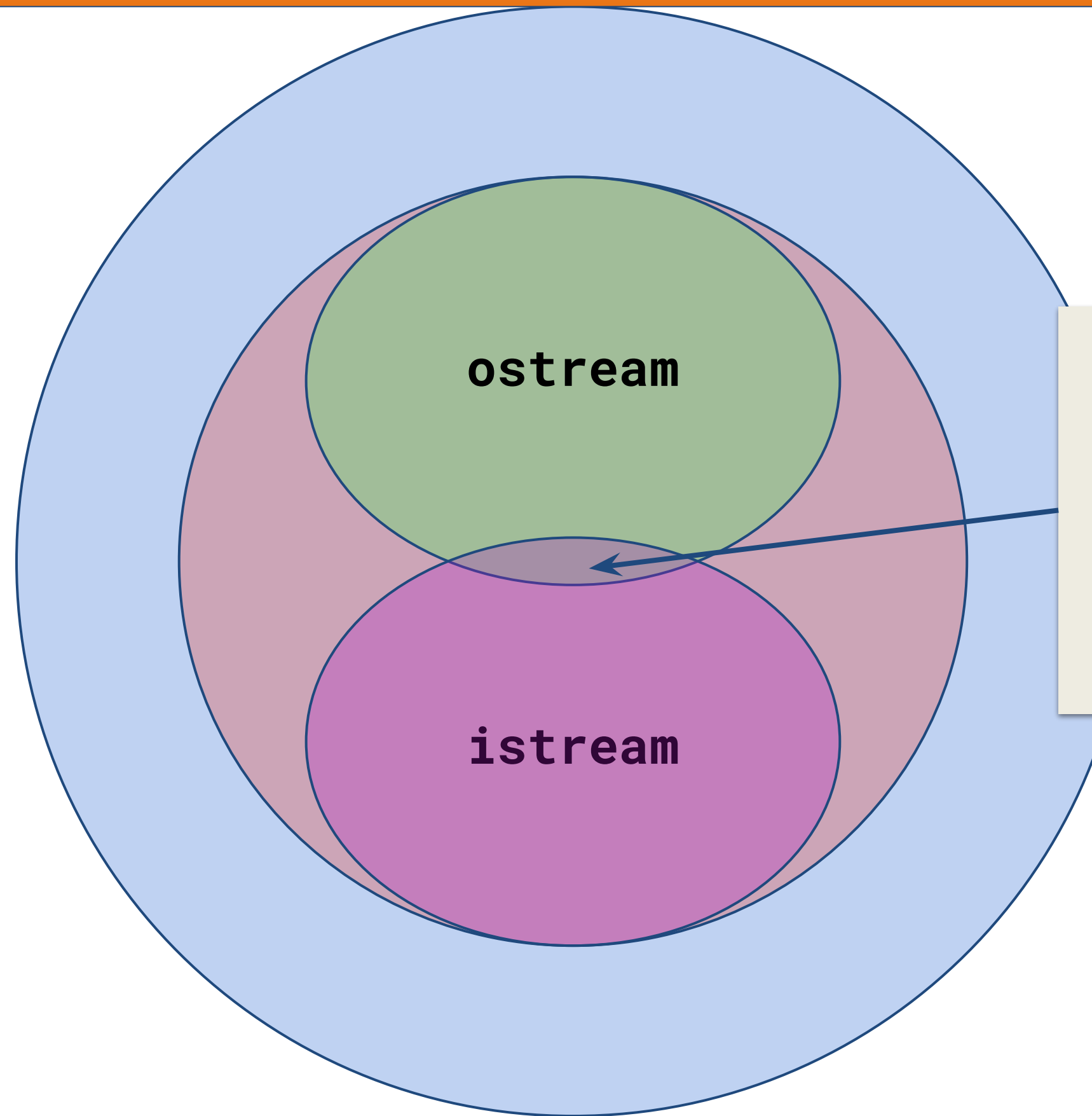
streams and types



What streams actually are




streams and types



This intersection is known as **iostream** which takes has all of the characteristics of **ostream** *and* **istream**!

What questions do we have?



Plan

1. Quick recap
2. What are streams??!!
3. **stringstreams!**
4. cout and cin
5. Output streams
6. Input streams

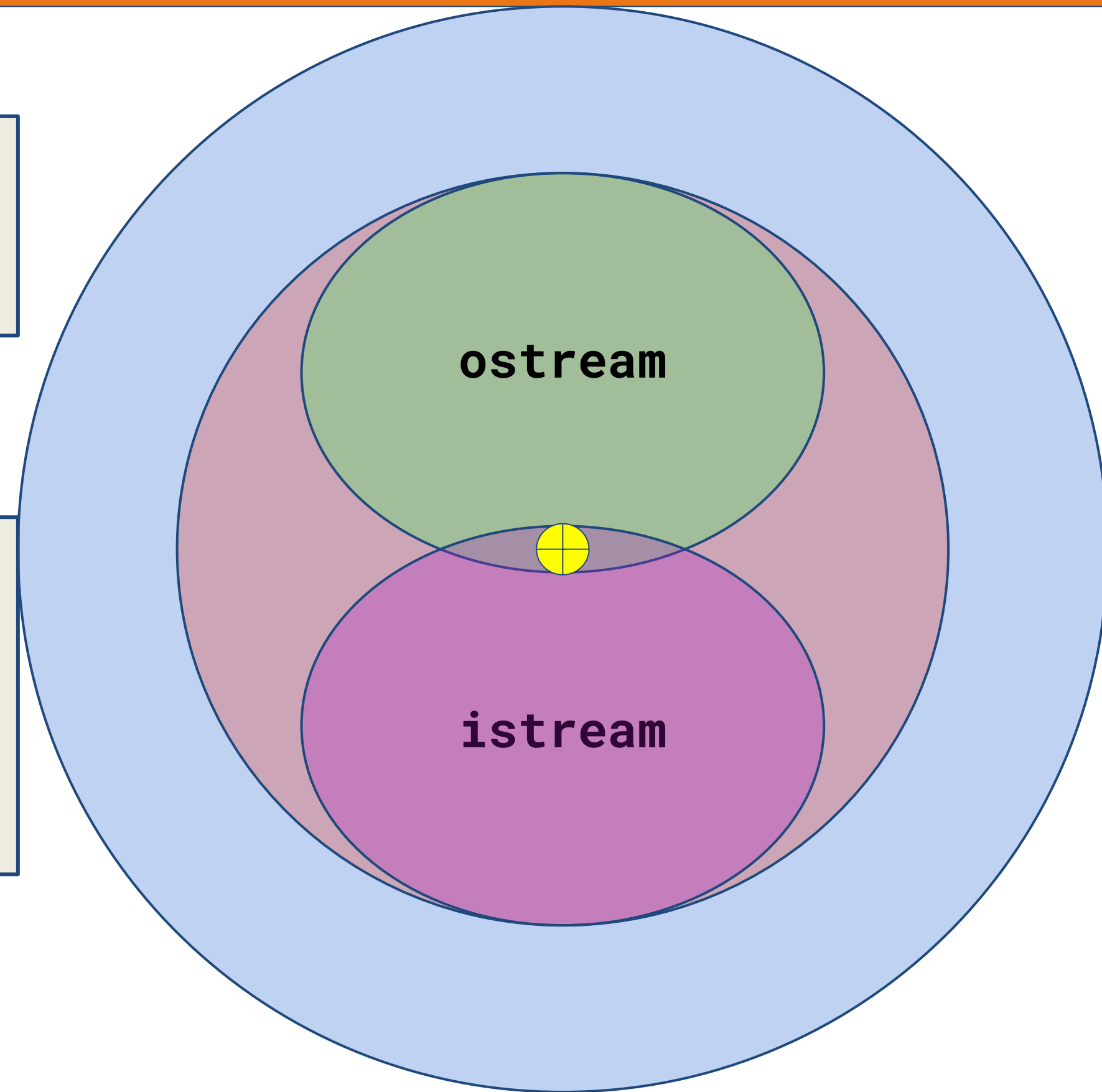
`std::stringstream`

What?

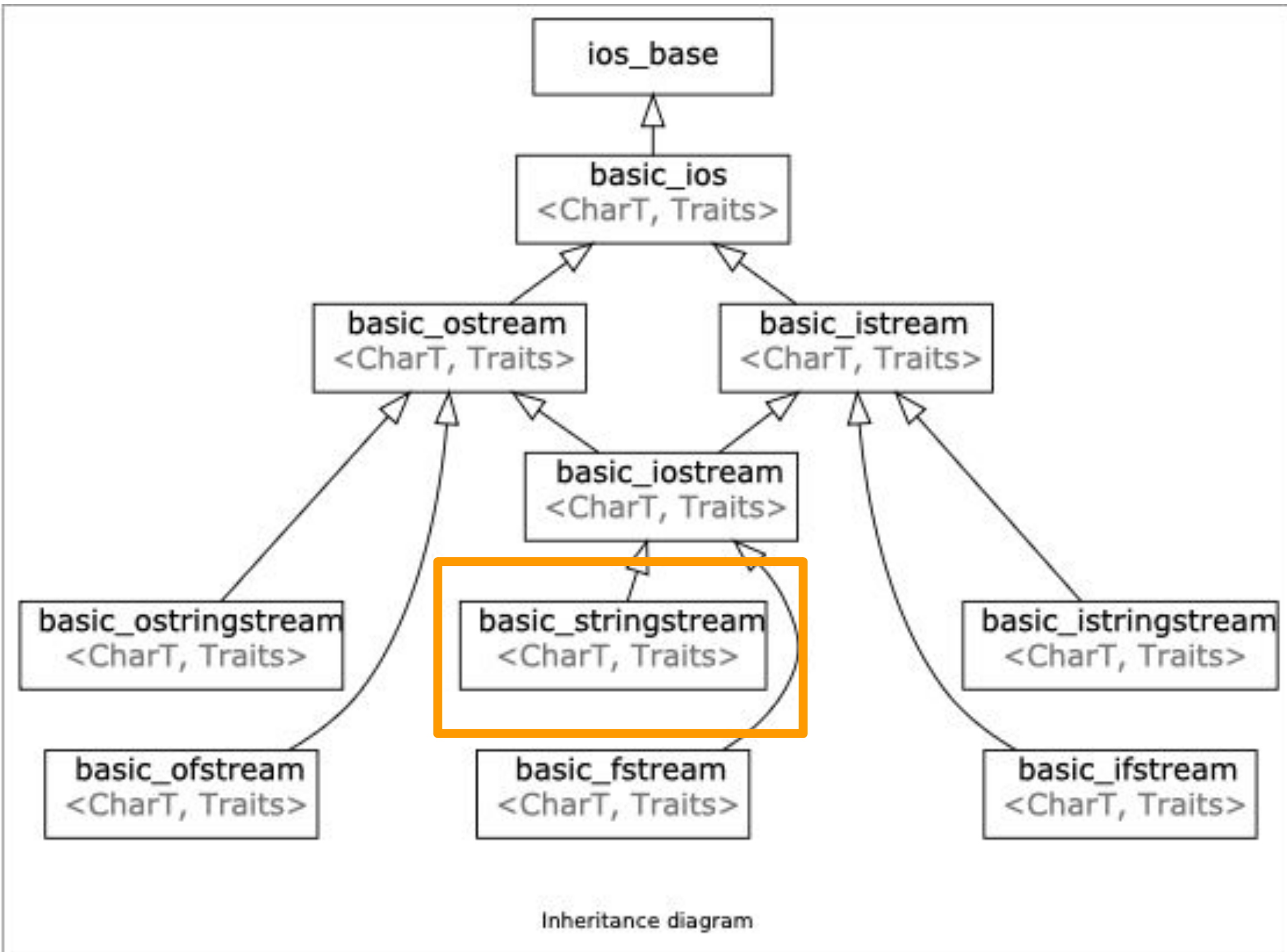
a way to treat strings as streams

Utility?

stringstreams are useful for use-cases that deal with mixing data types




What streams actually are



std::stringstream example

```
void foo() {  
    /// partial Bjarne Quote  
    std::string initial_quote = "Bjarne Stroustrup C makes it easy to shoot  
    yourself in the foot";  
  
    /// create a stringstream  
    std::stringstream ss(initial_quote);  
  
    /// data destinations  
    std::string first;  
    std::string last;  
    std::string language, extracted_quote;  
  
    ss >> first >> last >> language >> extracted_quote;  
    std::cout << first << " " << last << " said this: " << language << " " <<  
    extracted_quote << std::endl;  
}
```



initialize
stringstream with
string constructor

std::stringstream example

```
void foo() {  
    /// partial Bjarne Quote  
    std::string initial_quote = "Bjarne Stroustrup C makes it easy to shoot  
    yourself in the foot";  
  
    /// create a stringstream  
    std::stringstream ss;  
    ss << initial_quote;  
  
    /// data destinations  
    std::string first;  
    std::string last;  
    std::string language, extracted_quote;  
  
    ss >> first >> last >> language >> extracted_quote;  
    std::cout << first << " " << last << " said this: " << language << " " <<  
    extracted_quote << std::endl;  
}
```

since this is a stream we can
also **insert** the
initial_quote like this!

what the stream looks like!

Start



B	j	a	r	n	e		S	t	o	u	s	t	r	u	p		C		m	a	k	e	s		i	t		e	a	s	y		t	o		s	h	o	o	t	
y	o	u	r	s	e	l	f		i	n		t	h	e		f	o	o	t		\n																				


End of stream



std::stringstream example


```
void foo() {  
    /// partial Bjarne Quote  
    std::string initial_quote = "Bjarne Stroustrup C makes it easy to shoot  
    yourself in the foot";  
  
    /// create a stringstream  
    std::stringstream ss(initial_quote);  
  
    /// data destinations  
    std::string first;  
    std::string last;  
    std::string language, extracted_quote;  
  
    ss >> first >> last >> language;  
    std::cout << first << " " << last << " said this: " << language << " " <<  
    extracted_quote << std::endl;  
}
```

Remember! Streams
move data from one
place to another



std::stringstream example


```
void foo() {  
    /// partial Bjarne Quote  
    std::string initial_quote = "Bjarne Stroustrup C makes it easy to shoot  
    yourself in the foot";  
  
    /// create a stringstream  
    std::stringstream ss(initial_quote);  
  
    /// data destinations  
    std::string first;  
    std::string last;  
    std::string language, extracted_quote;  
  
    ss >> first >> last >> language;  
    std::cout << first << " " << last << " said this: " << language << " " <<  
    extracted_quote << std::endl;  
}
```




We're making use of the insertion operator

what the stream looks like!


```
ss >> first >> last >> language;
```




B	j	a	r	n	e		S	t	o	u	s	t	r	u	p		C		m	a	k	e	s		i	t		e	a	s	y		t	o		s	h	o	o	t	
y	o	u	r	s	e	l	f		i	n		t	h	e		f	o	o	t		\n																				



First

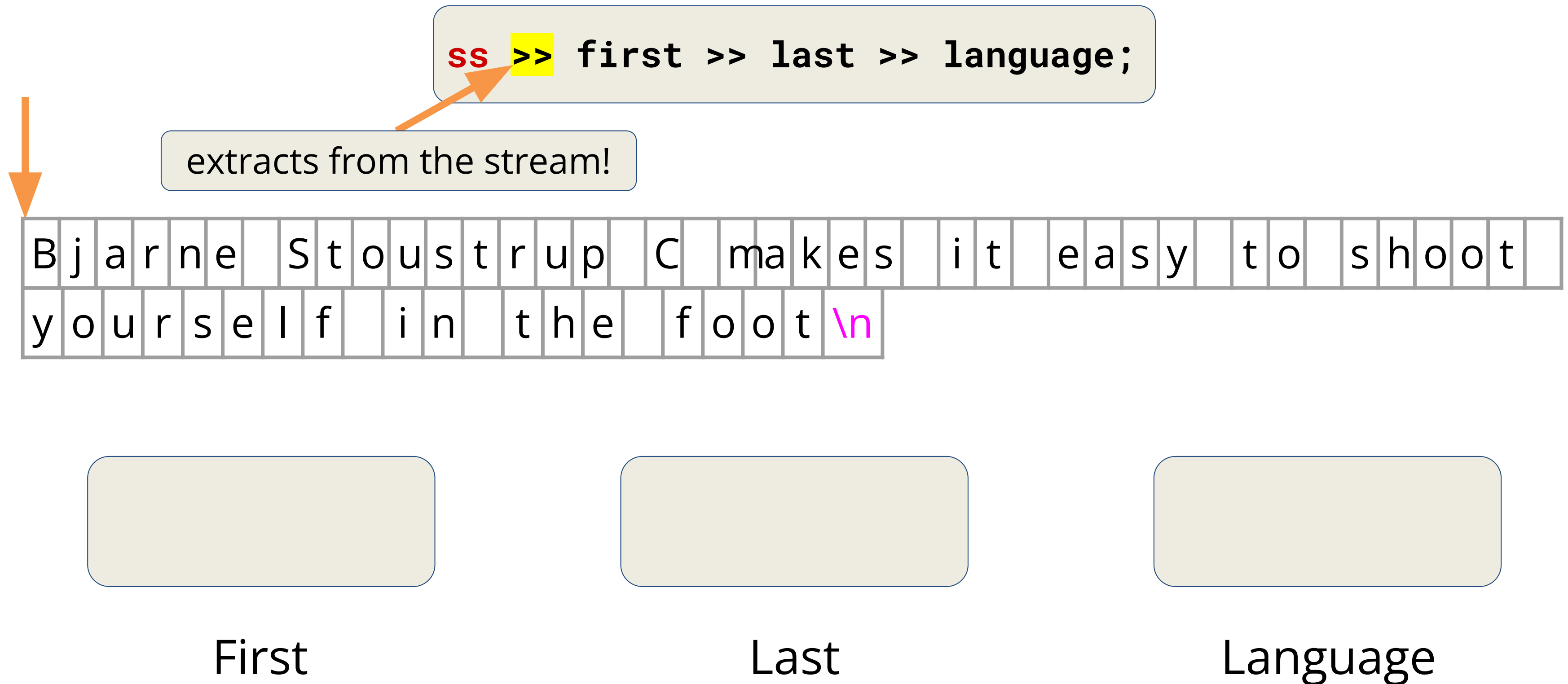


Last



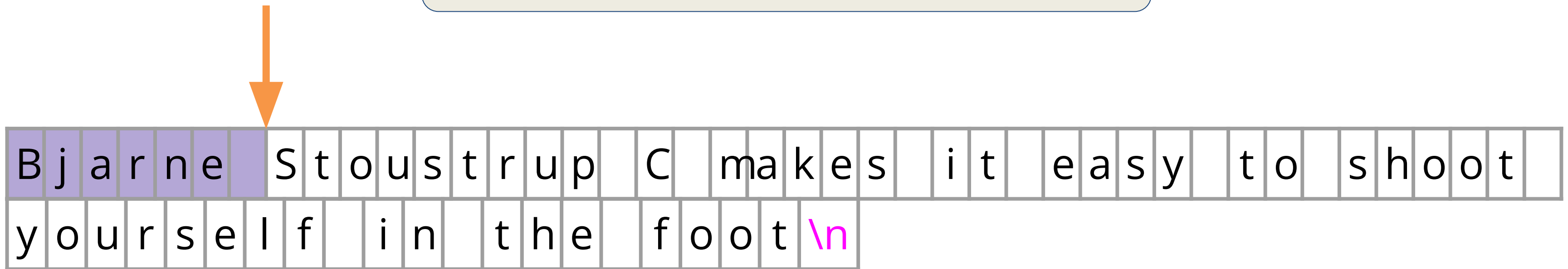
Language

what the stream looks like!



what the stream looks like!

```
ss >> first >> last >> language;
```



Bjarne

First

Last

Language

what the stream looks like!

```
ss >> first >> last >> language;
```



B	j	a	r	n	e		S	t	o	u	s	t	r	u	p	C		m	a	k	e	s		i	t		e	a	s	y		t	o		s	h	o	o	t
y	o	u	r	s	e	l	f		i	n		t	h	e		f	o	o	t	\n																			

Bjarne

First

Stroustrup

Last

Language

what the stream looks like!

```
ss >> first >> last >> language;
```



B	j	a	r	n	e		S	t	o	u	s	t	r	u	p		C		m	a	k	e	s		i	t		e	a	s	y		t	o		s	h	o	o	t	
y	o	u	r	s	e	l	f		i	n		t	h	e		f	o	o	t		\n																				

Bjarne

First


Stroustrup

Last

C

Language

std::stringstream example

```
void foo() {  
    /// partial Bjarne Quote  
    std::string initial_quote = "Bjarne Stroustrup C makes it easy to shoot  
    yourself in the foot";  
  
    /// create a stringstream  
    std::stringstream ss(initial_quote);  
  
    /// data destinations  
    std::string first;  
    std::string last;  
    std::string language, extracted_quote;   
  
    ss >> first >> last >> language;  
    std::cout << first << " " << last << " said this: " << language << " " <<  
    extracted_quote << std::endl;  
}
```

We want to extract the quote!

what the stream looks like!

```
ss >> first >> last >> language >> extracted_quote;
```



B	j	a	r	n	e		S	t	o	u	s	t	r	u	p		C		m	a	k	e	s		i	t		e	a	s	y		t	o		s	h	o	o	t	
y	o	u	r	s	e	l	f		i	n		t	h	e		f	o	o	t		\	n																			

Bjarne

First

Stroustrup

Last

C

Language

what the stream looks like!

Problem:

?

```
ss >> first >> last >> language >> extracted_quote;
```



B	j	a	r	n	e		S	t	o	u	s	t	r	u	p		C		m	a	k	e	s		i	t		e	a	s	y		t	o		s	h	o	o	t	
y	o	u	r	s	e	l	f		i	n		t	h	e		f	o	o	t		\	n																			

Bjarne

First

Stroustrup

Last

C

Language

what the stream looks like!

Problem:

The >> operator only reads until the next whitespace!

```
ss >> first >> last >> language >> extracted_quote;
```



B	j	a	r	n	e		S	t	o	u	s	t	r	u	p		C		m	a	k	e	s		i	t		e	a	s	y		t	o		s	h	o	o	t	
y	o	u	r	s	e	l	f		i	n		t	h	e		f	o	o	t		\n																				

Bjarne

First

Stroustrup

Last

C

Language

what the stream looks like!

Problem:

The >> operator only reads until the next whitespace!

```
ss >> first >> last >> language >> extracted_quote;
```



B	j	a	r	n	e		S	t	o	u	s	t	r	u	p		C		m	a	k	e	s		i	t		e	a	s	y		t	o		s	h	o	o	t
y	o	u	r	s	e	l	f		i	n		t	h	e		f	o	o	t		\n																			

Bjarne

First

Stroustrup

Last

C

Language

Use `getline()`!

`istream& getline(istream& is, string& str, char delim)`

- **`getline()`** reads an input stream, **`is`**, up until the **`delim`** char and stores it in some buffer, **`str`**.

Use `getline()`!

`istream& getline(istream& is, string& str, char delim)`

- `getline()` reads an input stream, `is`, up until the `delim` char and stores it in some buffer, `str`.
- The `delim` char is by default `'\n'`.

Use `getline()` !

`istream& getline(istream& is, string& str, char delim)`

- `getline()` reads an input stream, `is`, up until the `delim` char and stores it in some buffer, `str`.
- The `delim` char is by default `'\n'`.
- `getline()` *consumes* the `delim` character!
 - PAY ATTENTION TO THIS :)

use `std::getline()`!

```
ss >> first >> last >> language >> extracted_quote;
```



B	j	a	r	n	e		S	t	o	u	s	t	r	u	p		C		m	a	k	e	s		i	t		e	a	s	y		t	o		s	h	o	o	t	
y	o	u	r	s	e	l	f		i	n		t	h	e		f	o	o	t		\	n																			

Bjarne

First

Stroustrup

Last


C

Language

std::stringstream example

```
void foo() {  
    /// partial Bjarne Quote  
    std::string initial_quote = "Bjarne Stroustrup C makes it easy to shoot  
    yourself in the foot";  
  
    /// create a stringstream  
    std::stringstream ss(initial_quote);  
  
    /// data destinations  
    std::string first;  
    std::string last;  
    std::string language, extracted_quote;  
    ss >> first >> last >> language;  
    std::getline(ss, extracted_quote);  
    std::cout << first << " " << last << " said this: ' " << language << " " <<  
    extracted_quote + "' " << std::endl;  
}
```

What questions do we have?



Plan

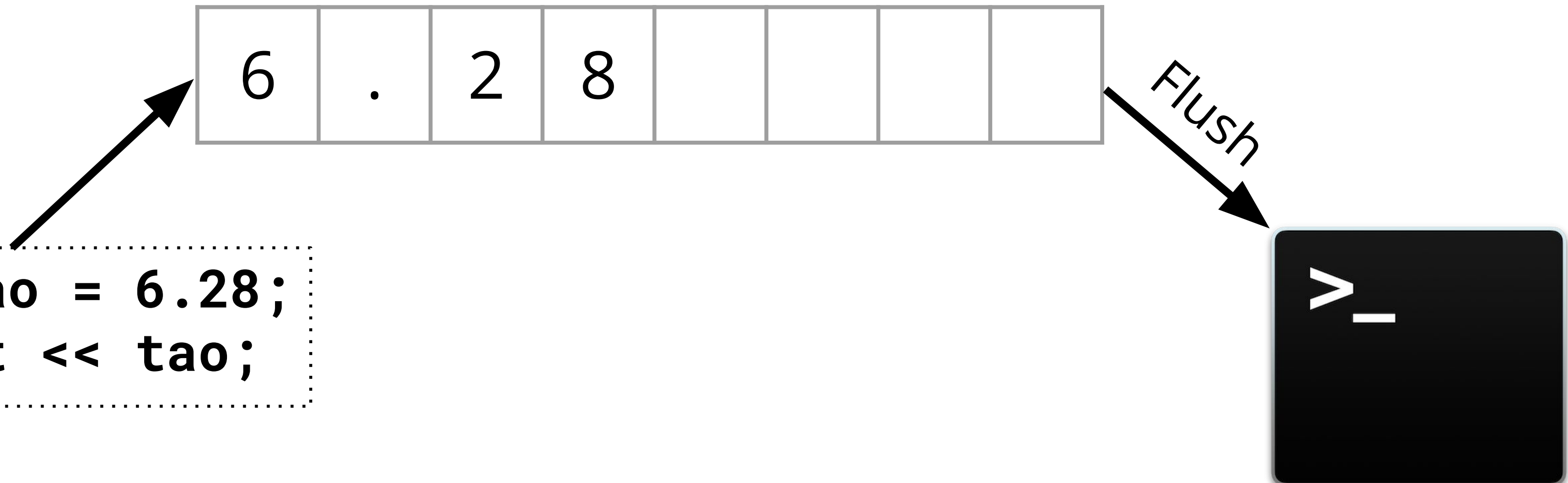
1. Quick recap
2. What are streams??!!
3. `stringstreams`!
4. **`cout` and `cin`**
5. Output streams
6. Input streams

Output Streams

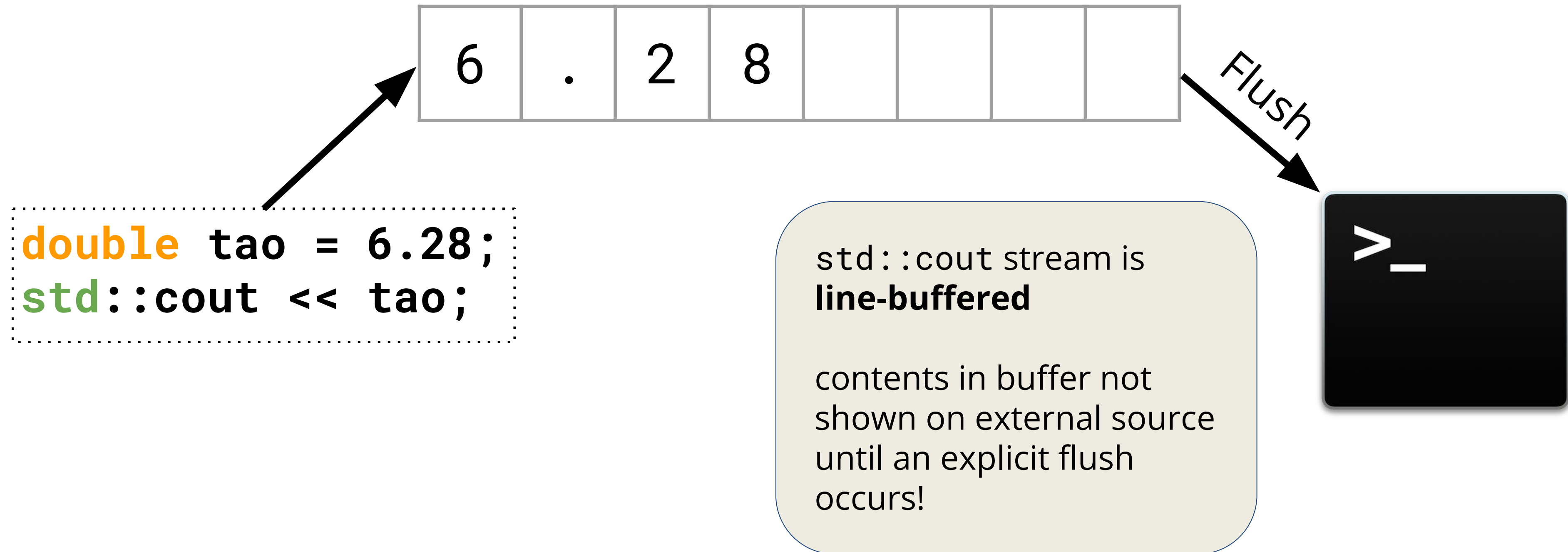
- a way to write data to a destination/external source
 - ex. writing out something to the console (`std::cout`)
 - use the `<<` operator to **send** to the output stream

Zooming in on Output Streams!


Character in output streams are stored in an intermediary buffer before being flushed to the destination



Zooming in on Output Streams!



Zooming in on Output Streams!



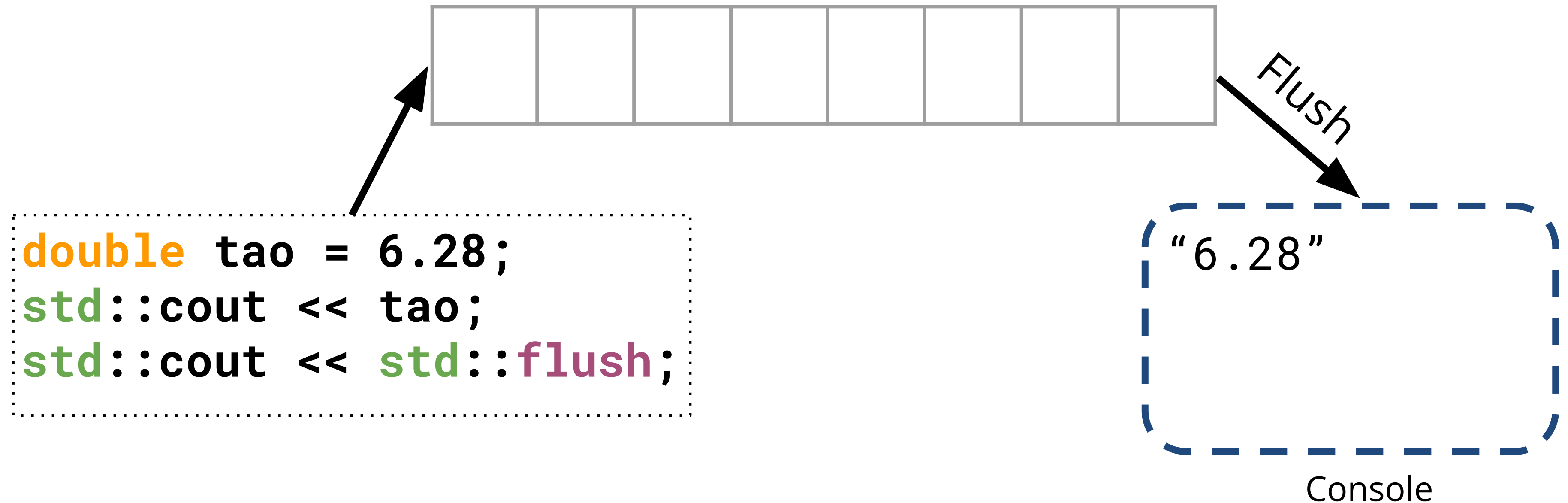
Flush



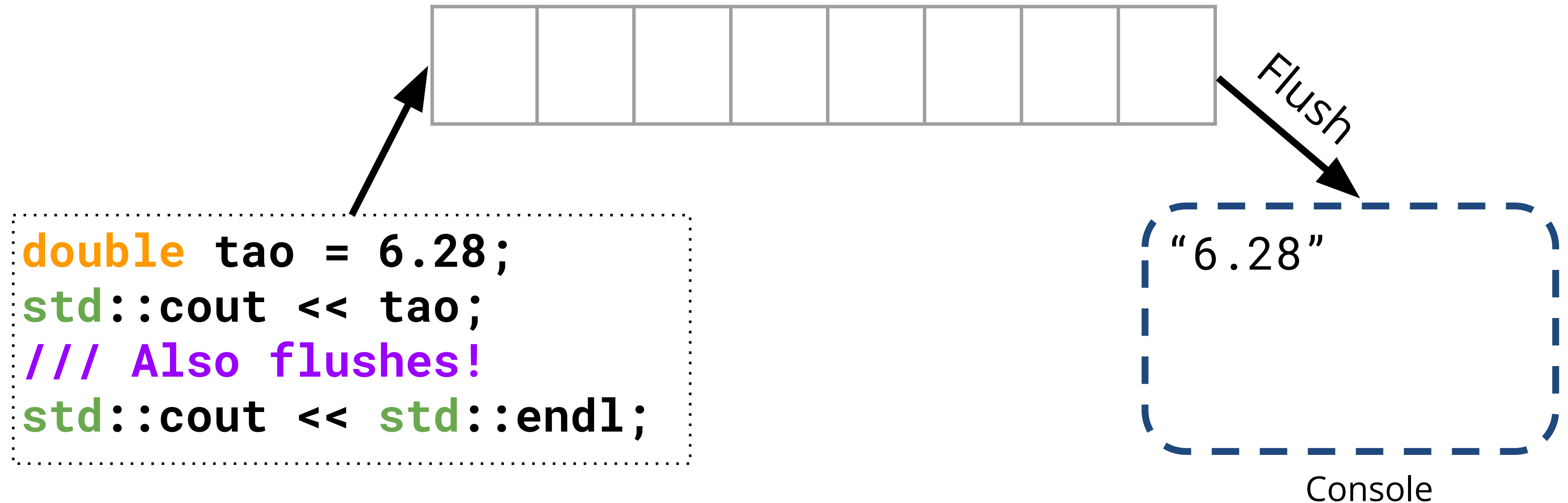
Console

```
double tao = 6.28;  
std::cout << tao;  
std::cout << std::flush;
```

Zooming in on Output Streams!



Zooming in on Output Streams!



std::endl

```
int main()
{
    for (int i=1; i <= 5; ++i) {
        std::cout << i << std::endl;
    }
    return 0;
}
```

Output:

"1"
"2"
"3"
"4"
"5"

std::endl tells the
cout stream to end the
line!

Here's without `std::endl`

```
int main()
{
    for (int i=1; i <= 5; ++i) {
        std::cout << i;
    }
    return 0;
}
```

Output:

"12345"

std::endl

```
int main()
{
    for (int i=1; i <= 5; ++i) {
        std::cout << i << std::endl;
    }
    return 0;
}
```

Output:

"1"
"2"
"3"
"4"
"5"

std::endl also tells the stream to **flush**

std::endl

```
int main()
{
    → for (int i=1; i <= 5; ++i) {
        std::cout << i << std::endl;
    }
    return 0;
}
```

1

i

intermediate buffer



Output:

std::endl **also** tells the stream to **flush**

std::endl

```
int main()
{
    for (int i=1; i <= 5; ++i) {
        → std::cout << i << std::endl;
    }
    return 0;
}
```

1
i

std::endl also tells the stream to **flush**

intermediate buffer

'1'	'\n'						
-----	------	--	--	--	--	--	--

endl also flushes! So it is immediately sent to destination

Output:

std::endl

```
int main()
{
    for (int i=1; i <= 5; ++i) {
        std::cout << i << std::endl;
    }
    return 0;
}
```

2
i

intermediate buffer



When a stream is flushed
the **intermediate buffer**
is cleared!

Output:

"1"

std::endl also tells the
stream to **flush**

std::endl

```
int main()
{
    for (int i=1; i <= 5; ++i) {
        → std::cout << i << std::endl;
    }
    return 0;
}
```

2
i

std::endl **also** tells the stream to **flush**

intermediate buffer

2	'\n'						
---	------	--	--	--	--	--	--

Next integer is put into the stream and immediately flushed!

Output:

"1"

std::endl

```
int main()
{
    for (int i=1; i <= 5; ++i) {
        std::cout << i << std::endl;
    }
    return 0;
}
```

3
i

intermediate buffer



Next integer is put into the stream and immediately flushed!

Output:

"1"
"2"

std::endl **also** tells the stream to **flush**

std::endl

```
int main()
{
    for (int i=1; i <= 5; ++i) {
        → std::cout << i << std::endl;
    }
    return 0;
}
```

3
i

std::endl **also** tells the stream to **flush**

intermediate buffer

3	'\n'						
---	------	--	--	--	--	--	--

Next integer is put into the stream and immediately flushed!

Output:

"1"
"2"

std::endl

```
int main()
{
    → for (int i=1; i <= 5; ++i) {
        std::cout << i << std::endl;
    }
    return 0;
}
```

4
i

std::endl **also** tells the stream to **flush**

intermediate buffer



Next integer is put into the stream and immediately flushed!

Output:

"1"
"2"
"3"

std::endl

```
int main()
{
    for (int i=1; i <= 5; ++i) {
        → std::cout << i << std::endl;
    }
    return 0;
}
```

4
i

std::endl **also** tells the stream to **flush**

intermediate buffer

4	'\n'						
---	------	--	--	--	--	--	--

Next integer is put into the stream and immediately flushed!

Output:

"1"
"2"
"3"

std::endl

```
int main()
{
    for (int i=1; i <= 5; ++i) {
        std::cout << i << std::endl;
    }
    return 0;
}
```

5
i

std::endl **also** tells the stream to **flush**

intermediate buffer



Next integer is put into the stream and immediately flushed!

Output:

"1"
"2"
"3"
"4"

std::endl

```
int main()
{
    for (int i=1; i <= 5; ++i) {
        → std::cout << i << std::endl;
    }
    return 0;
}
```

5
i

std::endl **also** tells the stream to **flush**

intermediate buffer

5	'\n'						
---	------	--	--	--	--	--	--

Next integer is put into the stream and immediately flushed!

Output:

"1"
"2"
"3"
"4"

std::endl

```
int main()
{
    for (int i=1; i <= 5; ++i) {
        → std::cout << i << std::endl;
    }
    return 0;
}
```

5
i

std::endl **also** tells the stream to **flush**

intermediate buffer



Next integer is put into the stream and immediately flushed!

Output:

"1"
"2"
"3"
"4"
"5"

std::endl

```
int main()
{
    for (int i=1; i <= 5; ++i) {
        std::cout << i << std::endl;
    }
    return 0;
}
```

5
i

std::endl also tells the stream to **flush**

intermediate buffer



flushing is an expensive operation!

Output:

"1"
"2"
"3"
"4"
"5"

'\n' 🤠

```
int main()
{
    for (int i=1; i <= 5; ++i) {
        std::cout << i << '\n';
    }
    return 0;
}
```

1
i

Let's try just adding the
'\n' character

intermediate buffer



C++ is (kinda)
smart! It knows
when to auto flush

Output:

'\n' 🤠

```
int main()
{
    for (int i=1; i <= 5; ++i) {
        → std::cout << i << '\n';
    }
    return 0;
}
```

1
i

Let's try just adding the
'\n' character

intermediate buffer

1	'\n'						
---	------	--	--	--	--	--	--

C++ is (kinda)
smart! It knows
when to auto flush

Output:

'\n' 🤠

```
int main()
{
    for (int i=1; i <= 5; ++i) {
        std::cout << i << '\n';
    }
    return 0;
}
```

2
i

Let's try just adding the
'\n' character

intermediate buffer

1	'\n'						
---	------	--	--	--	--	--	--

C++ is (kinda)
smart! It knows
when to auto flush

Output:

'\n' 🤠

```
int main()
{
    for (int i=1; i <= 5; ++i) {
        → std::cout << i << '\n';
    }
    return 0;
}
```

2
i

Let's try just adding the
'\n' character

intermediate buffer

1	'\n'	2	'\n'				
---	------	---	------	--	--	--	--

C++ is (kinda)
smart! It knows
when to auto flush

Output:

'\n' 🤠

```
int main()
{
    for (int i=1; i <= 5; ++i) {
        std::cout << i << '\n';
    }
    return 0;
}
```

3
i

Let's try just adding the
'\n' character

intermediate buffer

1	'\n'	2	'\n'				
---	------	---	------	--	--	--	--

C++ is (kinda)
smart! It knows
when to auto flush

Output:

'\n' 🤠

```
int main()
{
    for (int i=1; i <= 5; ++i) {
        → std::cout << i << '\n';
    }
    return 0;
}
```

3
i

Let's try just adding the
'\n' character

intermediate buffer

1	'\n'	2	'\n'	3	'\n'		
---	------	---	------	---	------	--	--

C++ is (kinda)
smart! It knows
when to auto flush

Output:

'\n' 🤠

```
int main()
{
    for (int i=1; i <= 5; ++i) {
        std::cout << i << '\n';
    }
    return 0;
}
```

4
i

Let's try just adding the
'\n' character

intermediate buffer

1	'\n'	2	'\n'	3	'\n'		
---	------	---	------	---	------	--	--

C++ is (kinda)
smart! It knows
when to auto flush

Output:

'\n'



```
int main()
{
    for (int i=1; i <= 5; ++i) {
        → std::cout << i << '\n';
    }
    return 0;
}
```

4

i

Let's try just adding the
'\n' character

intermediate buffer

1	'\n'	2	'\n'	3	'\n'	4	'\n'
---	------	---	------	---	------	---	------

C++ is (kinda)
smart! It knows
when to auto flush

Output:

'\n' 🤠

```
int main()
{
→ for (int i=1; i <= 5; ++i) {
    std::cout << i << '\n';
}
return 0;
}
```

5
i

Let's try just adding the
'\n' character

intermediate buffer

1	'\n'	2	'\n'	3	'\n'	4	'\n'
---	------	---	------	---	------	---	------

C++ is (kinda)
smart! It knows
when to auto flush

Output:

'\n' 🤠

```
int main()
{
    for (int i=1; i <= 5; ++i) {
        → std::cout << i << '\n';
    }
    return 0;
}
```

5
i

Let's try just adding the
'\n' character

intermediate buffer

1	'\n'	2	'\n'	3	'\n'	4	'\n'
---	------	---	------	---	------	---	------

😱🤯 Our
intermediate buffer
is full!

Output:

'\n' 🤠

```
int main()
{
    for (int i=1; i <= 5; ++i) {
        → std::cout << i << '\n';
    }
    return 0;
}
```

5
i

Let's try just adding the
'\n' character

intermediate buffer



C++: FLUSH

Output:

"1"
"2"
"3"
"4"

'\n' 🤠

```
int main()
{
    for (int i=1; i <= 5; ++i) {
        → std::cout << i << '\n';
    }
    return 0;
}
```

5
i

Let's try just adding the
'\n' character

intermediate buffer

5	'\n'						
---	------	--	--	--	--	--	--

Yay!

Output:

"1"
"2"
"3"
"4"

'\n' 🤠

```
int main()
{
    for (int i=1; i <= 5; ++i) {
        std::cout << i << '\n';
    }
    return 0;
}
```

intermediate buffer

--	--	--	--	--	--	--	--

Yay!

Output:

"1"
"2"
"3"
"4"
"5"

Let's try just adding the
'\n' character

Recall

- **cerr** and **clog**

cerr: used to output errors (unbuffered)

clog: used for non-critical event logging
(buffered)

read more here: [GeeksForGeeks](#)

A shoutout and clarification

So there's a small caveat to this

A shoutout and clarification

However, upon testing these examples, I observed that `'\n'` seems to flush the buffer in a manner similar to `std::cout`. Further research led me to the [C++ Reference `std::endl`](#), which states, "In many implementations, standard output is line-buffered, and writing `'\n'` causes a flush anyway, unless `std::ios::sync_with_stdio(false)` was executed." This suggests that in many standard outputs, `'\n'` behaves the same as `std::cout`. Additionally, when I appended `| cat` to my program, I noticed that in file output, `'\n'` does not immediately flush the buffer.

In case you're looking at these slides Aolin, thank you for pointing this out!

A shoutout and clarification

However, upon testing these examples, I observed that `'\n'` seems to flush the buffer in a manner similar to `std::cout`. Further research led me to the [C++ Reference `std::endl`](#), which states, "In many implementations, standard output is line-buffered, and writing `'\n'` causes a flush anyway, unless `std::ios::sync_with_stdio(false)` was executed." This suggests that in many standard outputs, `'\n'` behaves the same as `std::cout`. Additionally, when I appended `| cat` to my program, I noticed that in file output, `'\n'` does not immediately flush the buffer.

In case you're looking at these slides Aolin, thank you for pointing this out!

A shoutout and clarification

```
int main()
{
    std::ios::sync_with_stdio(false)
    for (int i=1; i <= 5; ++i) {
        std::cout << i << '\n';
    }
    return 0;
}
```

You may get a massive performance boost from this. Read more about this [here](#)

In case you're looking at these slides Aolin, thank you for pointing this out!





**ASIDE: If you're interested in how
computers are able to do multiple things
at the same time take CS149!**

Use ' \n ' !




```
std::cout << "Draaaakkkkeeeeeeeee" << std::endl;
```



```
std::cout << "Draaaakkkkeeeeeeeee" << '\n';
```

What questions do we have?



Output File Streams


- Output file streams have a type: `std::ofstream`
- a way to write data to a file!
 - use the `<<` insertion operator to **send** to the file
 - There are some methods for `std::ofstream` [check them out](#)
 - Here are some you should know:
 - `is_open()`
 - `open()`
 - `close()`
 - `fail()`

Output File Streams

```
int main() {  
    /// associating file on construction  
    std::ofstream ofs("hello.txt");  
    if (ofs.is_open()) {  
        ofs << "Hello CS106L!" << '\n';  
    }  
    ofs.close();  
    ofs << "this will not get written";  
  
    ofs.open("hello.txt");  
    ofs << "this will though! It's open  
again";  
    return 0;  
}
```

Output File Streams

```
int main() {  
    /// associating file on construction  
    std::ofstream ofs("hello.txt");  
    if (ofs.is_open()) {  
        ofs << "Hello CS106L!" << '\n';  
    }  
    ofs.close();  
    ofs << "this will not get written";  
  
    ofs.open("hello.txt");  
    ofs << "this will though! It's open  
again";  
    return 0;  
}
```




Creates an output
file stream to the file
"hello.txt"

Output File Streams

```
int main() {  
    /// associating file on construction  
    std::ofstream ofs("hello.txt");  
    if (ofs.is_open()) {  
        ofs << "Hello CS106L!" << '\n';  
    }  
    ofs.close();  
    ofs << "this will not get written";  
  
    ofs.open("hello.txt");  
    ofs << "this will though! It's open  
again";  
    return 0;  
}
```


Checks if the file is open and if it is, then tries to write to it!



Output File Streams

```
int main() {  
    /// associating file on construction  
    std::ofstream ofs("hello.txt");  
    if (ofs.is_open()) {  
        ofs << "Hello CS106L!" << '\n';  
    }  
    ofs.close();  
    ofs << "this will not get written";  
  
    ofs.open("hello.txt");  
    ofs << "this will though! It's open  
again";  
    return 0;  
}
```

This closes the
output file stream to
"hello.txt"



Output File Streams

```
int main() {  
    /// associating file on construction  
    std::ofstream ofs("hello.txt");  
    if (ofs.is_open()) {  
        ofs << "Hello CS106L!" << '\n';  
    }  
    ofs.close();  
    ofs << "this will not get written";  
  
    ofs.open("hello.txt");  
    ofs << "this will though! It's open  
again";  
    return 0;  
}
```

Will silently fail



Output File Streams

```
int main() {  
    /// associating file on construction  
    std::ofstream ofs("hello.txt");  
    if (ofs.is_open()) {  
        ofs << "Hello CS106L!" << '\n';  
    }  
    ofs.close();  
    ofs << "this will not get written";  
  
    ofs.open("hello.txt");  
    ofs << "this will though! It's open  
again";  
    return 0;  
}
```

Reopens the stream



Output File Streams

```
int main() {  
    /// associating file on construction  
    std::ofstream ofs("hello.txt");  
    if (ofs.is_open()) {  
        ofs << "Hello CS106L!" << '\n';  
    }  
    ofs.close();  
    ofs << "this will not get written";  
  
    ofs.open("hello.txt");  
    ofs << "this will though! It's open  
again";  
    return 0;  
}
```

Successfully writes
to stream



Let's checkout some code!

My cue to see code :)

Output File Streams

```
int main() {  
    /// associating file on construction  
    std::ofstream ofs("hello.txt")  
    if (ofs.is_open()) {  
        ofs << "Hello CS106L!" << '\n';  
    }  
    ofs.close();  
    ofs << "this will not get written";  
  
    ofs.open("hello.txt", std::ios::app);  
    ofs << "this will though! It's open  
again";  
    return 0;  
}
```

Flag specifies you want to
append, not truncate!

Input File Streams

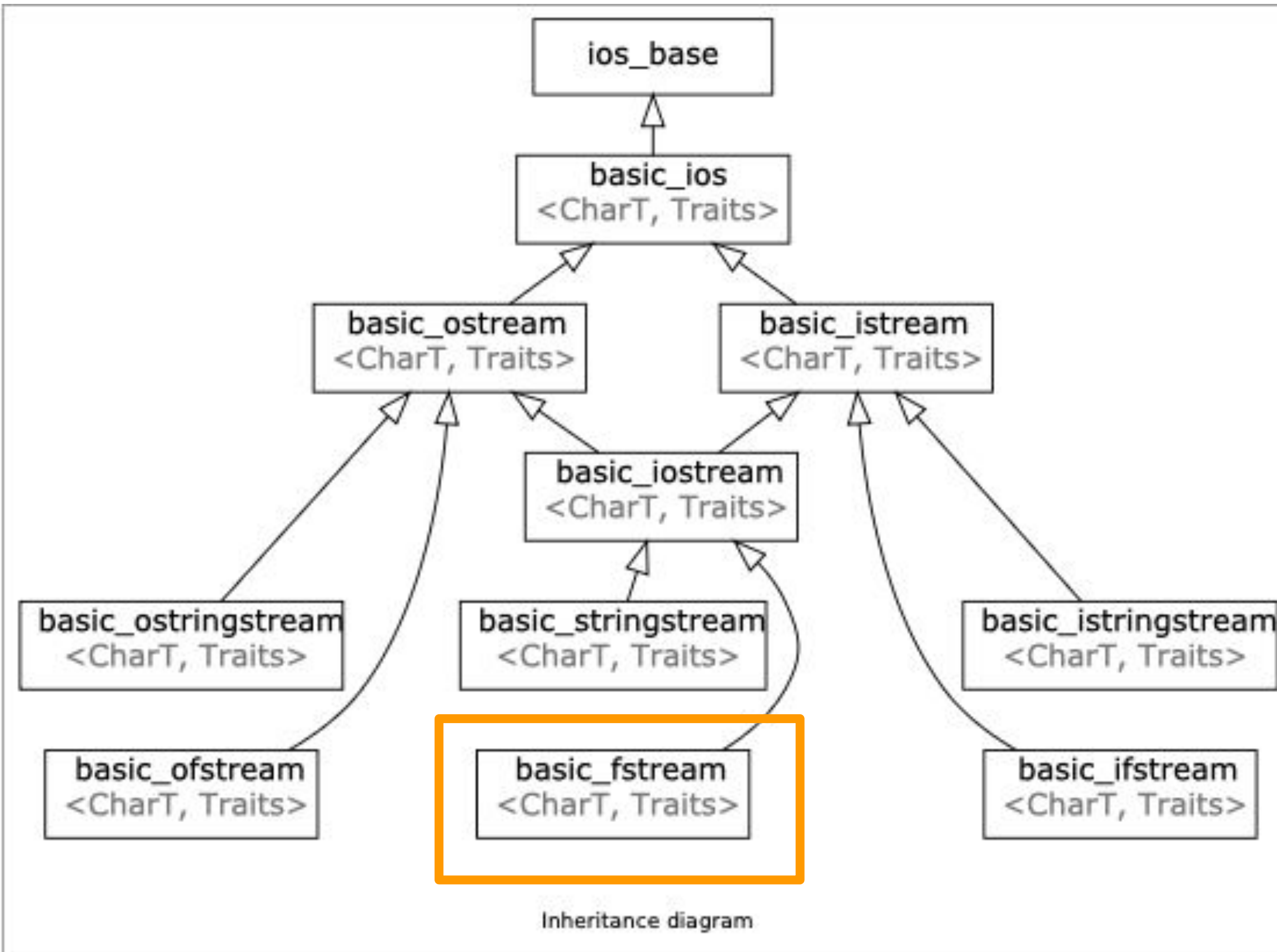
```
int inputFileStreamExample() {  
    std::ifstream ifs("input.txt");  
    if (ifs.is_open()) {  
        std::string line;  
        std::getline(ifs, line);  
        std::cout << "Read from the file: " << line << '\n';  
    }  
    if (ifs.is_open()) {  
        std::string lineTwo;  
        std::getline(ifs, lineTwo);  
        std::cout << "Read from the file: " << lineTwo << '\n';  
    }  
    return 0;  
}
```

Input File Streams


```
int inputFileStreamExample() {  
    std::ifstream ifs("input.txt");  
    if (ifs.is_open()) {  
        std::string line;  
        std::getline(ifs, line);  
        std::cout << "Read from the file: " << line << '\n';  
    }  
    if (ifs.is_open()) {  
        std::string lineTwo;  
        std::getline(ifs, lineTwo);  
        std::cout << "Read from the file: " << lineTwo << '\n';  
    }  
    return 0;  
}
```

Input and output streams on the same source/destination type are complimentary!

IO File Streams



What questions do we have?



Plan

1. Quick recap
2. What are streams??!!
3. `stringstreams!`
4. `cout` and `cin`
5. Output streams
- 6. Input streams**

Input Streams

- Input streams have the type `std::istream`
- a way to read data from an destination/external source
 - use the `>>` extractor operator to **read** from the input stream
 - Remember the `std::cin` is the console input stream

`std::cin`

`cin`



- `std::cin` is buffered
- Think of it as a place where a user can store some data and then read from it
- `std::cin` buffer stops at a whitespace

`std::cin`

`cin`



- `std::cin` is buffered
- Think of it as a place where a user can store some data and then read from it
- `std::cin` buffer stops at a whitespace
- Whitespace in C++ includes:
 - " " – a literal space
 - `\n` character
 - `\t` character

std::cin

cin



```
int main()
{
    double pi;
    std::cin; /// what does this do?
    std::cin >> pi;
    std::cout << "pi is: " << pi << '\n';
    return 0;
}
```

cin buffer is empty so
prompts for input!



std::cin

cin



3	.	1	4	'\n'													
---	---	---	---	------	--	--	--	--	--	--	--	--	--	--	--	--	--

```
int main()
{
    double pi;
    std::cin; /// what does this do?
    std::cin >> pi;
    std::cout << "pi is: " << pi << '\n';
    return 0;
}
```

3.14

std::cin

cin



```
int main()
{
    double pi;
    std::cin; /// what does this do?
    std::cin >> pi;
    std::cout << "pi is: " << pi << '\n';
    return 0;
}
```

cin not empty so it reads up to white space and saves it to **double pi**

3.14

std::cin

cin



```
int main()
{
    double pi;
    std::cin; /// what does this do?
    std::cin >> pi;
    std::cout << "pi is: " << pi << '\n';
    return 0;
}
```

cout

"3.14"

"pi is: 3.14"

Alternatively

cin



```
int main()
{
    double pi;
    std::cin >> pi; /// input directly!
    std::cout << "pi is: " << pi << '\n';
    return 0;
}
```

"3.14"

"pi is: 3.14"

When `std::cin` fails!

`cin`



```
int main()
{
    double pi;
    double tao;
    std::string name;
    std::cin >> pi;
    std::cin >> name;
    std::cin >> tao;
    std::cout << "my name is: " << name <<
    " tao is: " << tao << " pi is: " << pi << '\n';
    return 0;
}
```

pi

name

tao

When `std::cin` fails!

`cin`



```
int main()
{
    double pi;
    double tao;
    std::string name;
    std::cin >> pi;
    std::cin >> name;
    std::cin >> tao;
    std::cout << "my name is: " << name <<
    " tao is: " << tao << " pi is: " << pi << '\n';
    return 0;
}
```

`cin` prompts user to
enter a value saved in `pi`

3.14

pi

name

tao

When `std::cin` fails!

`cin` 3 . 1 4 **\n** F a b i o I b a n e z **\n**

```
int main()
{
    double pi;
    double tao;
    std::string name;
    std::cin >> pi;
    std::cin >> name;
    std::cin >> tao;
    std::cout << "my name is: " << name <<
    " tao is: " << tao << " pi is: " << pi << '\n';
    return 0;
}
```

`cin` prompts user to enter a value saved in **name**

3.14

pi

Fabio

name

tao

When `std::cin` fails!

`cin` 3 . 1 4 **\n** F a b i o I b a n e z **\n**

Notice that `cin` **only** reads until the next whitespace

`cin` prompts user to enter a value saved in

```
int main()
{
    double pi;
    double tao;
    std::string name;
    std::cin >> pi;
    std::cin >> name;
    std::cin >> tao;
    std::cout << "my name is: " << name <<
    " tao is: " << tao << " pi is: " << pi << '\n';
    return 0;
}
```

3.14

pi

Fabio

name

tao

When `std::cin` fails!

`cin` 3 . 1 4 **\n** F a b i o I b a n e z **\n**

```
int main()
```

```
{
```

```
    double pi;
```

```
    double tao;
```

```
    std::string name;
```

```
    std::cin >> pi;
```

```
    std::cin >> name;
```

```
    std::cin >> tao;
```

```
    std::cout << "my name is: " << name << " pi is: " << pi << '\n';
```

```
    return 0;
```

```
}
```

`cin` buffer is not empty, so it reads until the next whitespace

3.14

pi

Fabio


name

?

tao

When `std::cin` fails!

`cin`



```
void cinFailure() // replit name
```

```
{
```

```
    double pi;
```

```
    double tao;
```

```
    std::string name;
```

```
    std::cin >> pi;
```

```
    std::cin >> name;
```

```
    std::cin >> tao;
```

```
    std::cout << "my name is: "
```

```
    " tao is: " << tao << " pi is: " << pi << '\n';
```

```
}
```

`cin` buffer is not empty, so it reads until the next whitespace

3.14

pi


Fabio

name

0

tao

What questions do we have?



How do we fix this?

Anyone want to take a guess?

Fix?

cin

3	.	1	4	\n	F	a	b	i	o			I	b	a	n	e	z	\n				
---	---	---	---	----	---	---	---	---	---	--	--	---	---	---	---	---	---	----	--	--	--	--

```
void cinGetlineBug() {  
    double pi;  
    double tao;  
    std::string name;  
    std::cin >> pi;  
    std::getline(std::cin, name);  
    std::cin >> tao;  
    std::cout << "my name is : " << name << " tao is : "  
    << tao  
                << " pi is : " << pi << '\n';  
}
```

3.14

pi

Fabio

name

0

tao

Fix?

cin

3

.

1

4

\n

F

a

b

i

o

I

b

a

n

e

z

\n

```
void cinGetlineBug() {  
    double pi;  
    double tao;  
    std::string name;  
    std::cin >> pi;  
    std::getline(std::cin, name);  
    std::cin >> tao;  
    std::cout << "my name is : " << name << " tao is : "  
    << tao  
        << " pi is : " << pi << '\n';  
}
```

3.14

pi

Fabio

name

0

tao

Fix?

cin

3

.

1

4

\n

F

a

b

i

o

I

b

a

n

e

z

\n

```
void cinGetlineBug() {  
    double pi;  
    double tao;  
    std::string name;  
    std::cin >> pi;  
    std::getline(std::cin, name);  
    std::cin >> tao;  
    std::cout << "my name is : " << name << " tao is : "  
    << tao  
    << " pi is : " << pi << '\n';  
}
```

Any guesses
for what
happens here?

3.14

pi

Fabio

name

0

tao

Fix?


cin 3 . 1 4 **\n** F a b i o I b a n e z **\n**

```
void cinGetlineBug() {  
    double pi;  
    double tao;  
    std::string name;  
    std::cin >> pi;  
    std::getline(std::cin, name);  
    std::cin >> tao;  
    std::cout << "my name is : " << name << " tao is : "  
    << tao  
        << " pi is : " << pi << '\n';  
}
```

getline
consumes the
newline
character

3.14 pi

"" name

 tao

Fix?

cin 3 . 1 4 **\n** F a b i o l b a n e z **\n**

```
void cinGetlineBug() {  
    double pi;  
    double tao;  
    std::string name;  
    std::cin >> pi;  
    std::getline(std::cin, name);  
    std::cin >> tao;  
    std::cout << "my name is : " << name  
    << tao  
    << " pi is : " << pi << '\n';  
}
```

tao is going to be
garbage because
the buffer is not
empty

3.14

pi

""

name



tao

Fix?

cin 3 . 1 4 **\n** F a b i o I b a n e z **\n**

```
void cinGetlineBug() {  
    double pi;  
    double tao;  
    std::string name;  
    std::cin >> pi;  
    std::getline(std::cin, name);  
    std::cin >> tao;  
    std::cout << "my name is : " << name  
    << tao  
    << " pi is : " << pi << '\n';  
}
```

It's going to try to read the green stuff (name). But tao is a **double**!

3.14

pi

""

name



tao

How do we fix this?

Anyone want to take another guess?

Fix?

cin

3 . 1 4 \n F a b i o I b a n e z \n

```
void cinGetline() {  
    double pi;  
    double tao;  
    std::string name;  
    std::cin >> pi;  
    std::getline(std::cin, name);  
    std::getline(std::cin, name);  
    std::cin >> tao;  
    std::cout << "my name is : " << name << " tao is : "  
    << tao << " pi is : " << pi << '\n';  
}
```

pi

name

tao

Fix?

cin

3

.

1

4

\n

F

a

b

i

o

I

b

a

n

e

z

\n

```
void cinGetline() {
```

```
    double pi;
```

```
    double tao;
```

```
    std::string name;
```

```
    std::cin >> pi;
```

```
    std::getline(std::cin, name);
```

```
    std::getline(std::cin, name);
```

```
    std::cin >> tao;
```

```
    std::cout << "my name is : " << name << " tao is :
```

```
    " << tao << " pi is : " << pi << '\n';
```

```
}
```

3.14

pi

name

tao

Fix

cin

3

.

1

4

\n

F

a

b

i

o

I

b

a

n

e

z

\n

```
void cinGetline() {
```

```
    double pi;
```

```
    double tao;
```

```
    std::string name;
```

```
    std::cin >> pi;
```

```
    std::getline(std::cin, name);
```

```
    std::getline(std::cin, name);
```

```
    std::cin >> tao;
```

```
    std::cout << "my name is : " << name << " tao is :
```

```
    " << tao << " pi is : " << pi << '\n';
```

```
}
```

3.14

pi

""

name

tao

Fix

cin 3.14\nFabioIbanez\n

```
void cinGetline() {  
    double pi;  
    double tao;  
    std::string name;  
    std::cin >> pi;  
    std::getline(std::cin, name);  
    std::getline(std::cin, name);  
    std::cin >> tao;  
    std::cout << "my name is : " << name << " tao is :  
" << tao << " pi is : " << pi << '\n';  
}
```

3.14

pi

Fabio
Ibanez

name

tao

Fix

cin 3.14\nFabioIbanez\n

```
void cinGetline() {  
    double pi;  
    double tao;  
    std::string name;  
    std::cin >> pi;  
    std::getline(std::cin, name);  
    std::getline(std::cin, name);  
    std::cin >> tao;  
    std::cout << "my name is : " << name << " tao is :  
" << tao << " pi is : " << pi << '\n';  
}
```

The stream is empty! So it is going to prompt a user for input

3.14 pi

Fabio
Ibanez name

tao

Fix

cin 3 . 1 4 **\n** F a b i o I b a n e z **\n** 6 . 2 8 **\n**

```
void cinGetline() {  
    double pi;  
    double tao;  
    std::string name;  
    std::cin >> pi;  
    std::getline(std::cin, name);  
    std::getline(std::cin, name);  
    std::cin >> tao;  
    std::cout << "my name is : " << name << " tao is :  
" << tao << " pi is : " << pi << '\n';  
}
```

3.14

pi

Fabio
Ibanez

name

6.28

tao

That being said

You shouldn't use **getline()** and **std::cin()** together because of the difference in how they parse data.

std::cin() - leaves the newline in the buffer

getline() - gets rid of the newline

Whew that was a lot!

To conclude (Main takeaways):

1. Streams are a general interface to read and write data in programs
2. Input and output streams on the same source/destination type compliment each other!
3. Don't use **getline()** and **std::cin()** together, unless you *really really* have to!



Acknowledgements

Credit to **Avery Wang's** [streams lecture](#) which I took a lot of inspiration from, particularly for formatting and flow.