

Total winners

539

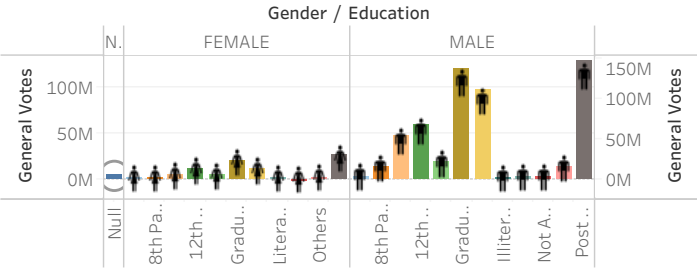
Total criminal cases

2,018

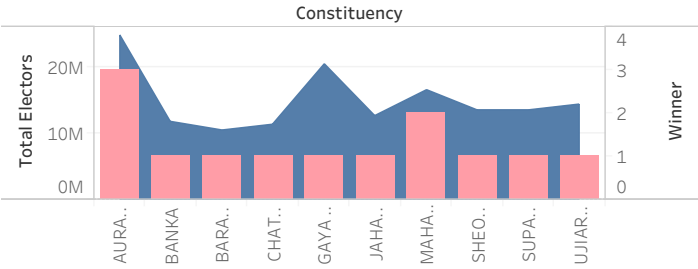
Total number of votes

594,240,703

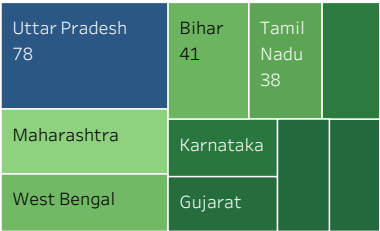
Education and Gender Wise General Votes



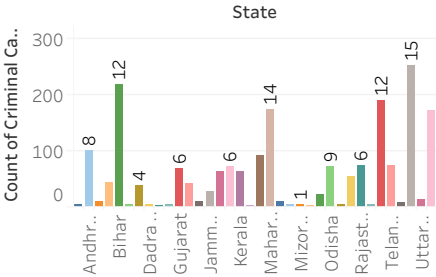
Constituency Wise Winners and Total Electors



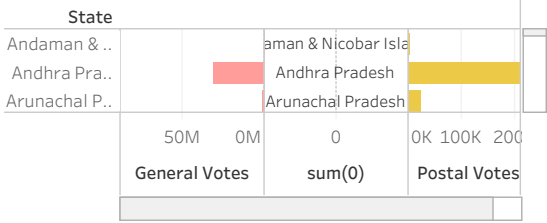
State Wise Winner



State Wise Criminal Case



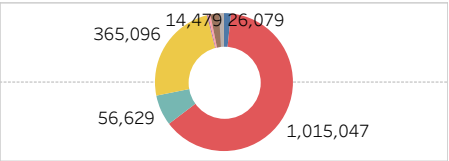
State Wise General votes and postal votes



Party Wise Winner



Party wise Postal Votes



winners by Education and Category

	Education												
Category	N.	5..	8..	1..	1..	D..	G.	G..	II..	L..	N.	O.	P..
Null	0												
GENERAL		2	8	35	49	17	##	73	1	1	0	14	96
SC		1	3	8	10	6	18	12	0	1	0	1	25
ST		1	1	2	10	0	11	14	0	0		2	14