

blinkit

India's Last Minute App

Filter Panel

Outlet Location Type

All

Outlet Size

All

Item Type

All



Total Sales

1.2M



Avg Sales

140.99



No. of items

9K



Avg Rating

3.92



Total Sales

Avg Sales

No. of items

Avg Rating

Fat Content

Low Fat Regular

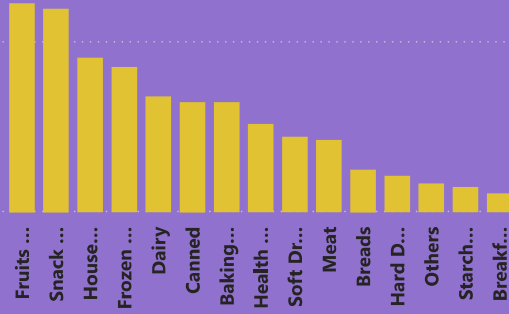


Fat By outlet

Low Fat Regular

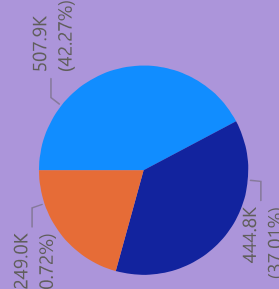


Item Type



Outlet Size

Medium Small High



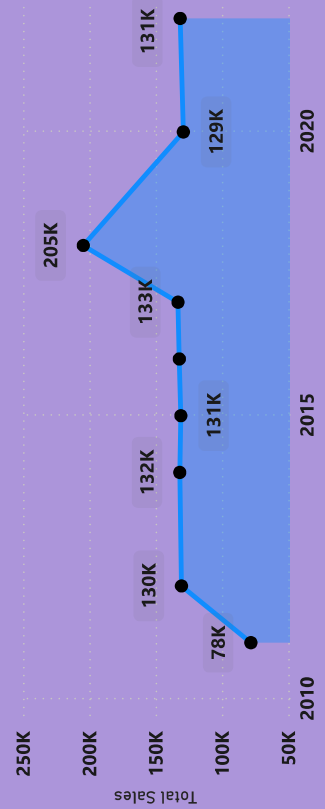
Outlet Location

100%

Tier 3  
Tier 2  
Tier 1



Outlet Establishment Year



Outlet Type

Outlet Type	Total Sales	No. of items	Avg Sales	Avg Rating	Items
Supermarket Type1	787.5K	5577	141.21	3.92	0.06
Grocery Store	151.9K	1083	140.29	3.93	0.10
Supermarket Type3	130.7K	935	139.80	3.91	0.06
Supermarket Type2	131.5K	928	141.68	3.93	0.06