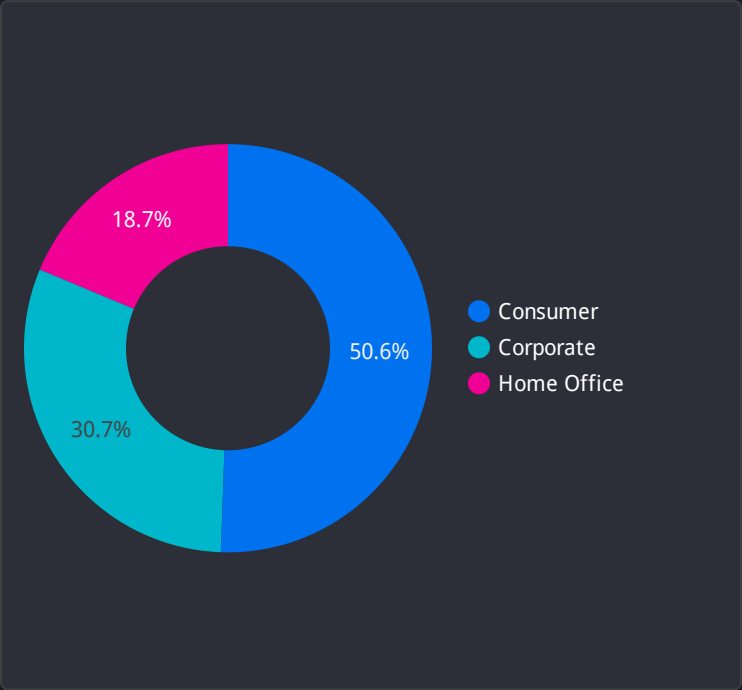





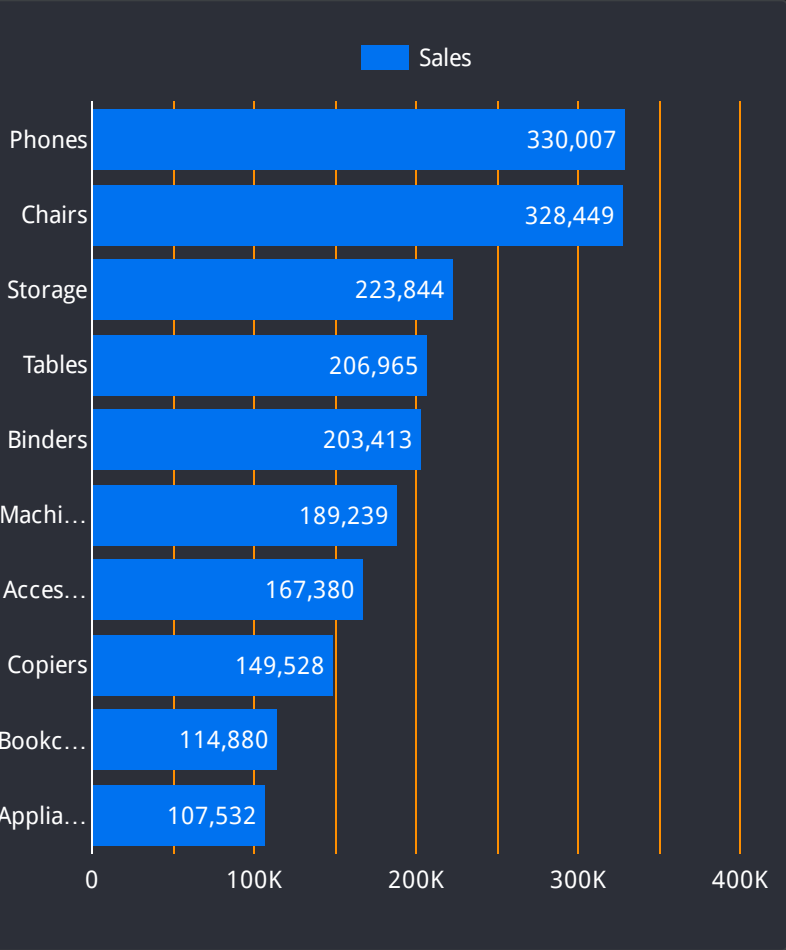
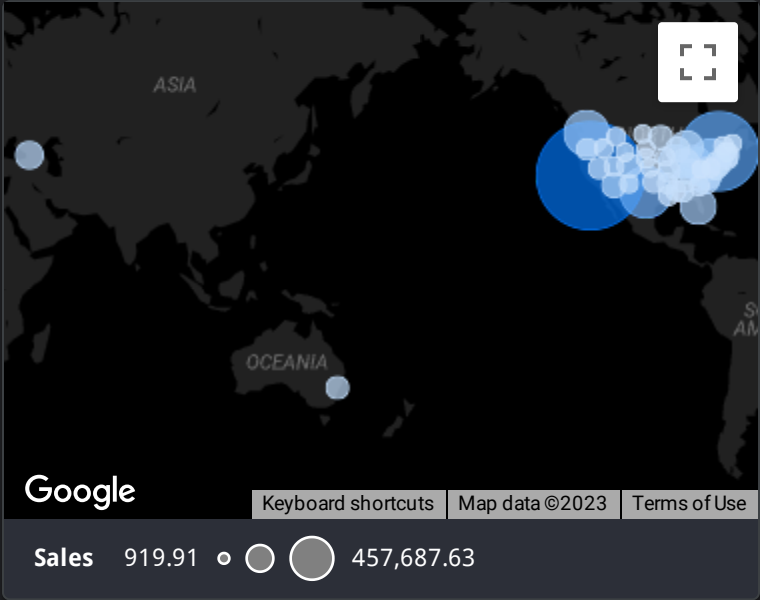
Sales  
2.3M

Quantity  
38K

Profit  
286.4K



Region



	Sub-Category	Quantity	Sales	Profit
1.	Phones	3,289	330,007	44,514
2.	Chairs	2,356	328,449	26,590
3.	Storage	3,158	223,844	21,279
4.	Tables	1,241	206,965	-17,725
5.	Binders	5,974	203,413	30,222
6.	Machines	440	189,239	3,385
7.	Accessories	2,976	167,380	41,936
8.	Copiers	234	149,528	55,618
9.	Bookcases	868	114,880	-3,473
10.	Appliances	1,720	107,532	18,128
	Grand total	37,873	2,297,200	286,394