

# American International University-Bangladesh (AIUB)

Department of Computer Science

Faculty of Science & Technology (FST)

FALL 22-23

Section: F Software Quality Assurance and Testing

Group 10

**Freelancer.com**

A Report submitted

By

SN	Student Name	Student ID
1	Siam , Md. Mehedy Hasan	19-41075-2
2	Asha ,Nahida Akther	19-41190-2
3	Zebin,Munira	19-41014-2
4	Khanom,Afrida	19-41444-3

Under the supervision of

Israt Jahan Mouri

Assistant Professor, Dept. of CS

# Software Test Plan

for

<Freelancer.Com>

Version 3.0 approved

Prepared by < SQT Group>

<AIUB>

<27Dec,2022>

## **Checked By Industry Personnel**

Name: X

Designation: X

Company: X

Sign: X

Date: X

## Table of Contents

Revision History .....	
1. TEST PLAN IDENTIFIER: RS-MTP01.3 .....	
2. REFERENCES .....	
3. INTRODUCTION .....	
Background to the Problem.....	
Solution to the Problem.....	
4. REQUIREMENT SPECIFICATION .....	
System Features .....	
5. FEATURES NOT TO BE TESTED.....	
6. TESTING APPROACH.....	
6.1 Testing Levels.....	
6.2 Test Tools.....	
6.3 Meetings.....	
7. TEST CASES/TEST ITEMS.....	
8. ITEM PASS/FAIL CRITERIA.....	
9. TEST DELIVERABLES .....	
10. TESTING SCHEDULE.....	
11. APPROVALS .....	

## Revision History

Revision	Date	Updated by	Update Comments
0.1	23/12/2022	Siam, Md. Mehedy Hasan	First Draft
0.2	24/12/2022	Asha ,Nahida Akther	Second Draft
0.3	25/12/2022	Zebin,Munira	Third Draft
0.4	26/12/2022	Khanom,Afrida	Fourth Draft

## **1. TEST PLAN IDENTIFIER:RS-MTP01.3**

## **2.REFERENCES**

1. Software Quality And Testing Course PowerPoint Slides
2. <https://www.softwaretestinghelp.com/what-are-the-quality-attributes>

## **3.INTRODUCTION**

### **Background to the Problem**

Freelancing is an interesting and expanding job choice that is becoming increasingly popular in Bangladesh. In exchange for remuneration, you contribute your abilities, skills, and time. It is a work environment in which you are your own boss; you work as much or as little as you like and from wherever you are most comfortable. But it's not all coffee and cakes, especially for freelancers in developing countries like Bangladesh. Freelancers in Bangladesh face some challenges, the most notable of which is that most of our country's credit/debit cards are not internationally recognized and accepted when entering into freelancing sites, preventing Bangladeshi freelancers from creating accounts in PayPal, Payoneer, and other payment systems used by freelance marketplaces. Only because of this, many promising skilled freelancers are unable to register for the freelancing job market in this competitive industry. Second, no comprehensive training program for new freelancers is provided through government effort in our nation; some individual initiatives are observed in the market, but they are not available across the country, just in Dhaka. Third, in order to join the freelancing market, freelancers must have solid verbal and written communication skills in English. Some young people have good academic backgrounds but lack strong showing support in English. So, we proposed a solution to help the freelancer and how to improve freelancer.com service. In the project we showed various resources all can benefit from this project.

### **Solution to the Problem**

It is a web-based application to help freelancer. At the time of ordering a service, employers must provide funds equivalent to the total service price. The payment is protected by the Freelancer Milestone Payment System. Only release the payment once you are 100% happy with the work that has been delivered. At the time of posting a contest, employers must provide funds equivalent to the total contest prize. We have a Money Back Guarantee for this prize money. The Money Back Guarantee entitles you to get your money back for up to 30 days from contest closing if you are not happy with the submitted entries. Simultaneously, many various types of web apps were developed under such situations, but the applications were either connected to certain businesses or could only give information in a restricted geographic area.

## 4. REQUEIREMNT SPECIFICATION

### System Features

Our system is used by mainly three numbers of users. Each user performs a different type of role. For each user, there is a distinct set of requirements.

(I) Dashboard (II) Customer/User **Features for all users:**

#### 1. Login Functional Requirements

1.1 The software shall allow users to login with their given username and password

1.2 Only with the correct username and password can the user login to the system.

Priority Level: High.

Precondition: user has valid user id and password.

#### 2. Registration Functional Requirements

2.1 Every user needs to register then can login to their system.

2.2 By clicking on the register icon and providing some necessary information the users can create an account.

2.3 They have to provide a password, phone and email to verify any code will be sent to email.

2.4 Password and Confirm password must match.

2.5 By providing all information one can confirm their registration.

Priority Level: High.

Precondition: Must provide all information.

#### 3. Password Change Requirements

3.1 Every user needs to login to their system.

3.2 By clicking on the password change and providing some information the users can create an account.

3.3 They have to provide recent password, new password and confirm password.

3.4 new password and confirm password must be match.

Priority Level: High.

Precondition: Must provide recent password, new password and confirm password.

#### 4. Reset Password Requirements

4.1 The software shall allow users to reset password.

4.2 Given the only with correct mail address.

4.3 In mail address system should sent a reset password link.

Priority Level: High.

Precondition: Must provide correct address.

#### 5. Profile update Requirements

5.1 Every user needs to login to their system.

5.2 By clicking on the profile update and providing some information.

5.3 They have to provide Last Name, Fast Name, Location, Phone number, Address.

Priority Level: Low.

Precondition: Must provide information.

#### 6. Adding in the list requirements

6.1 User can add any option in the Lists

6.2. For adding any option user must click in the “New List”

6.3 They have to provide a Name and description. If anyone provides the same name from the list, there will error

6.4 Click the save button

Priority level: High

Precondition: Must provide the Name

### 7.Deleting from the list requirements

7.1 Select the option from list

7.2 Click on the delete option

7.3 Confirm deleting

Priority level: High

Precondition: No conditions

### 8.Mail Requirements

8.1 Click on the Email &Notifications

8.2 User must give a new email

8.3 Same email address will show errors.

Priority level: High

Precondition: Provide a new email

### 9.Browsing for freelancer

9.1 From the freelancer’s option, user can find workers

9.2 User will fill up the Filters option by following their requirement

Priority level: High

Precondition: No conditions

## 5.FEATURES NOT TO BE TESTED

There will be no testing in the database area. Because these applications are entirely under the customer's control and fall beyond the scope of this project. Customers will be given with the database format information they need to extract data. The application developer is responsible for testing their apps.

## 6.TESTING APPROACH

### 6.1 Testing Levels

**SYSTEM/INTEGRATION:** We do system integration testing to guarantee that software module dependencies are working properly and that data integrity is maintained between different modules of the overall system.

**ACCEPTANCE TESTING:** Finally, we perform acceptance testing to verify whether or not the software system meets the specifications. The primary goal of this test is to assess the system's compliance with business requirements and to confirm that it meets the criteria for delivery to end users.

### 6.2 Test Tools

**Chrome Driver:** The Chrome Driver's primary function is to start Google Chrome. We installed it in order to perform our test in Chrome.

**Selenium IDE:** This technology is used to automate web-based application testing in order to ensure that it works as planned. Selenium is required for the testing strategy.

### 6.3 Meetings

One of the most important aspects of a successful testing team is assigning the correct assignment to the right individual. So, in order to be a successful team, it is critical to hold frequent team meetings. Our group consists of four people. Several meetings are held during this testing phase to discuss our testing procedure. Some of our members encounter many issues when developing test cases and conversing with others, and we all work together to resolve the issue as soon as feasible. We work together in Microsoft teams .

## 7.TEST CASES/TEST ITEMS

Project Name: freelancer.com		Test Designed by:  Md. Mehedy Hasan Siam		
Test Case ID: FR_1		Test Designed date:23/12/2022		
Test Priority (Low, Medium, High) : High		Test Executed by:  Md. Mehedy Hasan Siam		
Module Name: Login Session		TestExecution date: 23/12/2022		
Test Title: verify login with valid username and password				
Description: Test website login page				
Precondition (If any): User must have valid username and password				
Test Steps	Test Data	Expected Results	Actual Results	Status (Pass/Fail)
1. Go to the website 2. Enter username 3. Enter password 4. Click submit	Username: mehedisiam11@gmail.com  Password:  #siam1234	User should login into the application	As expected,	Pass
Post Condition: User is validated with database and successfully login to account. The account session details are logged in the database.				




Fig: After Login Interface



Test Case ID: FR_2		Test Designed date:23/12/2022		
Test Priority (Low, Medium, High) : Low		Test Executed by:  Md. Mehedy Hasan Siam		
Module Name: Login validation		TestExecution date: 23/12/2022		
Test Title: verify login with un valid username and password				
Description: Test website login page				
Precondition (If any): Using un valid username and password				
Test Steps	Test Data	Expected Results	Actual Results	Status (Pass/Fail)
1. Go to the website 2. Enter username 3. Enter password 4. Click submit	Username: sdfghjidd  Password: 111123ef	After clicking the submit button error message will be shown for all field that it needs values	As expected,	Pass
Post Condition: The Input user and password should not be store in the database.				

freelancer

Welcome Back

Log in with Facebook

OR

sdfghjidddd

.....

☐ Remember me [Forgot Password?](#)

Incorrect email, username or password.

Log In

Don't have an account? [Sign Up](#)

Fig: Login Page Validation Interface

Test Case ID: FR_3		Test Designed date:23/12/2022		
Test Priority (Low, Medium, High) : High		Test Executed by:  Md. Mehedy Hasan Siam		
Module Name: Registration Session		TestExecution date: 23/12/2022		
Test Title: verify registration with un valid username and password				
Description: Test website registration page				
Precondition (If any): Using valid username/email and password				
Test Steps	Test Data	Expected Results	Actual Results	Status (Pass/Fail)
1. Go to the website 2. Enter username /email 3. Enter password 4. Click submit	Username/email: mehedisiam11@gmail.com  Password: #siam1234	User should registration into the application	As expected,	Pass
Post Condition: The Input user and password should be store in the database.				

Fig: Sign Up interface

Test Case ID: FR_4		Test Designed date:23/12/2022		
Test Priority (Low, Medium, High) : Medium		Test Executed by:  Md. Mehedy Hasan Siam		
Module Name: Registration Validation		TestExecution date: 23/12/2022		
Test Title: verify registration with un valid username and password				
Description: Test website registration page				
Precondition (If any): Using valid username/email and password				
Test Steps	Test Data	Expected Results	Actual Results	Status (Pass/Fail)
1. Go to the website 2. Select the type 3. Click submit 4. Enter into the registration page 5. Click submit	Give null value to all input fields.	After clicking the submit button error message will be shown for all field that it needs values	As expected,	Pass
Post Condition: The Input user and password should not be store in the database.				

The screenshot shows the Freelancer 'Sign Up' page. At the top is the Freelancer logo. Below it is the 'Sign Up' heading. There is a blue button labeled 'Continue with Facebook'. Below this is an 'OR' separator. There are two input fields: 'Email' and 'Password'. The 'Email' field has a red border and a red error message below it: '▲ Please enter an email address.' The 'Password' field also has a red border and a red error message below it: '▲ Please enter a password.' Below the password field is a checkbox with the text 'I agree to the Freelancer User Agreement and Privacy Policy.' At the bottom is a blue button labeled 'Join Freelancer'. At the very bottom, there is a link that says 'Already have an account? Log in'.

Fig: Sig Up page Validation

Test Case ID: FR_5		Test Designed date:23/12/2022		
Test Priority (Low, Medium, High) : Medium		Test Executed by:  Md. Mehedy Hasan Siam		
Module Name: Change Password		TestExecution date: 23/12/2022		
Test Title: verify change password password				
Description: Test website change password page				
Precondition (If any): User must be logged into the account.				
Test Steps	Test Data	Expected Results	Actual Results	Status (Pass/Fail)
1. Go to the website. 2.loggin 3.Enter change pass page 4.Enter Current Pass,new pass,confirm pass 5. Click submit	Current Pass: #Siam1234  New Pass: #siam1234  Confirm Pass: #siam1234	User should change the password and login into the application	As expected,	Pass
Post Condition: The previous password is change and new password should be store in the database.				

[Browse](#)
[Manage](#)
[Groups](#)

[Post a Project](#)

@MehediSiam11  
\$0.00 USD

Profile
Email & Notifications
Membership
**Password**
Payment & Financials
Account Security
Trust & Verification
Account

### Password

#### Change Password

Current Password

New Password

Confirm Password

Save Settings

Fig: Password Change Interface

Test Case ID: FR_6		Test Designed date:23/12/2022		
Test Priority (Low, Medium, High) : Medium		Test Executed by:  Md. Mehedy Hasan Siam		
Module Name: Change Password validation		TestExecution date: 23/12/2022		
Test Title: Test website change password page validation				
Description: Test website change password page				
Precondition (If any): User must be logged into the account.				
Test Steps	Test Data	Expected Results	Actual Results	Status (Pass/Fail)
1. Go to the website. 2.loggin 3.Enter change pass page 4.Enter Current Pass,new pass,confirm pass 5. Click submit	Give null value to all input fields.	After clicking the submit button error message will be shown for all field that it needs values	As expected,	Pass
Post Condition: The password is not change and new password should not be store in the database.				

Verify your phone number  
This is an essential security check to help protect your identity. [Verify via SMS](#)

**freelancer** Browse Manage Groups [Post a Project](#) @MehediSiam11 \$0.00 USD

Profile  
Email & Notifications  
Membership  
**Password**  
Payment & Financials  
Account Security  
Trust & Verification  
Account

### Password

#### Change Password

Current Password

▲ This field is required

New Password

▲ Please enter a password.

Confirm Password

▲ This field is required

[Save Settings](#)

Fig: Password Change page Validation

Test Case ID: FR_7		Test Designed date:23/12/2022		
Test Priority (Low, Medium, High) : Medium		Test Executed by:  Md. Mehedy Hasan Siam		
Module Name: Client Profile session		TestExecution date: 23/12/2022		
Test Title: client profile page				
Description: Test website client profile page				
Precondition (If any): User must be logged into the account.				
Test Steps	Test Data	Expected Results	Actual Results	Status (Pass/Fail)
1. Go to the website. 2.loggin 3.Click client profile page 4.Enter headingline,Summary,hourly 5. Click submit	Headline:JSDeveloper.  Summary: I done some project  Hourly: 3\$	User should update his/her client page information	As expected,	Pass
Post Condition: The user client information should be store in the database.				

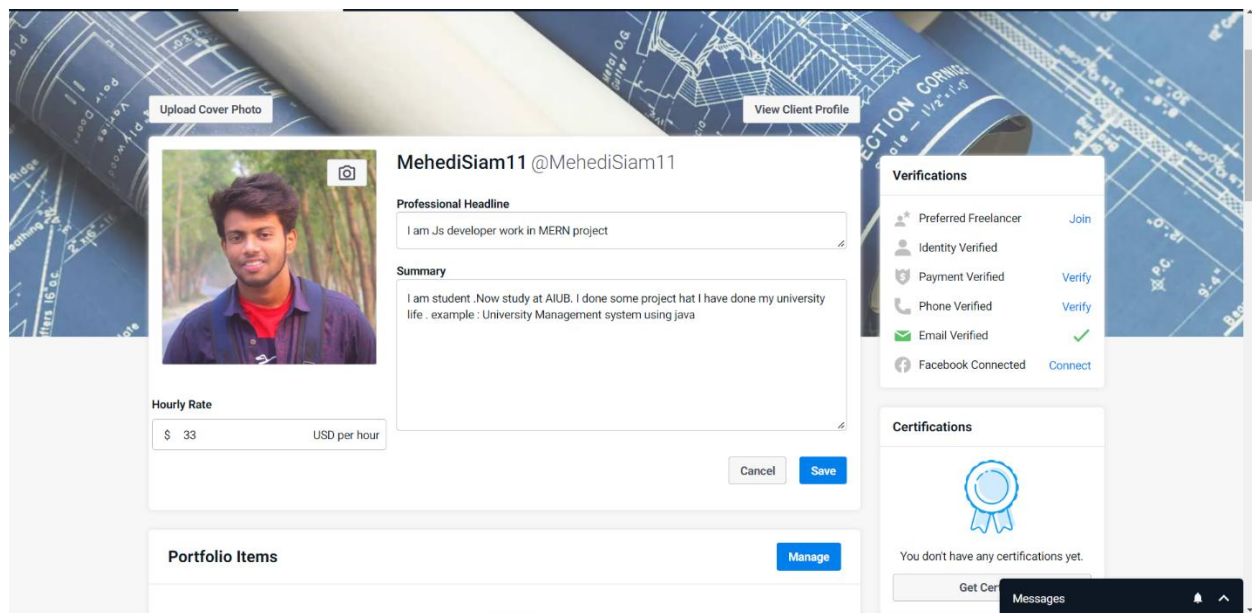


Fig: Client profile interface

Test Case ID: FR_8		Test Designed date:23/12/2022		
Test Priority (Low, Medium, High) : Medium		Test Executed by:  Md. Mehedy Hasan Siam		
Module Name: Client Profile validation		TestExecution date: 23/12/2022		
Test Title: client profile page				
Description: Test website client profile page validation				
Precondition (If any): User must be logged into the account.				
Test Steps	Test Data	Expected Results	Actual Results	Status (Pass/Fail)
1. Go to the website. 2.loggin 3.Click client profile page 4.Enter headingline,Summary,hourly 5. Click submit	Give null value to all input fields.	After clicking the submit button error message will be shown for all field that it needs values	As expected,	Pass
Post Condition: The user client information should not be store in the database.				

The screenshot displays the client profile page for 'MehediSiam11' on the Freelancer.com website. The profile card is the central focus, showing a placeholder for a cover photo and a profile picture. Below the profile picture, there are three input fields: 'Professional Headline', 'Summary', and 'Hourly Rate'. Each of these fields has a red error message below it, indicating that the user has not provided the required information. The 'Hourly Rate' field is currently set to '\$' and 'USD per hour'. To the right of the profile card, there is a 'Verifications' section with links for 'Preferred Freelancer', 'Identity Verified', 'Payment Verified', 'Phone Verified', 'Email Verified', and 'Facebook Connected'. Below this is a 'Certifications' section with a 'Get Certified' button. At the bottom, there is a 'Portfolio Items' section with a 'Manage' button. The page is viewed from a desktop browser, and the URL is 'freelancer.com/u/MehediSiam11'.

Fig: Client profile validation

Test Case ID: FR_9		Test Designed date:23/12/2022		
Test Priority (Low, Medium, High) : High		Test Executed by:  Md. Mehedy Hasan Siam		
Module Name: Forget password session		TestExecution date: 23/12/2022		
Test Title: Forget password page				
Description: Test website forget password page				
Precondition (If any): User must be give your valid email address.				
Test Steps	Test Data	Expected Results	Actual Results	Status (Pass/Fail)
1. Go to the website. 2. Enter email 5. Click submit	Email: mehedisiam11@gmail.  com	User should find a reset in link his/her own vaild mail	As expected,	Pass
Post Condition: User give valid email if the email is vaild system sent a reset password link in vail mail				

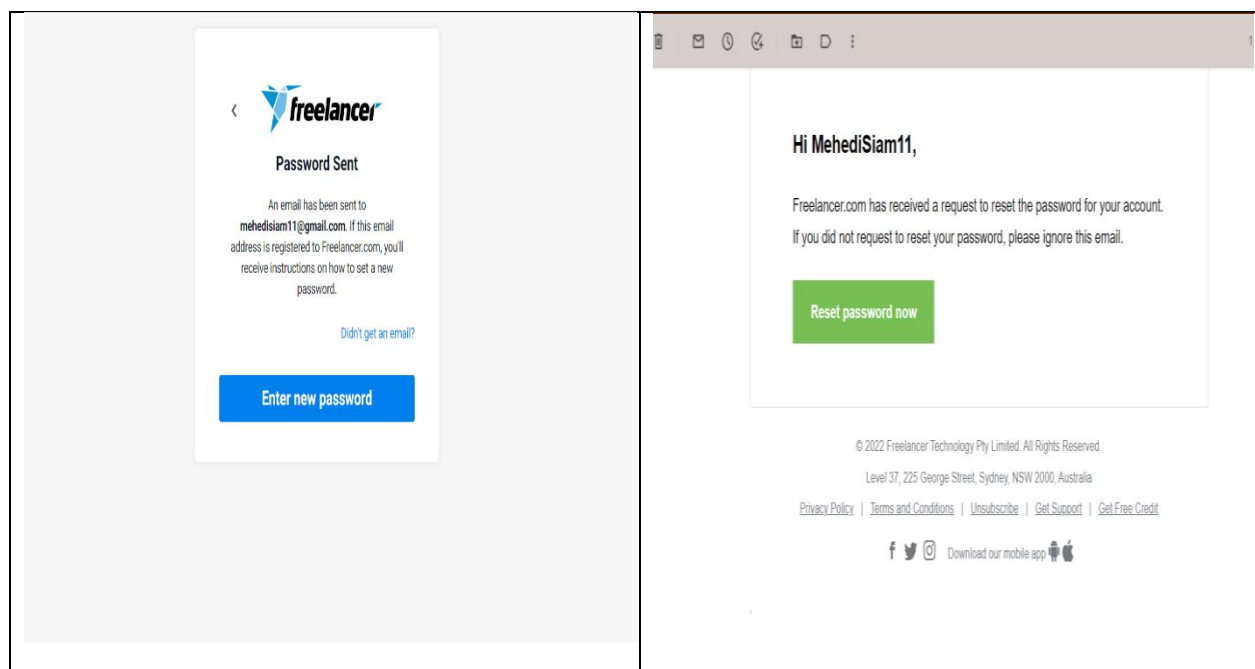


Fig: Forget Password successful Interface



Test Case ID: FR_10		Test Designed date:23/12/2022		
Test Priority (Low, Medium, High) : High		Test Executed by:  Md. Mehedy Hasan Siam		
Module Name: Forget password validation		TestExecution date: 23/12/2022		
Test Title: Forget password page				
Description: Test website forget password page validation				
Precondition (If any): User must be give an email address.				
Test Steps	Test Data	Expected Results	Actual Results	Status (Pass/Fail)
1. Go to the website. 2. Enter email 5. Click submit	Give null value to all input fields.	After clicking the submit button error message will be shown for all field that it needs values	As expected,	Pass
Post Condition: User give valid email if the email is vaild system sent a reset password link in vaild mail				

< **freelancer**

**Reset your password**

Enter your Freelancer.com email address so we can reset your password.

Enter email

▲ Please enter your email address.

**Next**

Fig: Forget password validation page

Project Name: freelancer.com		Test Designed by: Afrida Khanom		
Test Case ID: FR_11		Test Designed date:23/12/2022		
Test Priority (Low, Medium, High) : High		Test Executed by: Afrida Khanom		
Module Name: List option editing		TestExecution date: 23/12/2022		
Test Title: Verify adding items in the list				
Description: Test list adding				
Precondition (If any): User has to be logged in.User must provide a new name				
Test Steps	Test Data	Expected Results	Actual Results	Status (Pass/Fail)
1. Go to the list page 2. Click the new lists option 3. Enter Name and description 4. Click save	Create new list with name value	User should create a new option.	As expected,	Pass
Post Condition: After searching the system shows the required information to the user				

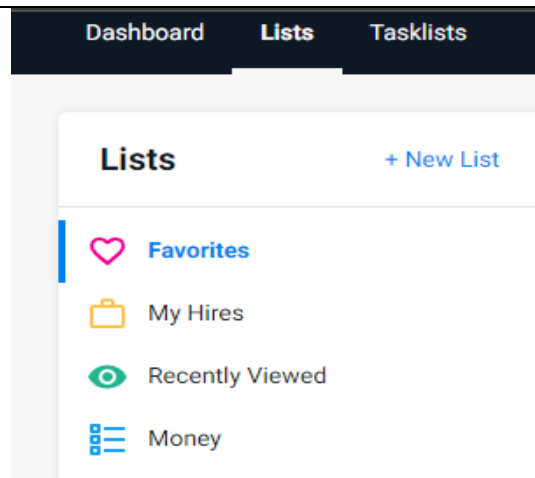


Fig: Test list adding Interface

Test Case ID: FR_12		Test Designed date:23/12/2022		
Test Priority (Low, Medium, High) : High		Test Executed by: Afrida Khanom		
Module Name: Deleting from lists		TestExecution date: 23/12/2022		
Test Title: Verify deleting				
Description: Test deleting option from the list				
Precondition (If any): User has to be logged in. Option should be added.				
Test Steps	Test Data	Expected Results	Actual Results	Status (Pass/Fail)
1. Go to the list page 2. Click on an option 3. Click on the option 4. Click delete 5. Confirm delete	Not applicable	User should able to delete any option.	As expected,	Pass
Post Condition: After deleting the option information it will remove from the list.				

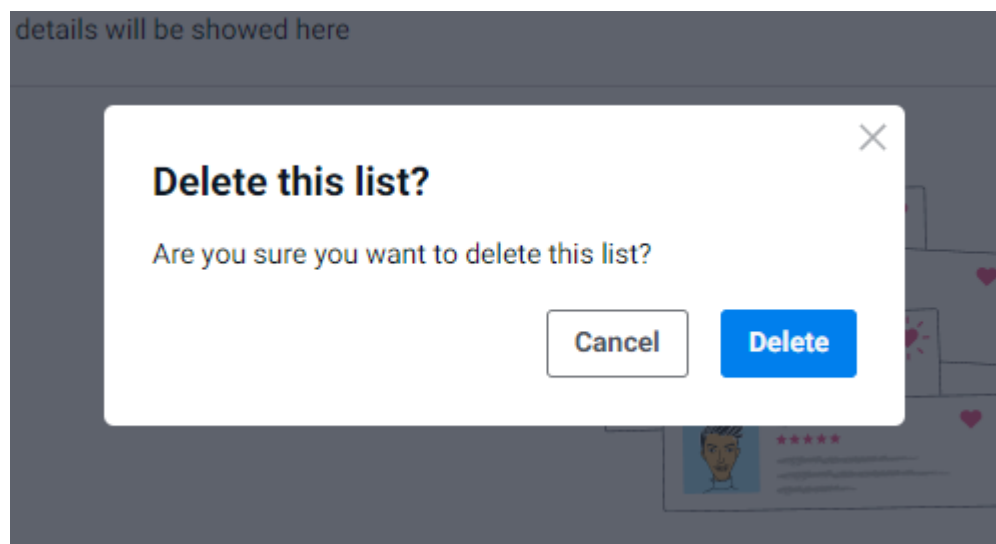


Fig: Deleting from lists interface

Test Case ID: FR_13			Test Designed date:23/12/2022	
Test Priority (Low, Medium, High) : Medium			Test Executed by:  Afrida Khanom	
Module Name: List Validation			TestExecution date: 23/12/2022	
Test Title: verify list validation				
Description: Test website list page for validation				
Precondition (If any): Provide different name.				
Test Steps	Test Data	Expected Results	Actual Results	Status (Pass/Fail)
1. Go to the website list page 2. Select the new list 3.Enter same option name 4.Select Save	Give same value name option.	After clicking the save button error message will be shown for the field that it needs different value.	As expected,	Pass

New List

Name\*

money

You already have a collection with this title

Description

details

Cancel

Save

Fig: List Validation Interface

Test Case ID: FR_14			Test Designed date:23/12/2022	
Test Priority (Low, Medium, High) : High			Test Executed by:  Afrida Khanom	
Module Name: Email validation			TestExecution date: 23/12/2022	
Test Title: verify email validation				
Description: Test validation of the email address				
Precondition (If any): User has to be logged in.				
Test Steps	Test Data	Expected Results	Actual Results	Status (Pass/Fail)
1. Go to Email & Notifications 2. Add same email address 3. Click on update email address	Registered email address	Error message will be shown.It will want a different email address.	As expected,	Pass
Post Condition: For changing email, user has to give new email address.				

## Email & Notifications

### Email

Email

▲ New email is the same as the current email.

Password

Update email address

Fig: email validation page interface

Test Case ID: FR_15		Test Designed date:23/12/2022		
Test Priority (Low, Medium, High) : High		Test Executed by:  Afrida Khanom		
Module Name: Browsing for freelancers		TestExecution date: 23/12/2022		
Test Title: Verify browsing for freelancer				
Description: Test browsing for freelancer				
Precondition (If any): User has to be logged in.				
Test Steps	Test Data	Expected Results	Actual Results	Status (Pass/Fail)
1. Go to the freelancer page 2. Fill up the filters	Provide values in the options.	Result will be shown by the given values.	As expected,	Pass
Post Condition: All information should be shown.				

Test Case ID: FR_16		Test Designed date:23/12/2022		
Test Priority (Low, Medium, High) : High		Test Executed by:  Afrida Khanom		
Module Name: Test the tasklist		TestExecution date: 23/12/2022		
Test Title: Verify tasklist options				
Description: Test adding options in the tasklist				
Precondition (If any): User has to be logged in.Must provide the name.				
Test Steps	Test Data	Expected Results	Actual Results	Status (Pass/Fail)
1.Go to the tasklist 2.Select the tasklist option 3.Click on the plus signfor adding details 4.For creating a new tasklist user must full up the name box.	Have to provide the name	Create new tasks	As expected,	Failed
Post Condition: New task will be added in the list.				

Test Case ID: FR_17			Test Designed date:20/12/2022	
Test Priority (Low, Medium, High) : High			Test Executed by:  Nahida Akther Asha	
Module Name: Storing website title for validation			Test Execution date: 20/12/2022	
Test Title: Website title validation				
Description: Testing website title from website home page.				
Precondition (If any): User must be logged into the account				
Test Steps	Test Data	Expected Results	Actual Results	Status (Pass/Fail)
1. Go to the website.	Freelancer Dashboard Freelancer Software IT	Website title should be matched with the website page.	As expected,	Pass
Post Condition: Website name is valid.				


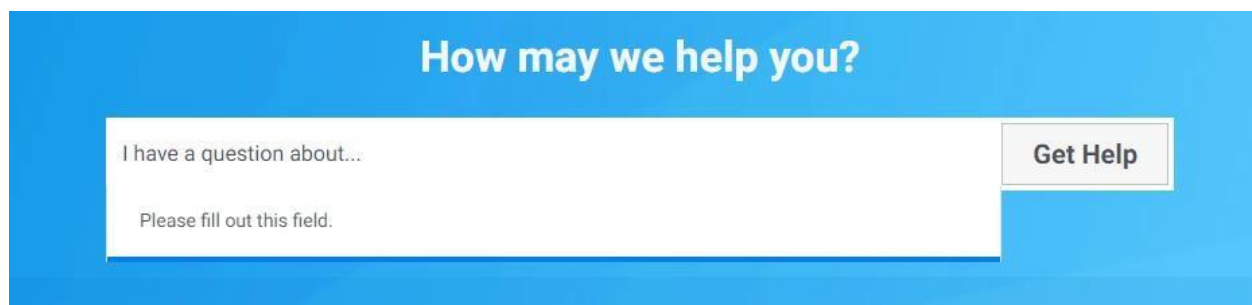


Fig: Website title validation



Project Name: Freelancer			Test Designed by:Nahida Akther Asha	
Test Case ID: FR_18			Test Designed date:21/12/2022	
Test Priority (Low, Medium, High) : Low			Test Executed by:  Nahida Akther Asha	
Module Name: Get help search button validation			Test Execution date: 22/12/2022	
Test Title: Validating help search button for users				
Description: Users will use help search button for their need				
Precondition (If any): User must be logged into the account.				
Test Steps	Test Data	Expected Results	Actual Results	Status (Pass/Fail)
1. Go to the website. 2. open search button		After clicking the submit button error massage will be shown for all field that it needs values	As expected,	Pass
Post Condition: Get help search button is user friendly.				



The image shows a user interface for a help search function. It features a prominent blue header with the text "How may we help you?". Below the header is a white search box with a light blue border. Inside the search box, there is a placeholder text "I have a question about..." and a smaller text "Please fill out this field." below it. To the right of the search box is a blue button with the text "Get Help" in white.

Fig: Validating help search button

Project Name: Freelancer		Test Designed by:Nahida Akther Asha		
Test Case ID: FR_19		Test Designed date:22/12/2022		
Test Priority (Low, Medium, High) : High		Test Executed by:  Nahida Akther Asha		
Module Name: Hiring freelancers		Test Execution date: 23/12/2022		
Test Title: Hiring freelancers from website for project				
Description: For project users hire freelancers				
Precondition (If any): No need to login website for hiring freelancer.				
Test Steps	Test Data	Expected Results	Actual Results	Status (Pass/Fail)
1. Go to the website. 2. Go to hire freelancer. 3. Enter a project name 4.Enter details about project	Choose a name for your project : university management using java  Tell us more about your project: this project will be used used for faculty and students. admin will be faculty and user will be students.	After clicking the submit button project will be post on the website.	After giving details about project, there is a option attach a file. Whether we attach a file or not got the error.	Fail
Post Condition: Could not post a project for hiring freelancers.				

when you are 100% satisfied with their work

### Choose a name for your project

### Tell us more about your project

this project will be used used for faculty and students. admin will be faculty and user will be students..

3895 characters left

@ Attach files

Drag & drop any images or documents that might be helpful in explaining your brief here (Max file size: 25 MB).

Next

Press CTRL + ENTER

Fig: Hiring freelancers interface

Project Name: Freelancer		Test Designed by:Nahida Akther Asha		
Test Case ID: FR_20		Test Designed date:22/12/2022		
Test Priority (Low, Medium, High) : Medium		Test Executed by: Nahida Akther Asha		
Module Name: Project type session		Test Execution date: 23/12/2022		
Test Title: Project rate - Fixed / Hourly				
Description: users will select project fixed / Hourly				
Precondition (If any): User must be logged into the account.				
Test Steps	Test Data	Expected Results	Actual Results	Status (Pass/Fail)
1. Go to the website. 2. Select Fixed price and Lowest from sort by 3. Or select Hourly price and Oldest from sort by		If target is Fixed price then it will select Fixed price and Lowest from sort by. If it something else then it will select Hourly price and Oldest from sort by.	As expected,	Pass
Post Condition: Project is being selected on the base of Fixed price and Lowest from sort by.				

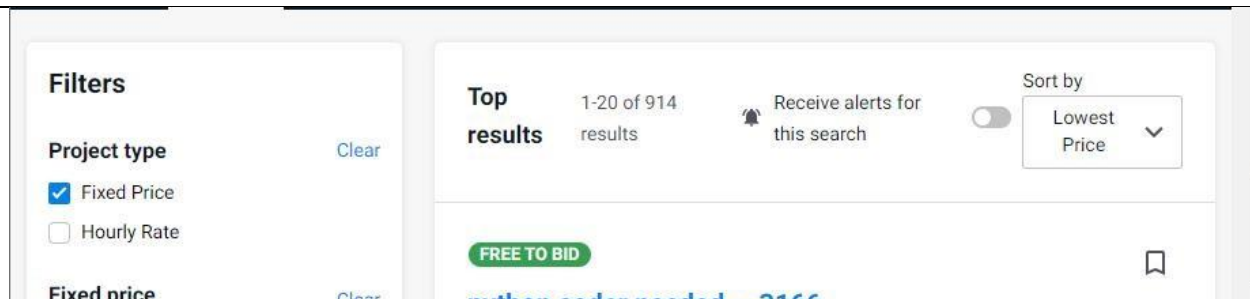


Fig: Project type session interface

Project Name: Freelancer		Test Designed by:Nahida Akther Asha		
Test Case ID: FR_21		Test Designed date:22/12/2022		
Test Priority (Low, Medium, High) : High		Test Executed by:  Nahida Akther Asha		
Module Name: Dashboard		Test Execution date: 23/12/2022		
Test Title: Dashboard validity check				
Description: Testing dashboard website working perfectly				
Precondition (If any): User must be logged into the account.				
Test Steps	Test Data	Expected Results	Actual Results	Status (Pass/Fail)
1. Go to the website. 2. Click submit button	Give null value to all input fields.	After clicking the submit button error massage will be shown for all field that it needs values	As expected,	Pass
Post Condition: The input data should not be store in the database.				

**freelancer**

**Tell us what you need done**

Contact skilled freelancers within minutes. View profiles, ratings, portfolios and chat with them. Pay the freelancer only when you are 100% satisfied with their work.

**Choose a name for your project**

e.g., Build me a website

▲ Please enter a name

**Tell us more about your project**

Describe your project here...

▲ Please enter a description 4000 characters left

@ Attach files Drag & drop any images or documents that might be helpful in explaining your brief here (Max file size: 25 MB).

**Next** Press CTRL + ENTER

Fig: : Dashboard validity interface

Project Name: Freelancer		Test Designed by:Nahida Akther Asha		
Test Case ID: FR_22		Test Designed date:24/12/2022		
Test Priority (Low, Medium, High) : Low		Test Executed by:  Nahida Akther Asha		
Module Name: New ticket session		Test Execution date: 24/12/2022		
Test Title: Adding new ticket				
Description: Users adding new ticket to the website				
Precondition (If any): User must be logged into the account.				
Test Steps	Test Data	Expected Results	Actual Results	Status (Pass/Fail)
1. Go to the website. 2. Enter User id 3. Enter User email 4. Enter Subject 5. Enter Message	User id: Nahida Akther Asha Useremail: <a href="mailto:nahidaasha1@gmail.com">nahidaasha1@gmail.com</a> Subject:computer science  Message : DFGRTYHTUJfhyjn	After clicking the submit button, it will submit the new ticket.	As expected,	Pass
Post Condition: The input data should not be store in the database.				


 <p><b>Your ticket is on the way</b></p> <p>Thank you for contacting us. You will be notified when one of our agents responds.</p> <p>Want to keep track of your ticket? Here's <a href="#">a link to your new ticket</a>.</p>	<h3>Contact Us</h3> <p>Please complete this form and one of our agents will reply to you by email as soon as possible.</p> <p>Name * <input type="text" value="Nahida Akther Asha"/></p> <p>Email * <input type="text" value="nahidaasha1@gmail.com"/></p> <p>Department * <input type="text" value="General"/></p> <p>Subject * <input type="text" value="computer science"/></p> <p>Message * <div> <div> <b>B</b> <i>I</i> <u>U</u> </div> <div>             how to get freelancers to hire for projects.           </div> </div></p> <p> <input type="text"/> <input type="button" value="Choose a file"/> </p>
---	---

Fig: New ticket session interface

Project Name: Freelancer			Test Designed by:Nahida Akther Asha	
Test Case ID: FR_23			Test Designed date:22/12/2022	
Test Priority (Low, Medium, High) : Low			Test Executed by:  Nahida Akther Asha	
Module Name: Ticket Validation			Test Execution date: 23/12/2022	
Test Title: Ticket validity check				
Description: Testing ticket validation is working perfectly				
Precondition (If any): User must be logged into the account.				
Test Steps	Test Data	Expected Results	Actual Results	Status (Pass/Fail)
1. Go to the website. 2. Click submit button	Give null value to all input fields.	After clicking the submit button error massage will be shown for all field that it needs values	As expected,	Pass
Post Condition: The input data should not be store in the database.				

#### Freelancer Support

[Portal](#)
[Contact Us](#)

#### Contact Us

Please complete this form and one of our agents will reply to you by email as soon as possible.

Name \*  Email \*

This value is required This value is required

Department \*

General

Subject \*

computer science

Message \*

This value is required

Test Case ID: FR_24		Test Designed date:25/12/2022		
Test Priority (Low, Medium, High) : Low		Test Executed by:  Munira Zebin		
Module Name: LinkedIn Login		TestExecution date: 25/12/2022		
Test Title: verify login with invalid username and password				
Description: Test website login page with LinkedIn Account				
Precondition (If any): Using invalid username and password				
Test Steps	Test Data	Expected Results	Actual Results	Status (Pass/Fail)
1. Go to the website 2. Enter username 3. Enter password 4. Click submit	Username: zebin  Password: 123vbb	User should login into the application	As expected,	Pass
Post Condition: The Input user and password should t be store in the database.				

Fig: Ticket Validation interface

LinkedIn

**Welcome Back**

Don't miss your next opportunity. Sign in to stay updated on your professional world.

Email or Phone  
munirazebin229@gmail.com

Password  
..... Show

Cancel Sign in

[Forgot password?](#)

New to LinkedIn? [Join now](#)

LinkedIn © 2022 [User Agreement](#) [Privacy Policy](#) [Community Guidelines](#) [Cookie Policy](#) [Copyright Policy](#) [Send Feedback](#) [Language](#)

Fig: LinkedIn Login Interface

Test Case ID: FR_25			Test Designed date:25/12/2022	
Test Priority (Low, Medium, High) : Low			Test Executed by:  Munira Zebin	
Module Name: LinkedIn Verification			TestExecution date: 25/12/2022	
Test Title: verify login with invalid username and password				
Description: Test website login page				
Precondition (If any): Using empty username and password				
Test Steps	Test Data	Expected Results	Actual Results	Status (Pass/Fail)
1. Go to the website 2. Enter Signin 3. Click submit	Give null value to all input fields.	After clicking the submit button error message will be shown for all field that it needs values	As expected,	Pass
Post Condition: The Input user and password should not be store in the database.				

LinkedIn

**Welcome Back**

Don't miss your next opportunity. Sign in to stay updated on your professional world.

Email or Phone

Please enter an email address or phone number

Password [Show](#)

[Cancel](#) [Sign in](#)

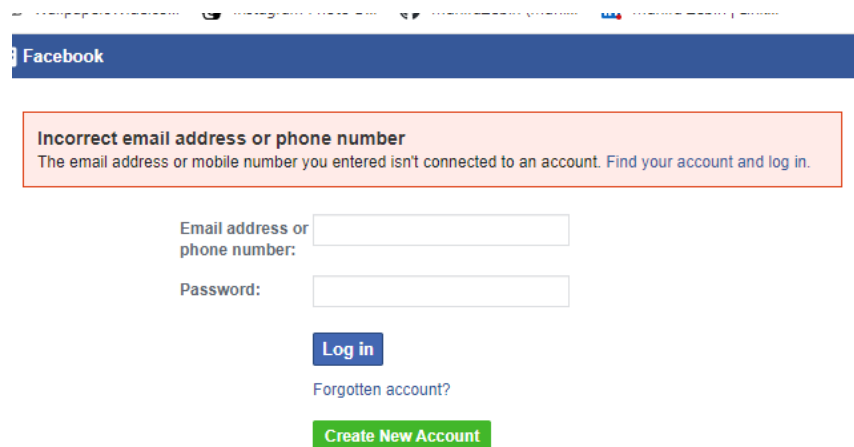
[Forgot password?](#)

New to LinkedIn? [Join now](#)

Fig: LinkedIn validation interface



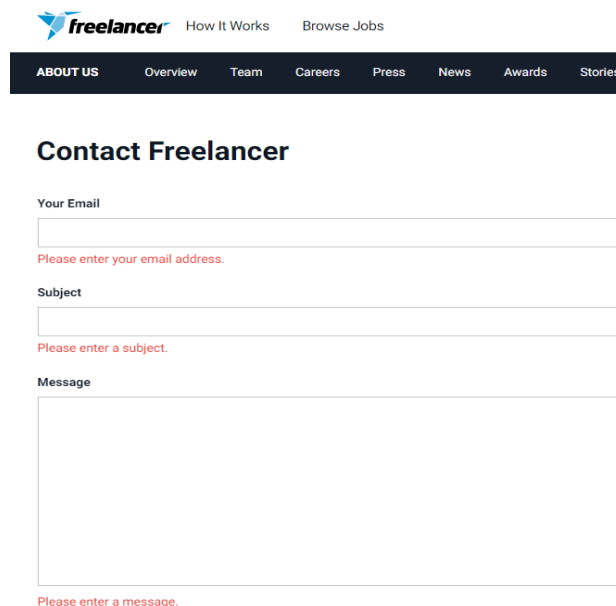
Test Case ID: FR_26		Test Designed date:25/12/2022		
Test Priority (Low, Medium, High) : Low		Test Executed by:  Munira Zebin		
Module Name: Facebook Login		TestExecution date: 25/12/2022		
Test Title: verify login with invalid username and password				
Description: Test website login page				
Precondition (If any): Using invalid username and password				
Test Steps	Test Data	Expected Results	Actual Results	Status (Pass/Fail)
1. Go to the website 2. Enter username 3. Enter password 4. Click submit	Username: zebin  Password: 123vbb	User should login into the application	As expected,	Pass
Post Condition: The Input user and password should be store in the database.				



The screenshot displays the Facebook login page. At the top, there is a blue navigation bar with the Facebook logo. Below this, a red-bordered box contains an error message: "Incorrect email address or phone number" followed by "The email address or mobile number you entered isn't connected to an account. Find your account and log in." Below the error message, there are two input fields: "Email address or phone number:" and "Password:". Below the password field is a blue "Log in" button. Below the "Log in" button are two links: "Forgotten account?" and "Create New Account".

Fig: Facebook Login interface

Test Case ID: FR_27			Test Designed date:25/12/2022	
Test Priority (Low, Medium, High) : Low			Test Executed by:  Munira Zebin	
Module Name: Freelancer Contact Verification			TestExecution date: 25/12/2022	
Test Title: verify Contact form with empty input				
Description: Test with empty value whether it submit or not				
Precondition (If any): Using null value				
Test Steps	Test Data	Expected Results	Actual Results	Status (Pass/Fail)
1. Go to the website 2. Input null 3. Click submit	Give null value to all input fields.	After clicking the submit button error message will be shown for all field that it needs values	As expected,	Pass
Post Condition: The Input user and password should not be store in the database.				



**freelancer** How It Works Browse Jobs

**ABOUT US** Overview Team Careers Press News Awards Stories

## Contact Freelancer

Your Email

Please enter your email address.

Subject

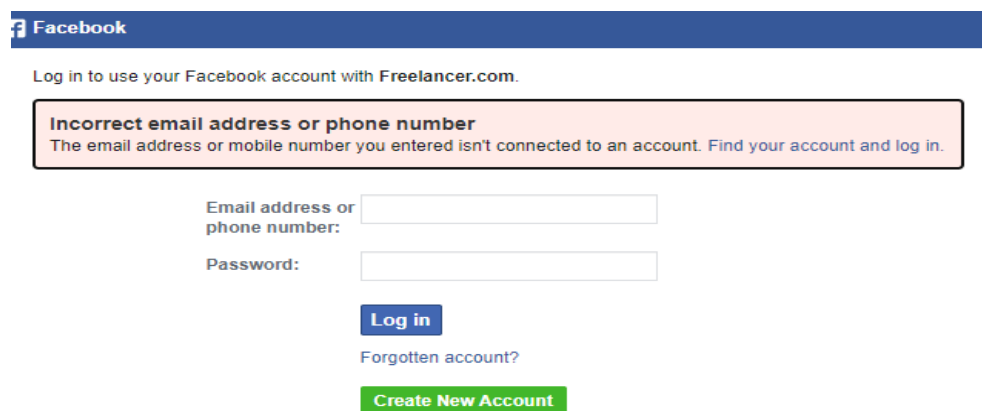
Please enter a subject.

Message

Please enter a message.

Fig: : Freelancer Contact Verification interface

Test Case ID: FR_28		Test Designed date:25/12/2022		
Test Priority (Low, Medium, High) : Low		Test Executed by:  Munira Zebin		
Module Name: Facebook Verification		TestExecution date: 25/12/2022		
Test Title: verify login with invalid username and password				
Description: Test website login page				
Precondition (If any): Using empty username and password				
Test Steps	Test Data	Expected Results	Actual Results	Status (Pass/Fail)
1. Go to the website 2. Enter Login page 3. Click submit	Give null value to all input fields.	After clicking the submit button error message will be shown for all field that it needs values	As expected,	Pass
Post Condition: The Input user and password should not be store in the database.				



The screenshot displays the Facebook login page. At the top, there is a blue header with the Facebook logo and the text "Facebook". Below this, a link says "Log in to use your Facebook account with Freelancer.com.". A red-bordered box contains an error message: "Incorrect email address or phone number" followed by "The email address or mobile number you entered isn't connected to an account. Find your account and log in.". Below the error message, there are two input fields: "Email address or phone number:" and "Password:". Below the input fields, there is a blue "Log in" button, a link for "Forgotten account?", and a green "Create New Account" button.

Fig: Facebook Verification interface

## 8. ITEM PASS/FAIL CRITERIA

After all test cases have been successfully completed, some recommendations will be offered. The test's leader will make these decisions depending on the results of the test. The software testing cannot be completed unless its almost bug-free status is confirmed. There will always be some defects in the software system after it has been released in its entirety. As a result, the test leader and project manager will make judgments on whether to release the software and which test numbers will pass. The project manager and test lead are completely responsible. In this example, if 96% of the test cases pass during the testing session, we will proceed with the software release.

## 9. TEST DELIVERABLES

**Acceptance test plan:** The user acceptability tests all turned out to be successful. The user interface was easy to use but still efficient.

**System/Integration test plan:** Every aspect of system integration was done successfully. As a result, the database was operating correctly and all of its features were responsive.

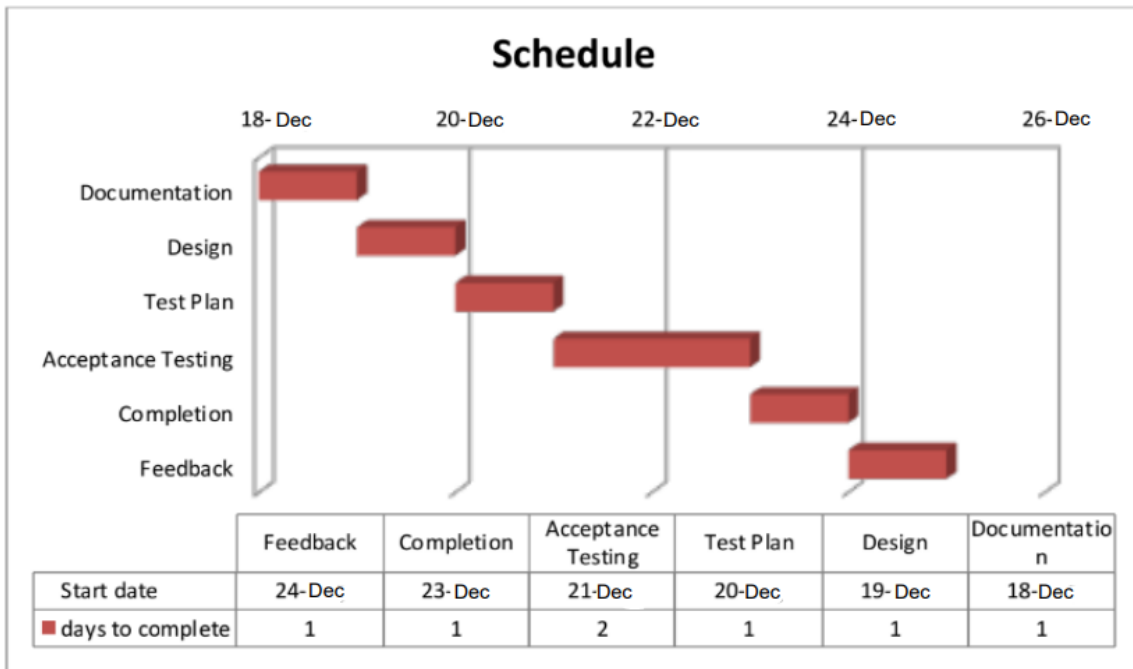
**Screen prototypes:** Total nine prototypes were made and the last system one was the one we used in this project as this was the final latest modification.

**Report mock-ups:** There were no mock-ups created for the report we are currently reviewing because it is the project report.

**Defect/Incident reports and summaries:** It functions well in circumstances where the project requirements are not fully understood. The process is iterative and based on trial and error between the client and developer.

**Test logs and turnover reports:** All of module 4's test logs were displayed. All test logs and a turnover report are displayed in the previous section. All of the tests were completed correctly, and none revealed any major problems.

## 10.TESTING SCHEDULE



## 11. APPROVALS

DEVELOPMENT MANAGER	PASS
TEST MANAGER	PASS
TESTING MANAGER	PASS
END USER	PASS