

ABOUT THIS TEMPLATE

Insert suitable charts representating data in *Quick Analysis* , *Pie* , *Bar* , *Line* , and *Combo* worksheets.

Use the worksheet name as a hint to determine the suitable chart for repective worksheet datasets.

Customise each chart with suitable components, legends and etc., to make the dataset standout visually.

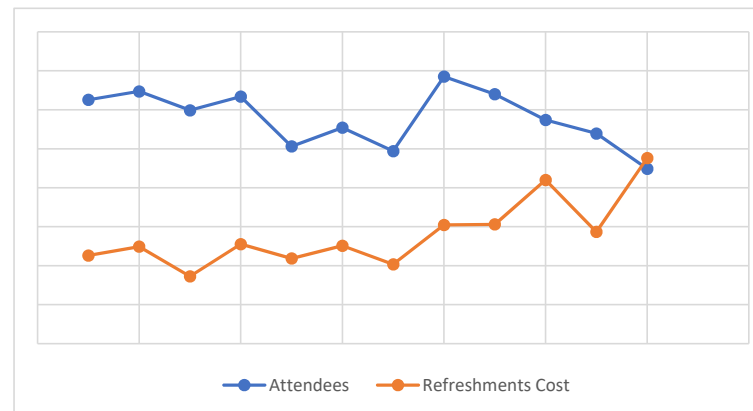
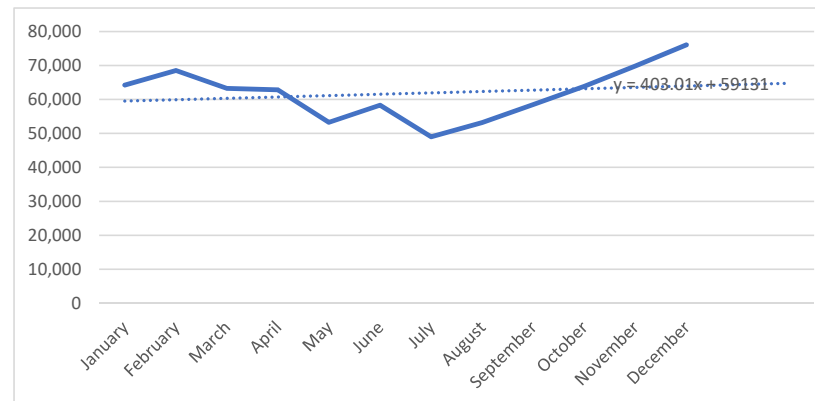
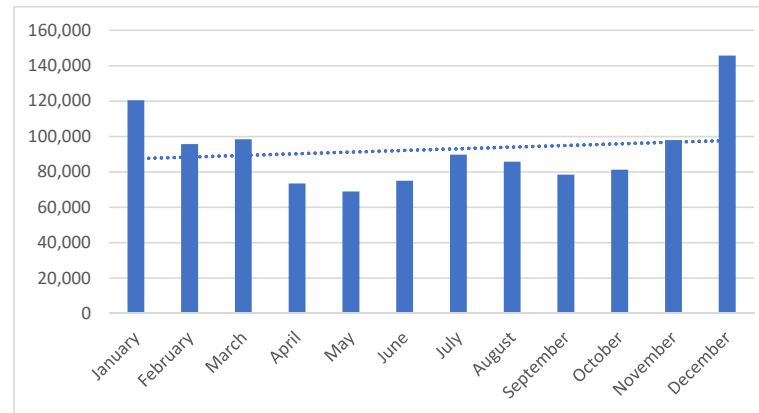
Note:

Additional instructions have been provided in column A in each worksheet as a tooltip.

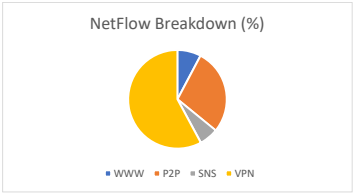
Month	Guests
January	120,520
February	95,754
March	98,465
April	73,451
May	68,975
June	75,002
July	89,754
August	85,749
September	78,436
October	81,247
November	98,024
December	145,748

Month	Revenue
January	64,249
February	68,529
March	63,243
April	62,843
May	53,281
June	58,326
July	49,017
August	53,231
September	58,483
October	63,869
November	69,856
December	76,085

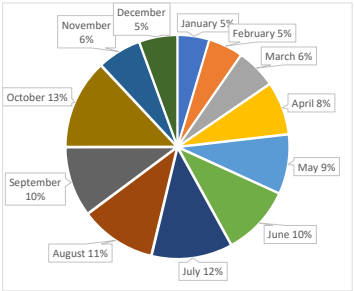
Conference	Attendees	Refreshments Cost
January	12,512	£4,520.00
February	12,945	£4,980.00
March	11,975	£3,450.00
April	12,678	£5,107.00
May	10,124	£4,370.00
June	11,085	£5,025.00
July	9,879	£4,071.00
August	13,702	£6,090.00
September	12,801	£6,120.00
October	11,480	£8,400.00
November	10,784	£5,734.00
December	8,977	£9,523.00



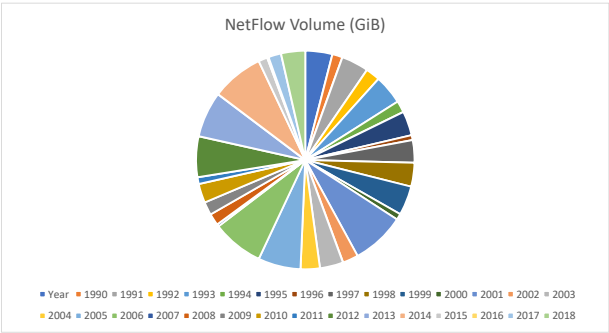
Category	Volume (%)
WWW	7.75%
P2P	28.12%
SNS	6.25%
VPN	57.88%



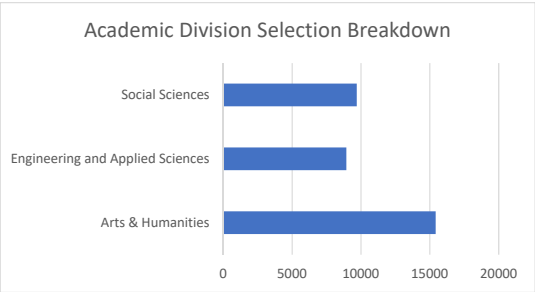
Month	Volume (GiB)
January	30.8
February	33.6
March	39.1
April	51.7
May	57.8
June	68.2
July	78.7
August	74.1
September	68
October	87.5
November	42.8
December	37.3



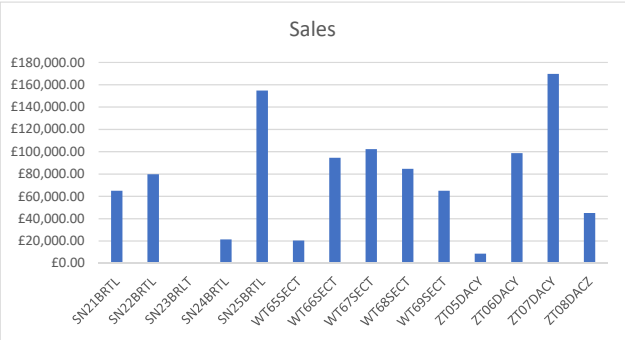
Year	Volume (GiB)
1990	942.91
1991	356.48
1992	951.13
1993	502.9
1994	1021.77
1995	405.07
1996	846.64
1997	168.47
1998	787.31
1999	827.29
2000	1018.44
2001	213.77
2002	1857.53
2003	551.09
2004	814.62
2005	674.28
2006	1478.31
2007	1795.78
2008	79.76
2009	411.76
2010	457.82
2011	663.85
2012	235.58
2013	1420.34
2014	1598.31
2015	1817.86
2016	308.57
2017	50.15
2018	444.87
2019	843.23



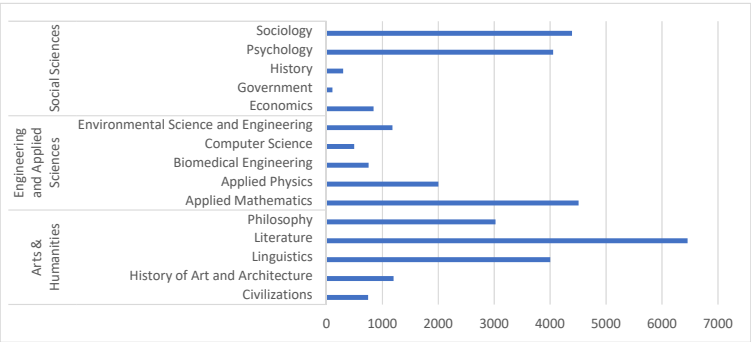
Major	Selectees
Arts & Humanities	15432
Engineering and Applied Sciences	8945
Social Sciences	9701



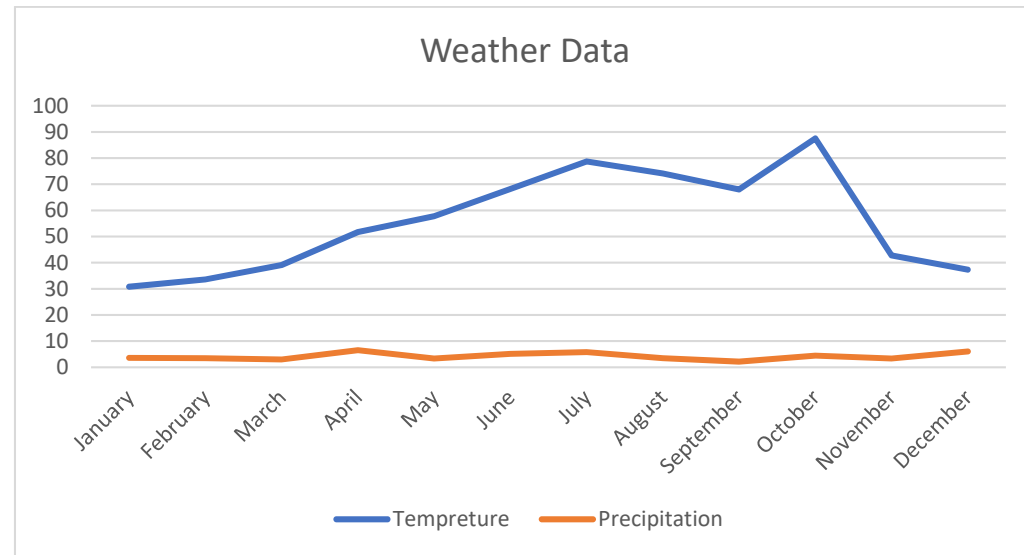
Product	Sales
SN21BRTL	£65,045.00
SN22BRTL	£79,820.00
SN23BRLT	£1,027.00
SN24BRTL	£21,405.00
SN25BRTL	£154,798.00
WT65SECT	£20,456.00
WT66SECT	£94,576.00
WT67SECT	£102,345.00
WT68SECT	£84,654.00
WT69SECT	£65,005.00
ZT05DACY	£8,700.00
ZT06DACY	£98,700.00
ZT07DACY	£169,805.00
ZT08DACZ	£45,090.00



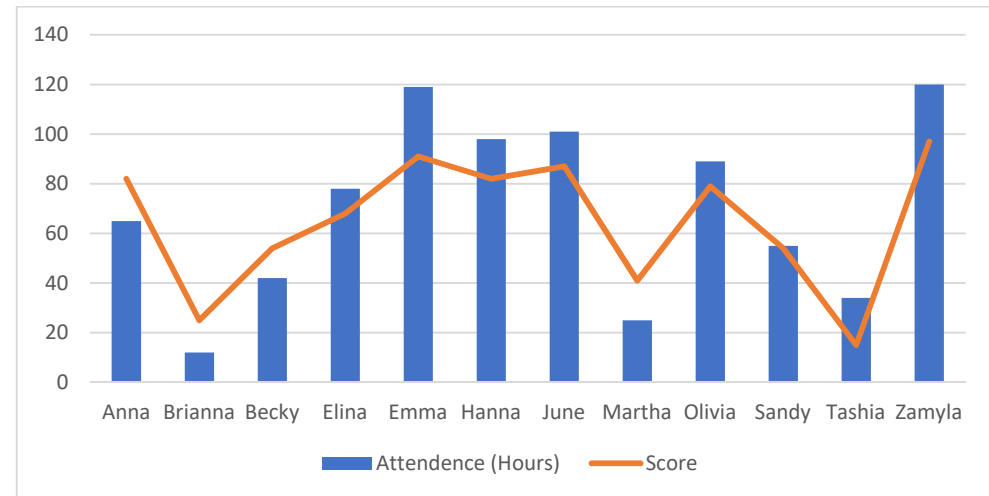
Major	Discipline	Selectees
Arts & Humanities	Civilizations	745
	History of Art and Architecture	1202
	Linguistics	4003
	Literature	6457
	Philosophy	3025
	Applied Mathematics	4509
Engineering and Applied Sciences	Applied Physics	2002
	Biomedical Engineering	756
	Computer Science	498
	Environmental Science and Engineering	1180
	Economics	844
Social Sciences	Government	109
	History	301
	Psychology	4055
	Sociology	4392
	Philosophy	3025



Month	Tempreture	Precipitation
January	30.8	3.63
February	33.6	3.45
March	39.1	2.96
April	51.7	6.53
May	57.8	3.35
June	68.2	5.15
July	78.7	5.81
August	74.1	3.48
September	68	2.17
October	87.5	4.46
November	42.8	3.37
December	37.3	6.07



Pupil	Attendance (Hours)	Score
Anna	65	82
Brianna	12	25
Becky	42	54
Elina	78	68
Emma	119	91
Hanna	98	82
June	101	87
Martha	25	41
Olivia	89	79
Sandy	55	54
Tashia	34	15
Zamyla	120	97



Velocity (mph)	RPM	Fuel Injection (ml/s)
120	35	0.78
65	15	0.54
125	38	0.87
15	20	0.35
132	41	0.82
140	45	0.87
6	10	0.43
1	5	0.38
98	27	0.69
64	17	0.62
135	44	0.87
139	47	0.92

