






























# AtliQ Hardwares

## FILTERS

|          |     |
|----------|-----|
| region   | All |
| market   | All |
| division | All |

| Row Labels               | net sales | 2019  | 2020  | 2021  | 21 vs 20 |
|--------------------------|-----------|-------|-------|-------|----------|
| Acclaimed Stores         | 15.23M    | 1.4M  | 2.9M  | 10.9M | 378%     |
| All-Out                  | 0.97M     |       | 0.2M  | 0.8M  | 496%     |
| AtliQ Exclusive          | 11.85M    | 1.5M  | 2.1M  | 8.3M  | 400%     |
| Amazon                   | 131.77M   | 12.2M | 37.5M | 82.1M | 219%     |
| Argos (Sainsbury's)      | 3.36M     | 0.4M  | 0.7M  | 2.3M  | 306%     |
| Atlas Stores             | 4.03M     | 0.2M  | 0.7M  | 3.2M  | 470%     |
| Atliq e Store            | 83.83M    | 7.2M  | 23.7M | 53.0M | 224%     |
| AtliQ Exclusive          | 76.52M    | 8.1M  | 15.6M | 52.8M | 339%     |
| BestBuy                  | 8.94M     | 0.9M  | 1.8M  | 6.3M  | 356%     |
| Boulanger                | 5.14M     | 0.2M  | 0.8M  | 4.1M  | 493%     |
| Chip 7                   | 7.43M     | 0.6M  | 1.3M  | 5.5M  | 416%     |
| Chiptec                  | 3.44M     |       | 0.4M  | 3.0M  | 722%     |
| Control                  | 10.77M    | 0.9M  | 2.2M  | 7.7M  | 349%     |
| Coolblue                 | 5.89M     | 0.5M  | 1.2M  | 4.2M  | 360%     |
| Costco                   | 13.18M    | 1.1M  | 2.8M  | 9.3M  | 337%     |
| Croma                    | 11.69M    | 1.7M  | 2.5M  | 7.5M  | 305%     |
| Currys (Dixons Carphone) | 2.91M     | 0.3M  | 0.8M  | 1.9M  | 247%     |
| Digimarket               | 6.66M     | 0.8M  | 1.7M  | 4.1M  | 241%     |
| Ebay                     | 24.05M    | 2.6M  | 6.3M  | 15.2M | 242%     |
| Electricalsara Stores    | 2.62M     | 0.1M  | 0.6M  | 1.9M  | 286%     |
| Electricalsbea Stores    | 0.87M     |       | 0.1M  | 0.7M  | 505%     |
| Electricalslance Stores  | 3.20M     | 0.1M  | 0.7M  | 2.3M  | 313%     |
| Electricalslytical       | 16.35M    | 1.8M  | 2.6M  | 11.9M | 457%     |
| Electricalsocity         | 18.22M    | 2.3M  | 3.5M  | 12.4M | 359%     |
| Electricalsquipo Stores  | 4.50M     | 0.2M  | 0.7M  | 3.6M  | 535%     |
| Elite                    | 5.38M     | 0.4M  | 0.8M  | 4.1M  | 496%     |
| Elkjøp                   | 6.94M     | 0.5M  | 1.3M  | 5.2M  | 392%     |
| Epic Stores              | 5.54M     | 0.4M  | 0.9M  | 4.2M  | 446%     |
| Euronics                 | 5.14M     | 0.4M  | 0.9M  | 3.9M  | 445%     |
| Expert                   | 8.98M     | 0.8M  | 1.8M  | 6.4M  | 364%     |
| Expression               | 14.46M    | 1.7M  | 3.0M  | 9.8M  | 328%     |
| Ezone                    | 11.46M    | 1.5M  | 2.0M  | 7.9M  | 392%     |
| Flawless Stores          | 2.34M     | 0.1M  | 0.5M  | 1.8M  | 396%     |
| Flipkart                 | 30.57M    | 2.9M  | 8.3M  | 19.3M | 231%     |
| Fnac-Darty               | 4.24M     | 0.5M  | 0.8M  | 2.9M  | 350%     |
| Forward Stores           | 6.13M     | 0.6M  | 1.5M  | 4.1M  | 272%     |
| Girias                   | 12.28M    | 1.5M  | 2.1M  | 8.7M  | 419%     |
| Info Stores              | 2.39M     | 0.1M  | 0.5M  | 1.8M  | 384%     |
| Insight                  | 4.19M     | 0.4M  | 1.0M  | 2.8M  | 272%     |

# AtliQ Hardwares

|                    |         |       |        |        |                                                                                       |       |
|--------------------|---------|-------|--------|--------|---------------------------------------------------------------------------------------|-------|
| Integration Stores | 1.61M   |       | 0.2M   | 1.4M   |    | 887%  |
| Leader             | 29.46M  | 4.7M  | 6.0M   | 18.8M  |    | 315%  |
| Logic Stores       | 5.91M   | 0.2M  | 0.9M   | 4.8M   |    | 515%  |
| Lotus              | 11.68M  | 1.5M  | 2.1M   | 8.1M   |    | 383%  |
| Neptune            | 20.52M  | 1.0M  | 3.4M   | 16.1M  |    | 471%  |
| Nomad Stores       | 6.17M   | 0.5M  | 1.6M   | 4.0M   |    | 247%  |
| Notebillig         | 1.75M   | 0.2M  | 0.4M   | 1.1M   |    | 287%  |
| Nova               | 0.36M   |       | 0.0M   | 0.4M   |    | 2665% |
| Novus              | 15.45M  | 1.9M  | 3.7M   | 9.9M   |    | 264%  |
| Otto               | 1.86M   | 0.3M  | 0.4M   | 1.2M   |    | 299%  |
| Premium Stores     | 5.44M   | 0.5M  | 1.1M   | 3.9M   |    | 353%  |
| Propel             | 14.88M  | 1.6M  | 2.5M   | 10.8M  |    | 441%  |
| Radio Popular      | 7.24M   | 0.5M  | 1.5M   | 5.3M   |    | 363%  |
| Radio Shack        | 8.00M   | 0.8M  | 1.7M   | 5.4M   |    | 312%  |
| Reliance Digital   | 13.92M  | 1.6M  | 2.6M   | 9.7M   |    | 378%  |
| Relief             | 5.45M   | 0.4M  | 1.0M   | 4.1M   |    | 404%  |
| Sage               | 31.96M  | 4.8M  | 6.4M   | 20.7M  |    | 322%  |
| Saturn             | 1.81M   | 0.2M  | 0.4M   | 1.2M   |    | 310%  |
| Sorefoz            | 6.28M   | 0.6M  | 1.1M   | 4.7M   |    | 434%  |
| Sound              | 6.59M   | 0.6M  | 1.7M   | 4.4M   |    | 260%  |
| Staples            | 12.85M  | 1.2M  | 2.9M   | 8.8M   |   | 307%  |
| Surface Stores     | 2.74M   | 0.1M  | 0.5M   | 2.1M   |  | 399%  |
| Synthetic          | 18.50M  | 1.9M  | 4.4M   | 12.2M  |  | 276%  |
| Taobao             | 4.84M   | 0.2M  | 1.3M   | 3.3M   |  | 249%  |
| UniEuro            | 9.56M   | 0.6M  | 1.6M   | 7.3M   |  | 457%  |
| Vijay Sales        | 12.41M  | 1.7M  | 2.1M   | 8.5M   |  | 398%  |
| Viveks             | 11.57M  | 1.6M  | 2.2M   | 7.8M   |  | 348%  |
| walmart            | 13.61M  | 1.3M  | 2.6M   | 9.7M   |  | 370%  |
| Zone               | 7.17M   | 0.3M  | 1.6M   | 5.3M   |  | 336%  |
| Grand Total        | 883.05M | 87.5M | 196.7M | 598.9M |                                                                                       | 304%  |