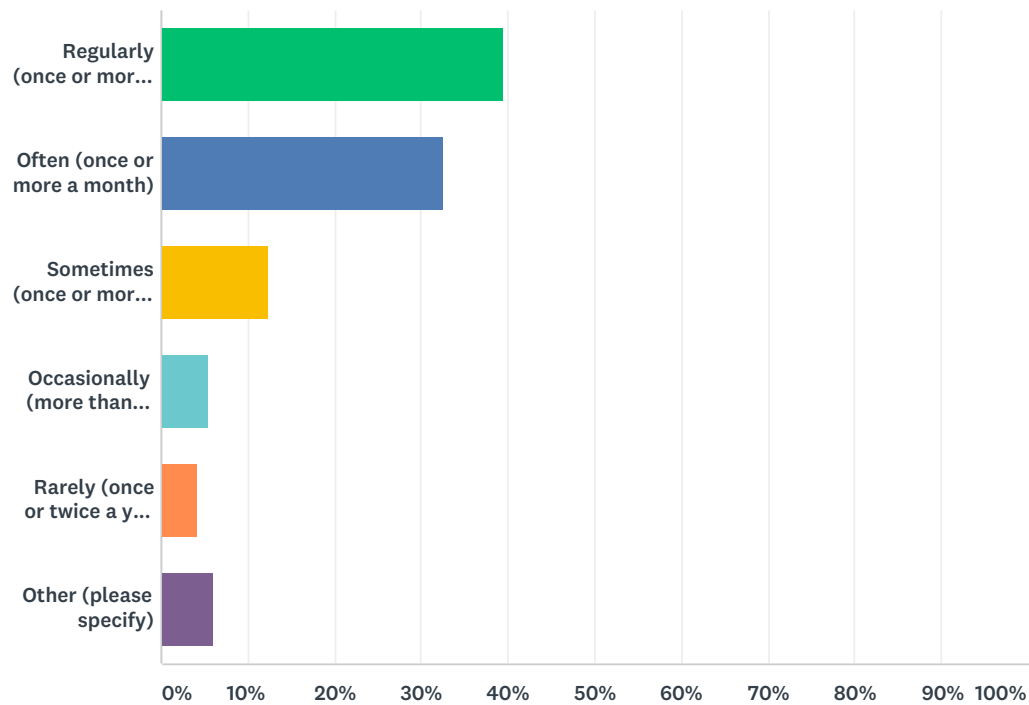


Q1 How frequently do you attend contra dances?

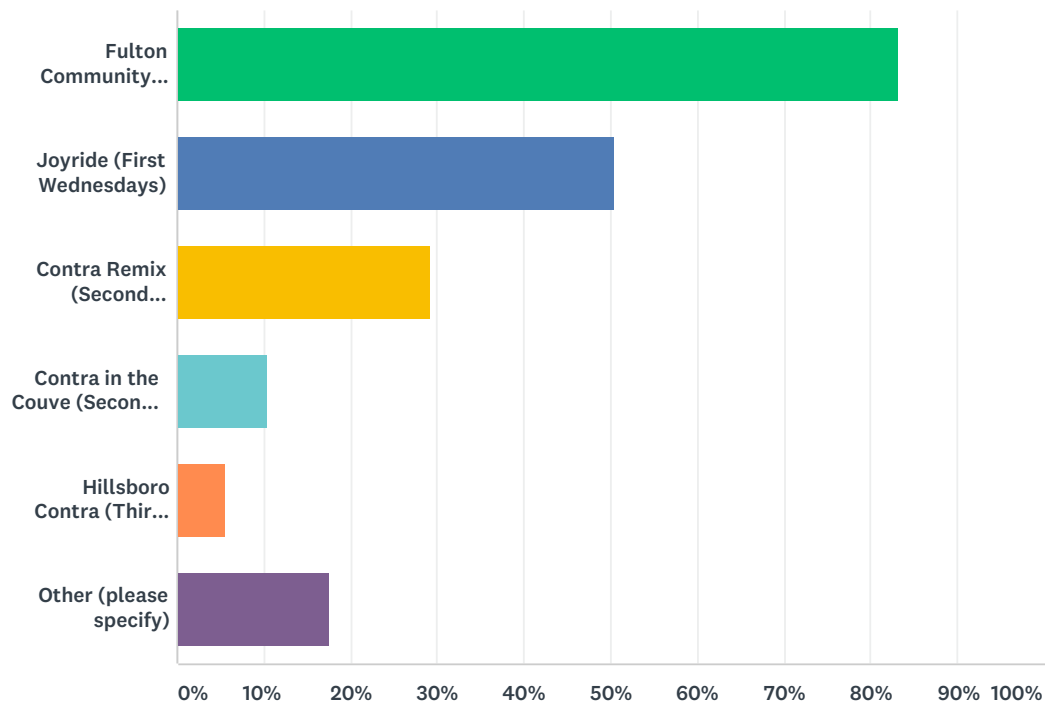
Answered: 147    Skipped: 0



ANSWER CHOICES	RESPONSES	
Regularly (once or more a week)	39.46%	58
Often (once or more a month)	32.65%	48
Sometimes (once or more in the past three months)	12.24%	18
Occasionally (more than twice a year)	5.44%	8
Rarely (once or twice a year or less)	4.08%	6
Other (please specify)	6.12%	9
TOTAL		147

Q2 Which dances do you most frequently attend?

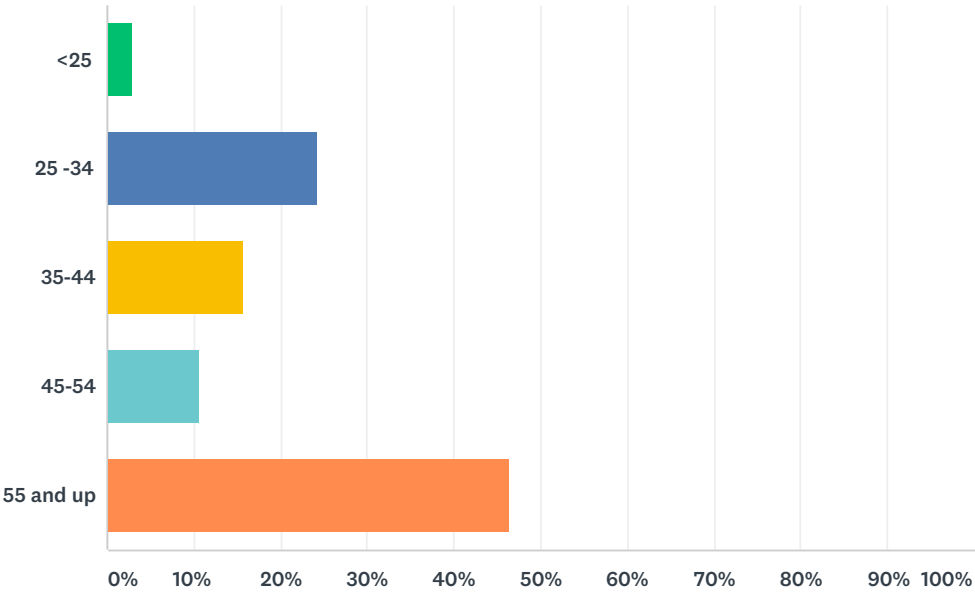
Answered: 143    Skipped: 4



ANSWER CHOICES	RESPONSES	
Fulton Community Center (Saturdays)	83.22%	119
Joyride (First Wednesdays)	50.35%	72
Contra Remix (Second Sundays)	29.37%	42
Contra in the Couve (Second Fridays)	10.49%	15
Hillsboro Contra (Third Fridays)	5.59%	8
Other (please specify)	17.48%	25
Total Respondents: 143		

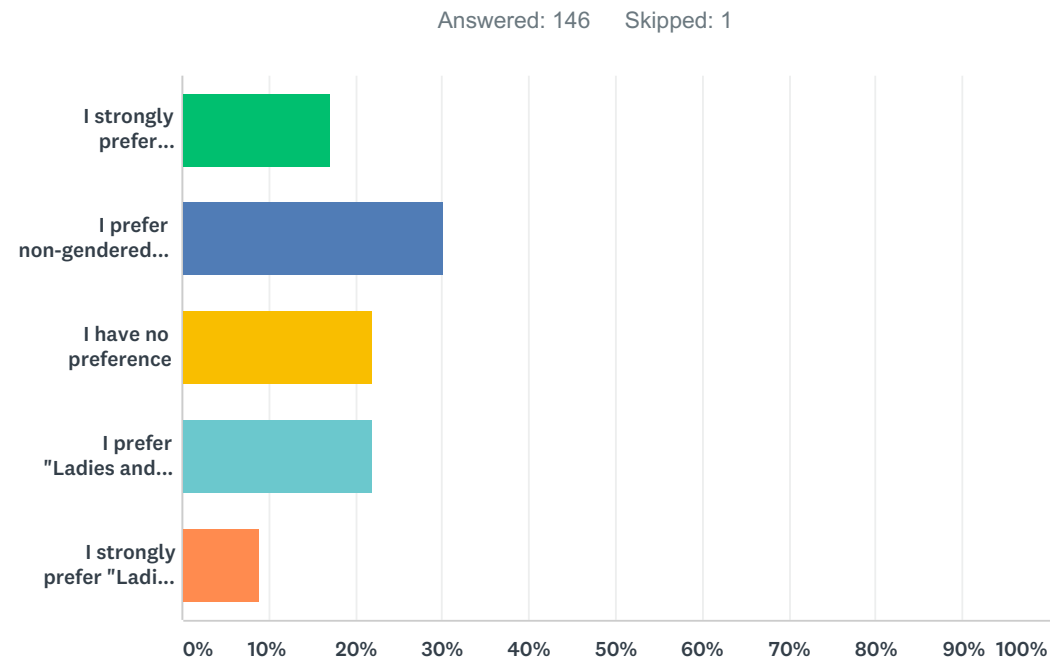
Q3 How old are you? (optional)

Answered: 140 Skipped: 7



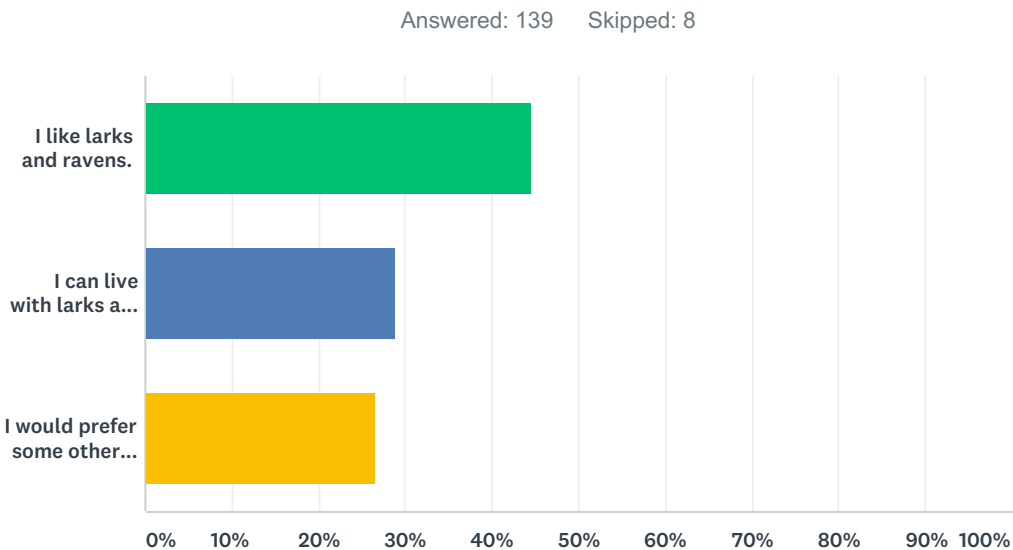
ANSWER CHOICES	RESPONSES	
<25	2.86%	4
25 -34	24.29%	34
35-44	15.71%	22
45-54	10.71%	15
55 and up	46.43%	65
TOTAL		140

Q4 Do you prefer gendered or non-gendered calling?Note: this question is about non-gendered calling in general, not the specific terms larks and ravens



ANSWER CHOICES	RESPONSES	
I strongly prefer non-gendered calling and avoid "Ladies and Gents" dances	17.12%	25
I prefer non-gendered calling but will attend regardless of terminology	30.14%	44
I have no preference	21.92%	32
I prefer "Ladies and Gents" but will attend regardless of terminology	21.92%	32
I strongly prefer "Ladies and Gents" and avoid dances with non-gendered calling	8.90%	13
TOTAL		146

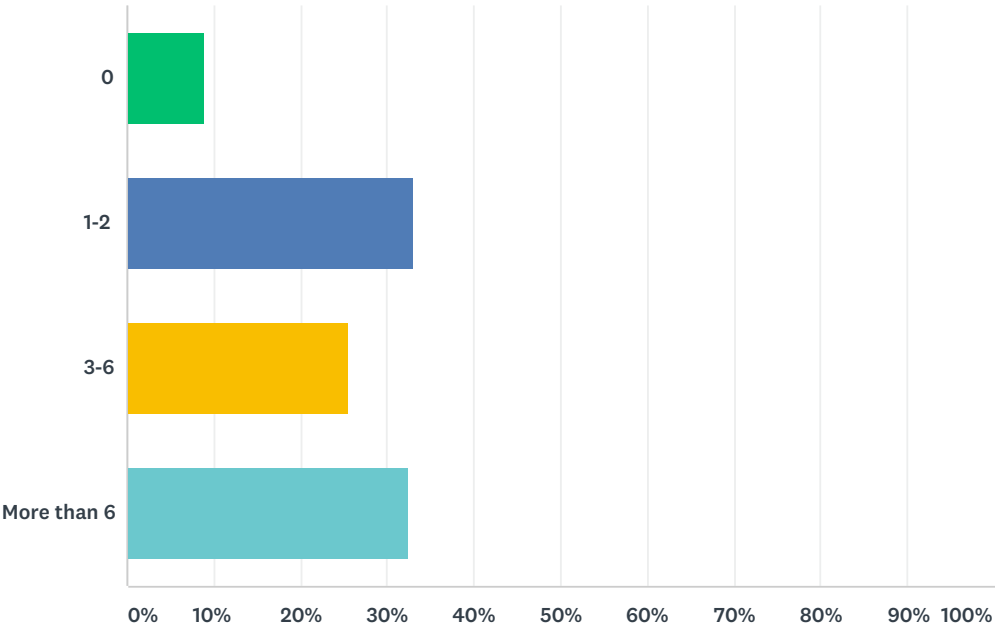
Q5 How do you feel about the specific terms larks and ravens?  
(optional)Note: This question is about what non-gendered role terms you prefer, regardless of your answer to the above.



ANSWER CHOICES		RESPONSES	
I like larks and ravens.		44.60%	62
I can live with larks and ravens.		28.78%	40
I would prefer some other non-gendered terms.		26.62%	37
TOTAL			139

Q6 How many larks and ravens dances have you attended?

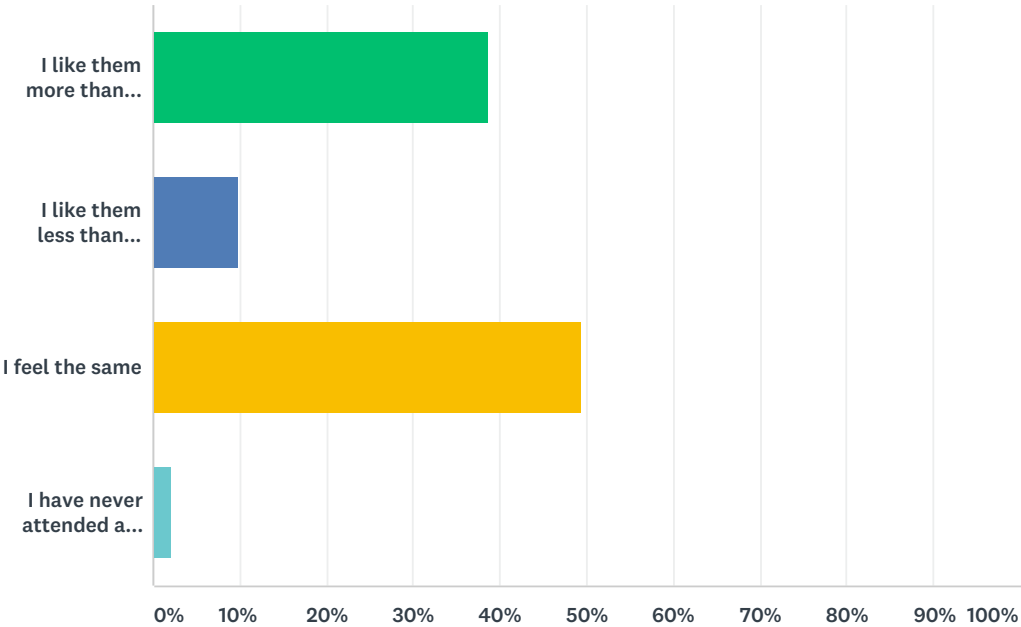
Answered: 145    Skipped: 2



ANSWER CHOICES		RESPONSES	
0		8.97%	13
1-2		33.10%	48
3-6		25.52%	37
More than 6		32.41%	47
TOTAL			145

Q7 Has your opinion about dances with non-gendered calling changed?  
(optional)

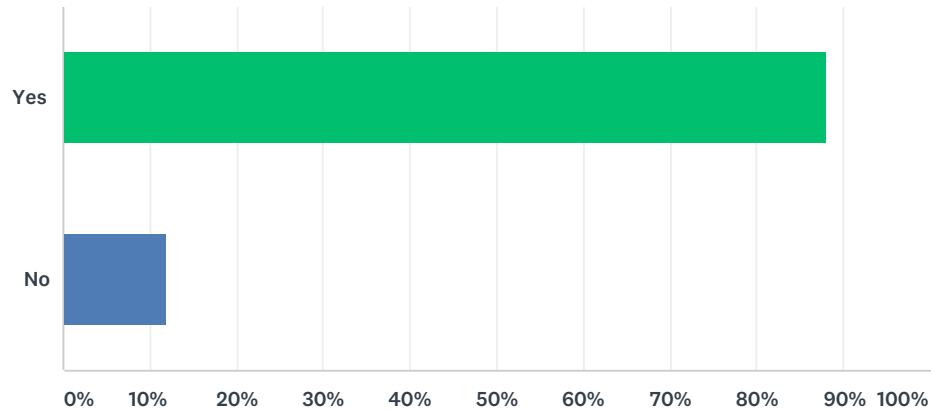
Answered: 142    Skipped: 5



ANSWER CHOICES	RESPONSES	
I like them more than before	38.73%	55
I like them less than before	9.86%	14
I feel the same	49.30%	70
I have never attended a dance with non-gendered calling	2.11%	3
TOTAL		142

Q8 Would you be open to attending a future contra dance called with larks and ravens?

Answered: 142 Skipped: 5



ANSWER CHOICES		RESPONSES	
Yes		88.03%	125
No		11.97%	17
TOTAL			142



## Q9 Any other comments?

Answered: 89   Skipped: 58

All comments are being reviewed.  
To protect privacy, we are not posting them online.