

# PERFORMANCE ANALYSIS OF VOLVE OILFIELD

306.89K

TOTAL ON STREAM HRS

30.33M

TOTAL WATER INJECTED

10.04M

TOTAL OIL PRODUCED

1.48bn

TOTAL GAS PRODUCED

15.32M

TOTAL WATER PRODUCED

Wellbore Name

All

Month

All

Quarter

All

## Total Oil, Gas & Water Produced

Gas Oil Water

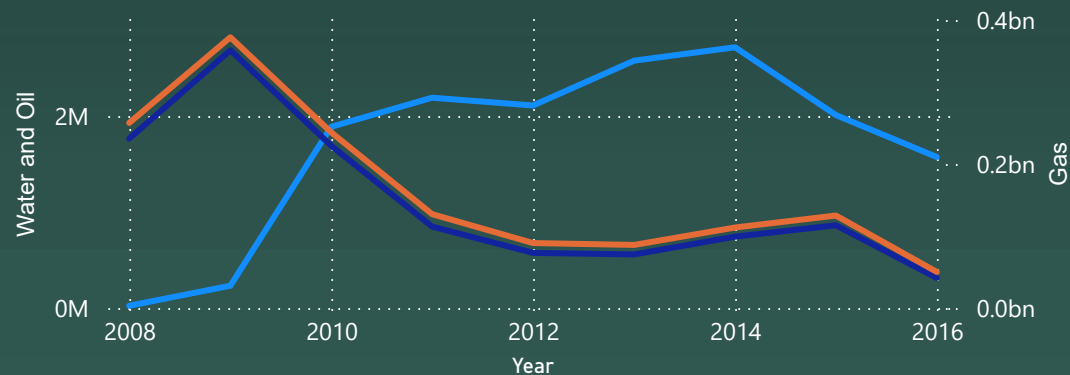
0.01bn (0.67%)



1.48bn (98.31%)

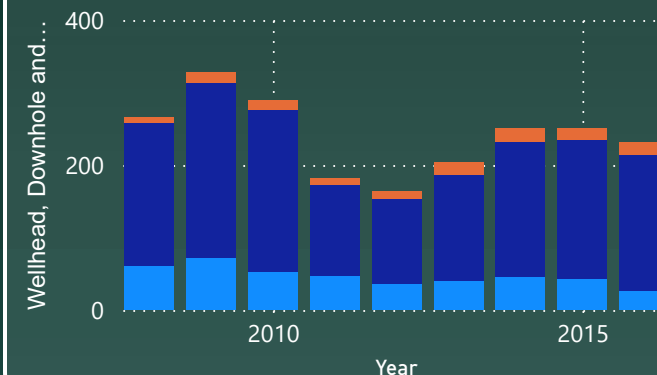
## production of oil, water and gas by year

Water Oil Gas



## Avg. Pressures

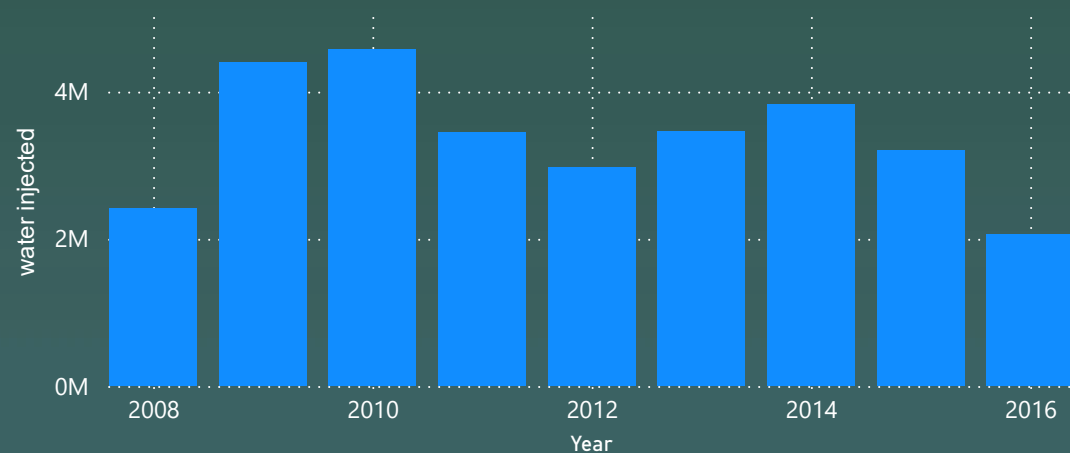
Wellhead Downhole Annulus



## choke size by Year



## water injected by Year



## Avg. Temperatures

Downhole Wellhead

