

Credit Card Transaction Report

F

M

Week\_Start\_Date  
All

Q4

Q3

Q2

Q1

Gold

Silver

Blue

Platinum

Revenue

57M

TTL Trans

46M

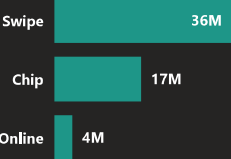
Interest

8M

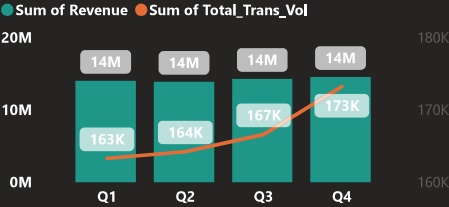
Trans Count

667K

Revenue by Exp Type

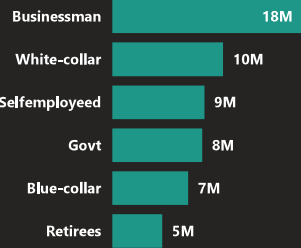


QTR Revenue and Total Transaction Count




Card_Category	Sum of Revenue	Sum of Total_Trans_Amt	Sum of Interest_Earned
Blue	47188612	37840749	6614173
Gold	2533682	2091362	384755
Platinum	1135608	953314	161629
Silver	5659109	4647596	821923
Total	56517011	45533021	7982480

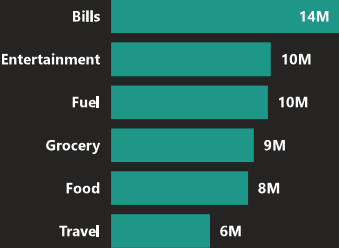
Revenue by Job Title



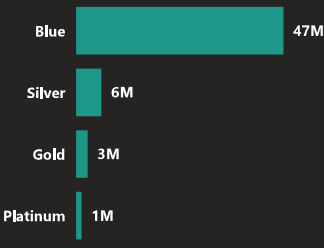
Revenue by Education Level



Revenue by Exp Type



Revenue by Card Type



Credit Card Customer Report

Swipe

Online

Chip

Week\_Start\_Date

All

Revenue

57M

Income

588M

Interest

8M

CSS

3.19

M

F

Q4

Q3

Q2

Q1

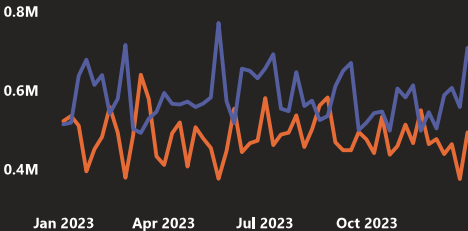
Gold

Silver

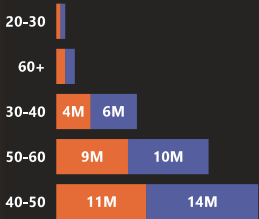
Blue

Platinum

Sum of Revenue by Year, Quarter, Month, Day and Gender

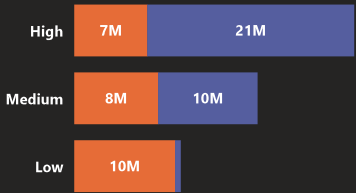


Revenue by Age-Group

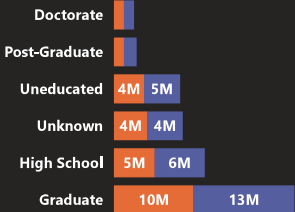


Customer_Job	Sum of Income	Sum of Revenue	Sum of Interest_Earned
Blue-collar	73516911	7040606	967751
Businessman	190350431	17697472	2584604
Govt	90834727	8335534	1182231
Retirees	49619308	4617448	641692
Selfemployeed	77659931	8542826	1141510
White-collar	105618475	10283124	1464691
Total	587599783	56517011	7982480

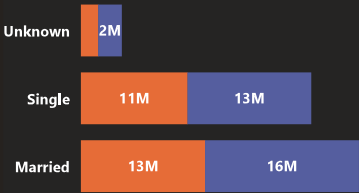
Revenue by Income



Revenue by Edu Level



Marital Status



Top 5 States

